



# **SUMMARY/HIGHLIGHTS**

# \$109.73 million project total included in the FY25-26 Recommended Budget:

-General Services: \$ 16.78 million

-Public Works Department: \$82.11 million

-Community Services - Parks: \$ 10.84 million

### CIP Project Classes:

- Land: Investments in Real Estate
- Land Improvements: Improvements to non-building assets
- Building Improvements: Repairs, rehabilitation and replacement of buildings or its components
- Equipment: Physical movable personal property
- IT Hardware/Software: Information Technology equipment
- Infrastructure: Community service assets
- Maintenance Projects: Projects that maintain, but don't extend the useful life of an asset

# CIP Programs:

- Emergency Repairs
- Security
- Paving
- Accessibility
- Energy Reduction/Efficiency Upgrades
- Countywide Roofing, Flooring, Painting, Electrical
- Deferred Maintenance
- Bridge Replacement
- Active Transportation
- Parks



# PROGRAM OBJECTIVE

- Capital Improvement Program (CIP): A multi-year planning tool to identify and implement short-term and long-term capital needs.
  - Expand asset management database
  - -Partnership between Departments Strategic Planning for Facility Needs
  - -Continue to focus on a programmatic approach to get ahead of costly emergency actions
- 2025-26 Key Program Process Improvements:
  - General Fund Distribution
    - Fixed percentage distributed between partnering departments to develop and implement projects
    - Funding for General Services is allocated to projects based on the steering committee evaluation and ranking, anticipated available funding, and other County priority considerations
  - Evaluation
    - Training and improved instructions for steering committee
    - Improved scoring criteria

- More Efficient Communication
  - Established schedule
  - Defined action items
- New Project Submission Form
  - More comprehensive data
  - Streamlined process



# **Capital Improvement Program Timeline and Process**

# Timeline: 12-month cycle

#### November Steering Committee August/ September January/ Feedback & September /October **February** April Partnering Department Budget Project Document Fund Solicitation Update Hearings Preparation Allocation October December March June CEO Project Budget Board Evaluation Presentation Approval Review



# **Capital Improvement Program Process**

#### Project Solicitation

- Solicitation for facility improvement projects is sent to County Departments
- Departments are provided a submission form: Project Description, 5-Year Cost Breakdown, Priority Level, Project Type
- Solicitation for projects from partnering departments, Public Works and Community Services District

#### Project Evaluation

- Facility improvement submissions to are evaluated and scored by a steering committee consisting of representatives from various departments
- Project submissions are evaluated based on 10 defined criteria
- Evaluation forms are built into Excel for easy compilation

#### Steering Committee Feedback

- Evaluation data is compiled into a project summary sheet
- General Services meets with steering committee to discuss scoring and ranking and gather feedback to improve process
- General Services provides update to partnering departments

**CEO** Review

- A list of the scored and ranked projects are presented to the Assistant CEO who oversees Municipal Service Departments
- Assistant CEO recommends projects based on ranking order; on anticipated available funding; and additional County priority considerations (if applicable)



#### **GENERAL SERVICES**

# **Capital Improvement Program Process**

#### Document Preparation

- CIP Team comprised of General Services, Public Works and Community Services Departments prepare annual book and presentation
- Documents are circulated for review and concurrence by GS Director and Assistant CEO who oversees Municipal Service Departments

#### Board Presentation

- CIP Team presents list of planned, fiscal year projects or programs requesting General Funds to the Board
- Board files and receives the 5-Year Capital Improvement Program

#### Budget Hearings

- Annual budget hearings are held in April
- Departments present proposed annual budgets

#### Budget Approval

Annual approval of Fiscal Year Budget

Fund Allocation Allocation of funds to approved Capital projects and programs







# GENERAL SERVICES-CAPITAL AND FACILITIES MAINTENANCE

#### 2024-25 ACCOMPLISHMENTS

# Exterior Improvements

- SB Courthouse Roof Replacement Phase2: Complete, Phase 3A: Bidding
- SB District Attorney Weatherization: Phase
   1 Construction Began

# Security Improvements/Upgrades

- SB Public Health Patient Check-In:
   Complete
- Santa Barbara Main Jail Digital Security
   Upgrades: Complete

# Utility Improvements


- SB Vets Hall HVAC Upgrades: In Design
- Bridge House Phase I: Complete
- Calle Real Water Loop Phase 2: Broke ground, December 2024



PHD Patient Check-In



Calle Real Water Loop Ph. 2



Courthouse Roof Ph. 2



# GENERAL SERVICES-CAPITAL AND FACILITIES MAINTENANCE

#### 2024-25 ACCOMPLISHMENTS

# Cooperative Projects

- Hedges House Commercial Kitchen:
   Complete
- Dignity Moves Homeless Shelters at Betteravia and Hollister: Complete
- Jalama Beach Restrooms: Complete

# Deferred Maintenance Projects

- SM Animal Shelter HVAC
- SM Betteravia Building Balcony Repairs
- SM Foster Road P&D Exterior Paint
- Casa De Mural ADA Restroom Remodel
- SB BWell Parking Lot Lighting



Jalama Beach



Hedges House



**Facilities** 







# GENERAL SERVICES-CAPITAL AND FACILITIES MAINTENANCE

#### 2024-25 ACCOMPLISHMENTS

# Department Tenant Improvements

- Casa Nueva Child Social Services:
   Complete
- CEO SB Admin Clerk of the Board-Complete
- SM PHD Clinical Lab Improvements:
   Complete

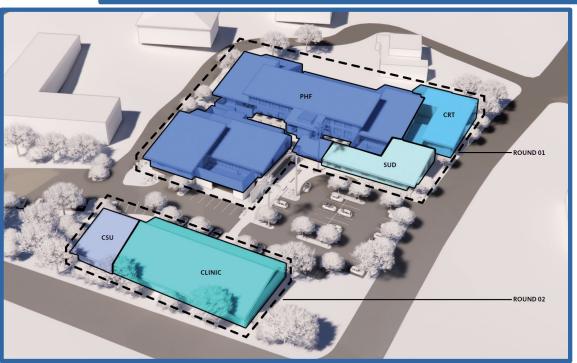
#### New Facilities

- Regional Fire Communication
   Center: Substantially Complete
   January 2025
- Santa Barbara Probation HQ:
   Broke ground Sept. 2024
- SB BWell Headquarters:
   Initiated design phase



Regional Fire Communication Center





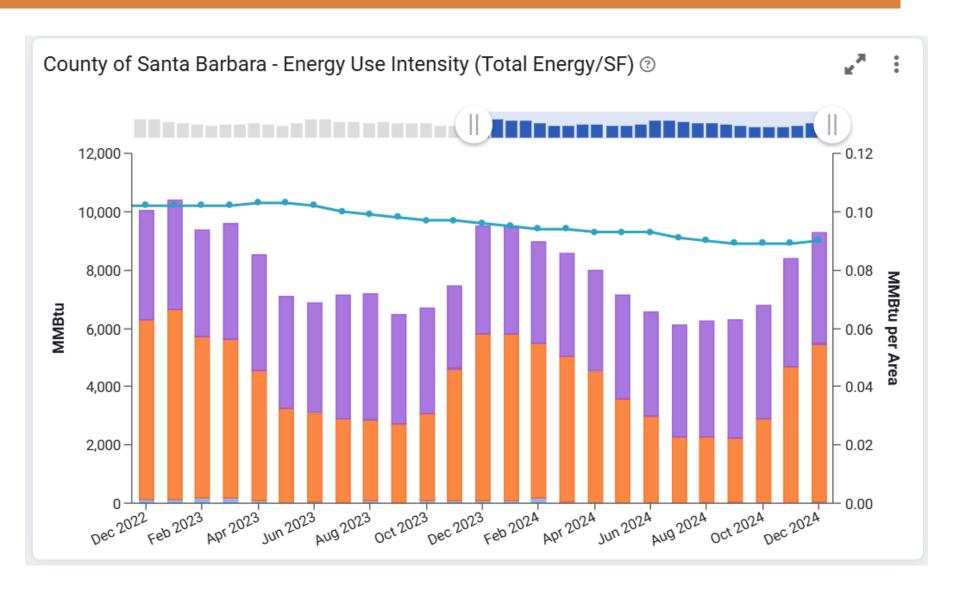
SB Bwell HQ (Rendering)



# **GENERAL SERVICES-ENERGY**

#### 2024-25 ACCOMPLISHMENTS

- \$4.7M awarded to expand Electric Vehicle Charging Infrastructure for Government Fleet and Public use
- Completed Decarbonization Roadmap and began developing implementation plan to meet Zero Net Energy Target
- Completed design for eight new Building Energy Management Systems across the County.
- Completed RFQ process for Solar and Battery Microgrid projects at eight facilities across County
- Completed Foster Road LED Lighting Upgrade



#### **Figure Key:**

Orange Bars = Natural Gas Consumption (MMBTU)

Purple Bars = Electricity Consumption (MMBTU)


Blue Line = Energy Use Intensity (MMBTU/SF)

Energy Use Intensity (EUI) had declined by 11% since December 2022. This is a result of energy efficiency improvements, renewable energy development, and facility maintenance operations.



# **PUBLIC WORKS-TRANSPORTATION**

- 2023 and 2024 Storm projects:
   75% of repairs on 120+ damage sites: Completed
- East Mountain Drive Bridge Replacement: In Construction
- Wallace Avenue Streetscape
   Improvements: In Construction
- Santa Claus Lane Streetscape: In Construction
- Marcum Street Improvements: Construction May 2025




East Mountain Drive Bridge Replacement




# **PUBLIC WORKS-TRANSPORTATION**

- Modoc Multiuse Path, Phase 2 Funding and Right of Way secured, Construction 2025
- Over \$12M in RdMAP projects: Completed
- Rehabilitation 19 lane miles
- Preventive Maintenance 31 lane miles
- Countywide Hardscape Improvements



Hardscape repairs near UVP/Bradley intersection



Cold In-place Recycling operations on Clark Ave



# PUBLIC WORKS-WATER RESOURCES & FLOOD CONTROL DISTRICT

- Santa Monica Debris Basin operational improvements: Completed
- Cold Springs Debris Basin Modification:
   Completed
- San Ysidro Debris Basin Modification:
   Completed
- Buena Vista Debris Basin: Completed Design and ROW acquisition



Santa Monica Debris Basin



# PUBLIC WORKS-RESOURCE RECOVERY & WASTE MANAGEMENT

#### 2024-25 ACCOMPLISHMENTS

- Tajiguas Landfill 2024 Access Road Extension and Site Improvements: Completed
- Tajiguas Landfill Phase IVA Groundwater
   Protection System Project: Started Construction
- ReSource Center Compost Management Unit (CMU) Wastewater Advanced Treatment System Construction: Completed
- Tajiguas ReSource Center Backup Generator: Completed



Tajiguas Landfill 2024 Access Road Extension Project

# PUBLIC WORKS-LAGUNA CO SANITATION DISTRICT & CSAs

#### 2024-25 ACCOMPLISHMENTS

- Laguna Sanitation Plant Upgrade: Completed
- Laguna Sanitation Rancho Maria Golf Course Recycled Water Project (initial phase): CEQA Completed
- Laguna Sanitation Phase 1 Indirect Potable Reuse Study: Completed
- Laguna Sanitation Orcutt/Solomon Trunk
   Sewer Lining: Completed
- Mission Canyon Sewer District (CSA12),
   Tunnel Road sewer extension: Completed




one COUNTY

one FUTURE

Laguna County Sanitation District Phase 1
Plant Upgrade

# **COMMUNITY SERVICES-PARKS**

- Lookout Park Playground Replacement (D1)
- Manning Tennis Court Replacement (D1)
- Santa Claus Lane Railroad Crossing and Streetscape Final Design Approval (CPUC/UPRR)(D1)
- 2023-2024 Storm Repairs: Goleta Beach Parking Lots (4 of 7), Goleta Pier (Ph 2) (D2)
- Goleta Beach Lawn Area & Coastal Access Improvements (D2)



Goleta Beach Coastal Access Walkway



# **COMMUNITY SERVICES-PARKS**

- Cachuma Lake RV Area Renovations (D3)
- Cachuma Lake Pool Loop Waterline
   Upgrade and Pavement Replacement (D3)
- Jalama Restroom Replacements (3 of 5) (D3)
- Orcutt Community Park
   Playground Replacement (D4)



Jalama Beach Restrooms







# GENERAL SERVICES-18% AND GENERAL FUND PROGRAMS

#### PROGRAMS INCLUDED IN FY 2025-26 RECOMMENDED BUDGET

| CAPITAL MAINTENANCE ANNUAL PROGRAM                    | AMOUNT      |
|---|-------------|
| Emergency Maintenance Repairs and Projects            | \$1,750,100 |
| Deferred Maintenance Projects                         | \$1,358,400 |
| Structures & Ground Maintenance                       | \$1,242,800 |
| Countywide Roof Repairs                               | \$400,000   |
| Countywide Parking Lot Repair                         | \$400,000   |
| Main Jail and Northern Branch Jail Annual Maintenance | \$250,000   |
| Santa Barbara Courthouse Annual Maintenance           | \$100,000   |
| Countywide Painting - Exterior/Interior               | \$300,000   |
| Countywide Flooring                                   | \$200,000   |
| Countywide Electrical System Upgrades                 | \$150,000   |
| CIP Contingency & Emergency Repairs                   | \$250,000   |
| Countywide Accessibility Improvements                 | \$500,000   |
| Energy Reduction / Efficiency Upgrade Projects        | \$500,000   |
| Countywide Roof Replacements                          | \$400,000   |
| Countywide Security Improvements                      | \$400,000   |
| Allocation for Deferred Maintenance Staff (3.0 FTE)   | \$432,000   |
| TOTAL   | \$8,633,300 |



# **GENERAL SERVICES-18% AND GENERAL FUND PROJECTS**

#### PROJECTS INCLUDED IN FY 2025-26 RECOMMENDED BUDGET

| PROPOSED CAPITAL PROJECTS   | AMOUNT      | DISTRICT |
|---|-------------|----------|
| District Attorney's Office Building Weatherization Phase II (Santa Barbara Office)    | \$400,000   | 1        |
| Lompoc Animal Shelter Improvement Project*  | \$2,396,000 | 3        |
| Sheriff Annex Temporary Relocation  | \$1,000,000 | 2        |
| District Attorney's Office Security System Improvements (Santa Maria Juvenile Office) | \$200,000   | 4        |
| Calle Real Water Loop Phase III   | \$1,500,000 | 2        |
| Santa Barbara Courthouse Roof Replacement Phase 3 B                                   | \$1,000,000 | 1        |
| Santa Maria Court Campus Bldgs. C & D BEMS Replacement                                | \$235,000   | 5        |
| Fire Station 51 HVAC System Replacement   | \$250,000   | 4        |
| SB Road Yard Restroom ADA Remodel   | \$229,000   | 2        |
| Santa Maria BWell Building HVAC Controls Upgrade + BEMS Infrastructure                | \$65,000    | 4        |
| SB Admin Building Controls Replacement and BEMS Infrastructure                        | \$525,000   | 1        |
| SB Schwartz Building Roof Replacement   | \$395,000   | 1        |
| Public Defender's Office Lompoc Office Remodel  | \$235,000   | 3        |
| Relocate Carpinteria Health Care Center -Site Assessment and Programming              | \$150,000   | 1        |
| TOTAL   | \$8,580,000 |          |

This list identifies projects receiving one-year discretionary funding for FY25/26.



<sup>\*</sup>This project is also being funded by other local, State and Federal funds (General Fund: \$646,000; \$1,750,000).

# GENERAL SERVICES-HIGHLIGHTED PROJECTS

The highlighted projects were or are considered priority projects for General Services to provide a facility for food preparation and distribution and for culinary training programs serving shelters and its clients throughout Santa Barbara and Carpinteria; to provide an updated functional, efficient workspace for the Probation Department; and to provide a regional communication center that centralizes dispatch functions for County Fire and updated Joint Information and Call Centers for the County's Emergency Operation Center.







Hedges House of Hope Kitchen Renovation

COMMUNITY SERVICES-NEW COMMERCIAL KITCHEN

Santa Barbara Probation HQ

NEW CONSTRUCTION – 4 STORY BUILDING

# Regional Fire Communication Center

SAFETY AND COMMNICATION UPGRADES



# GENERAL SERVICES MULTI-YEAR PROJECTS INCLUDED IN FY25/26 RECOMMENDED BUDGET\*

| ON-GOING CAPITAL PROJECTS  | DISTRICT |
|--|----------|
| Santa Barbara Probation Headquarters   | 1        |
| Santa Barbara Main Jail Improvements   | 2        |
| Public Service Radio Network   | VAR      |
| Orcutt Library and Community Center  | 4        |
| Santa Babara Behavioral Wellness HQ  | 2        |
| Calle Real Water Loop Phase III  | 2        |
| Santa Barbara Courthouse Roof Replacement Phase 3 B  | 1        |
| Calle Real Master Plan   | 2        |
| *Costs are included in the carryover amount of the FY2025/26-FY2029-30 Capital Improvement Program Table |          |



# PUBLIC WORKS-CAPITAL PROGRAMS TRANSPORTATION

#### CAPITAL PROGRAMS INCLUDED IN FY 2025-26 RECOMMENDED BUDGET

| PROGRAM                                       | AMOUNT        |
|---|---------------|
| Pavement, Hardscape and Bridge Rehabilitation | \$3,925,000   |
| Bridge and Low Water Crossing Replacement     | \$ 14,572,000 |
| Traffic and Safety Improvements               | \$6,924,000   |
| Culverts and Drainage Structures              | \$350,000     |
| Capital Equipment                             | \$ 900,000    |
| Active Transportation Program                 | \$ 6,118,000  |
| Road Improvement Program                      | \$ 18,860,000 |
| Total   | \$51,649,000  |



# PUBLIC WORKS- CAPITAL PROGRAMS TRANSPORTATION

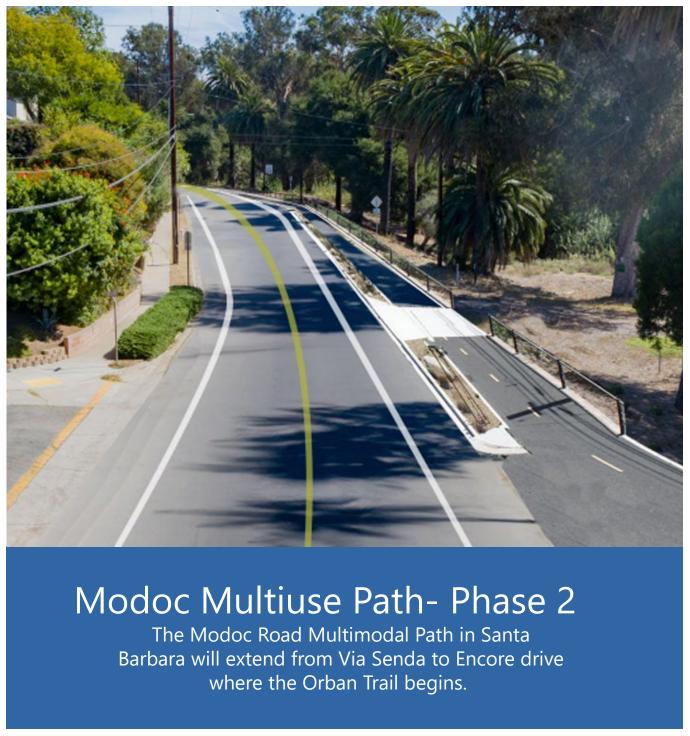
#### HIGHLIGHTED UNFUNDED PROJECT IN FY25-26

| PROJECT                                      | FY 25/26<br>UNFUNDED |
|--|----------------------|
| Lakeview-Orcutt RD Intersection Improvements | \$75,000             |
| S. Jameson Bridge 196                        | \$975,000            |
| Padaro Lane Bridge 206                       | \$512,000            |
| Union Valley Parkway Corridor Study          | \$100,000            |
| Channel Drive Multi-Use Trail Restoration    | \$180,000            |
| Barker Pass Shoulder Improvements            | \$600,000            |
| Rice Ranch Multi-Use Trail                   | \$1,600,000          |
| Eucalyptus Lane Pedestrian Improvements      | \$600,000            |
| Refugio Safety Improvement                   | \$300,000            |
| TOTAL:                                       | \$4,942,000          |



# PUBLIC WORKS-TRANSPORTATION HIGHLIGHTED PROJECTS

Public Works-Transportation plans, designs, and constructs Capital Improvement projects throughout the County which includes pedestrian, trail, and bike path improvements. These projects will improve safety, mobility and circulation for the traveling public.





#### Clark Ave Streetscape Improvements

Improve safety and access on Clark Ave in Old Town Orcutt with updated parking configuration, pedestrian bulbouts and road reprofiling



# PUBLIC WORKS-TRANSPORTATION HIGHLIGHTED PROJECTS

Public Works-Transportation plans, designs, and constructs Capital Improvement projects throughout the County which includes road and traffic improvements for the traveling public.





#### Santa Claus Lane Streetscape

Improve parking and circulation of vehicles, bicycles and pedestrians along the Santa Claus Lane corridor.



# PUBLIC WORKS-CAPITAL PROGRAMS FLOOD CONTROL

#### CAPITAL PROGRAMS INCLUDED IN FY 2025-26 RECOMMENDED BUDGET

| PROJECT   | AMOUNT      |
|---|-------------|
| Lower Mission Creek Flood Control Project       | \$2,000,000 |
| Buena Vista Creek Debris Basin                  | \$800,000   |
| Montecito Creek Channel Improvements, Montecito | \$10,000    |
| Oak Creek Capacity Improvements                 | \$10,000    |
| Romero Creek Capacity Improvements              | \$10,000    |
| San Ysidro Creek Capacity Improvements          | \$10,000    |
| Bradley Channel Improvements                    | \$500,000   |
| San Antonio Creek Debris Basin Improvements     | \$10,000    |
| San Roque Debris Basin Improvements             | \$300,000   |
| Rattlesnake Debris Basin Improvements           | \$10,000    |
| Mission Creek Debris Basin Improvements         | \$10,000    |
| Arroyo Paredon Creek Debris Basin Improvements  | \$10,000    |
| Blosser Basin, Santa Maria                      | \$514,000   |
| Centennial Storm Drain, Los Alamos              | \$10,000    |
| Cebada Channel Improvements, Lompoc Valley      | \$75,000    |
| San Ysidro Creek Realignment                    | \$100,000   |
| Total   | \$4,394,000 |



# PUBLIC WORKS-FLOOD CONTROL HIGHLIGHTED PROJECTS

Public Works-Water Resources Division & Flood Control District designs and constructs Capital Improvements projects throughout the County. Those projects include channel improvements; storm drains and basins modifications. These projects are funded primarily through taxes and benefit assessments in each of the flood zones combined with various grants.



# Bradley Channel Improvements Project

This project will improve 3 existing sections of the Bradley Flood Control Channel within the City of Santa Maria



#### **Lower Mission Creek**

This project will widen the channel in order to improve the capacity. It is a multi-phased project.



#### Buena Vista Creek Debris Basin

This project will construct a new basin to increase flood protection in Montecito.



# PUBLIC WORKS-CAPITAL PROGRAMS RESOURCE RECOVERY

#### CAPITAL PROGRAMS INCLUDED IN FY25-26 RECOMMENDED BUDGET

| PROJECT   | AMOUNT       |
|---|--------------|
| Tajiguas Capacity Increase Project, Phase IVA, Ground Water Protection System | \$11,290,000 |
| Tajiguas Capacity Increase Project, CEQA Mitigation & Monitoring              | \$ 469,000   |
| Tajiguas Landfill, New Landfill Gas Treatment System & Landfill Gas Wells     | \$ 900,000   |
| Tajiguas Landfill Security Upgrade  | \$ 500,000   |
| Tajiguas Landfill Access Road Extension and Improvements Projects             | \$ 250,000   |
| Tajiguas Landfill Green Waste Pad Upgrade                                     | \$ 200,000   |
| SYVRTS Stormwater Drainage System   | \$ 250,000   |
| SCRTS Admin Building Replacement  | \$ 460,000   |
| SCRTS Tipping Pad Upgrade   | \$ 200,000   |
| RRWMD Solid Waste Heavy Equipment Replacement Program                         | \$ 4,396,000 |
| RRWMD Solid Waste Office Copier & Misc. Admin Equipment*                      | \$ 10,000    |
| Total   | \$18,925,000 |

<sup>\*</sup>Equipment Threshold: Individual units valued at or over \$5,000 and a useful life of over one (1) year



# PUBLIC WORKS-RESOURCE RECOVERY HIGHLIGHTED PROJECTS

Public Works Resource Recovery and Waste Management Division (RRWMD) manages Capital Improvement Projects to provide effective, innovative, and environmentally sound solutions for managing the community's waste.



# Tajiguas Capacity Increase

Complete construction of the Phase IVA, Ground Water Protection System



#### **SCRTS Tipping Pad**

Repair and increase the life of the SCRTS concrete tipping pad



#### Tajiguas Landfill Gas Treatment

Replace the hydrogen sulfide scrubber system



# PUBLIC WORKS-CAPITAL PROGRAMS LAGUNA SANITATION DISTRICT

#### CAPITAL PROGRAMS INCLUDED IN FY 2025-26 RECOMMENDED BUDGET

| PROJECT                             | FY 25-26    |
|-------------------------------------|-------------|
| Recycled Water Distribution         | \$3,100,000 |
| Sewer System Improvements           | \$1,557,000 |
| Tertiary Process Skid Replacement   | \$448,000   |
| Stormwater Pond Improvements        | \$1,280,000 |
| Reservoir Expansion                 | \$10,000    |
| Plant Paving and Road Improvements  | \$500,000   |
| Injection Well Building Replacement | \$100,000   |
| Headworks Bar Screen                | \$150,000   |
| Total                               | \$7,145,000 |



# PUBLIC WORKS-LAGUNA SANITATION HIGHLIGHTED PROJECTS

Public Works Laguna County Sanitation District manages Capital Improvement Projects to provide wastewater treatment and recycled water service for Orcutt and the southern Santa Maria area.



#### Recycled Water Distribution

Laguna Sanitation projects to Waller Park, Rancho Maria Golf Course and Santa Maria Country Club

#### **Tertiary Skid**

Complete replacement of the tertiary process skid

#### Sewer System Improvements

Laguna Sanitation project to rehabilitate a sewer trunk line near Orcutt Creek



# PUBLIC WORKS MULTI-YEAR PROJECTS INCLUDED IN FY25/26 RECOMMENDED BUDGET

| ON-GOING CAPITAL PROJECTS                 | DISTRICT |
|---|----------|
| Transportation                            |          |
| Modoc Multiuse Path Phase 2               | 2        |
| Santa Maria Levee Trail                   | 5        |
| Bonita School Road Bridge Replacement     | 5        |
| North Refugio Path Phase 2                | 3        |
| Santa Claus Lane Streetscape              | 1        |
| Clark Ave Streetscape Improvements        | 4        |
| Lakeview-Orcutt RD                        | 4        |
| S. Jameson Bridge 196                     | 1        |
| Padaro Lane Bridge 206                    | 1        |
| Union Valley Parkway (UVP) Corridor Study | 4        |
| Channel Drive Multi-Use Trail Restoration | 1        |
| E Mountain DR Bridge Replacement          | 1        |
|   |          |

| ON-GOING CAPITAL PROJECTS               | DISTRICT |
|---|----------|
| Transportation                          |          |
| Refugio Low Water Crossing (LWC) MP 3.0 | 3        |
| Refugio LWC MP 3.1                      | 3        |
| Refugio LWC MP 3.2                      | 3        |
| Refugio LWC MP 3.3                      | 3        |
| Mission Canyon Curve Reconstruction     | 1        |
| Refugio Road Bypass                     | 3        |
| IV Sidewalk ATP Improvement             | 2        |
| San Marcos RD                           | 2        |
| Cathedral Oaks Improvement              | 2        |
| Refugio Safety Improvement              | 3        |
| Union Valley Parkway East of 1001       | 4        |
| Refugio Road MP 1.8 LWC Replacement     | 3        |



# PUBLIC WORKS MULTI-YEAR PROJECTS INCLUDED IN FY25/26 RECOMMENDED BUDGET

| ON-GOING CAPITAL PROJECTS  | DISTRICT |
|--|----------|
| Flood Control District   |          |
| Lower Mission Creek  | 1 & 2    |
| Bradley Channel Improvements Project   | 4 & 5    |
| Buena Vista Debris Basin   | 1        |
| San Roque Debris Basin   | 1        |
| Cebada Channel   | 3        |
| San Ysidro Creek Realignment   | 1        |
| Laguna Sanitation District   |          |
| Recycled Water Distribution  | 4        |
| Sewer System Improvements  | 4        |
| Reservoir Expansion  | 5        |
| Resource Recovery and Waste Management   |          |
| Tajiguas Landfill Capacity Increase Project, Phase IVA, Ground Water Protection System | 3        |
| Tajiguas Capacity Increase Project, CEQA Mitigation & Monitoring                       | 3        |
| Tajiguas Landfill Security Upgrade   | 3        |
| Tajiguas Landfill, New Landfill Gas Treatment System & Landfill Gas Wells              | 3        |
| SYVRTS Stormwater Drainage System  | 3        |
| SCRTS Admin Building Replacement   | 2        |



# **COMMUNITY SERVICES - PARKS CAPITAL PROJECTS**

# HIGHLIGHTED CAPITAL PROJECTS INCLUDED IN FY25-26 RECOMMENDED BUDGET

| PROJECT  | FY 25-26     |
|--|--------------|
| Goleta Beach Pavement - 2023-2024 Storm Repairs                    | \$1,485,000  |
| Park Infrastructure, Accessway Repairs and Playground Replacements | \$2,090,000  |
| Recreation Master Plan Project Reserve*                            | \$74,000     |
| Rincon Park Restroom ADA & Infrastructure Upgrade                  | \$624,000    |
| EV Charging Stations – Rincon Beach Park                           | \$575,000    |
| Tuckers Grove Park – San Antonio Creek Bridge                      | \$789,000    |
| Cachuma Lake Amphitheater Renovation                               | \$728,000    |
| Cachuma Lake Yurt Loop Waterline                                   | \$700,000    |
| Cachuma Lake Pavement and Infrastructure Upgrades                  | \$960,000    |
| Jalama Beach Affordable Accommodations                             | \$630,000    |
| Trail Design/Development – Paradiso del Mare, Bonney Parcel        | \$375,000    |
| Orcutt Community Park Ballfield Lighting                           | \$954,000    |
| Vandenberg Village Park (Phase 1)                                  | \$855,000    |
| TOTAL:   | \$10,839,000 |



### COMMUNITY SERVICES-PARKS HIGHLIGHTED PROJECTS

Community Service-Parks plans, designs, and constructs Capital Improvement projects throughout the County's large and diverse park system. These projects create and improve parks, campgrounds, trails and open spaces for the health, safety and enjoyment of the recreating public.







#### Santa Claus Lane Beach Access

SAFE COASTAL ACCESS

Provides an access way over the existing railroad tracks between Santa

Claus Lane and the beach

#### Goleta Beach Park Storm Repairs

COASTAL RECREATION AND RESTAURANT ACCESS
Repairs Parking Lots damaged during the 2023 and 2024 storm
events as a result of sediment deposition operations

#### Vandenberg Village Park, Ph 1

NEW RECREATIONAL OPPORTUNITIES
Initiates development of a new 1.5-acre neighborhood park
and installs a walking trail with path lighting, interpretive
signage and picnic areas, and a managed Burton Mesa
chaparral area



# COMMUNITY SERVICES-PARKS DIVISION MULTI-YEAR PROJECTS INCLUDED IN FY25/26 RECOMMENDED BUDGET

| MULTI-YEAR CAPITAL PROJECTS                                     | DISTRICT |
|---|----------|
| 2023-2024 Storm Repair Projects                                 | 1-4      |
| Rincon Restroom Replacement                                     | 1        |
| Santa Claus Lane Streetscape and Beach Access                   | 1        |
| Goleta Beach Pier Repairs and Parking Lot Renovations           | 2        |
| Tuckers Grove Park – San Antonio Creek Bridge Replacement       | 2        |
| Trail Design/Development - Paradiso del Mare & Bonney Trail     | 3 & 4    |
| Cachuma Waterline Upgrades, Paving and Amphitheater Renovations | 3        |
| Orcutt Community Park Lighting                                  | 4        |



# **COMMUNITY SERVICES - PARKS CAPITAL PROJECTS**

#### HIGHLIGHTED UNFUNDED PROJECT IN FY25-26

| PROJECT                       | FY 25/26<br>UNFUNDED |
|-------------------------------|----------------------|
| Santa Claus Lane Beach Access | \$5,800,000          |
| TOTAL:                        | \$5,800,000          |



# RECOMMENDED ONE-TIME FUNDING – FY 2025-26

| Priority      | Project   | Recommended<br>Funding | Supervisorial<br>District |
|---------------|---|------------------------|---------------------------|
| Policy        | Arts Fund (1% of Annual Capital Budget, Cap \$200,000)                                | \$200,000              |                           |
| I Imperative  | Calle Real Water Loop Phase III   | \$1,500,000            | 2                         |
|               | Clark Ave Parking/Hardscape Improvements*   | \$1,235,000            | 4                         |
|               | Sheriff Annex Temporary Relocation  | \$1,000,000            | 2                         |
|               | Lompoc Animal Shelter Improvement Project   | \$646,000              | 3                         |
|               | District Attorney's Office Building Weatherization Phase II (Santa Barbara Office)    | \$400,000              | 1                         |
|               | SB Schwartz Building Roof Replacement   | \$395,000              | 1                         |
|               | Clark Avenue Circulation Improvements*  | \$250,000              | 4                         |
|               | SB Road Yard Restroom ADA Remodel   | \$229,000              | 2                         |
|               | District Attorney's Office Security System Improvements (Santa Maria Juvenile Office) | \$200,000              | 4                         |
|               | Relocate Carpinteria Health Care Center -Site Assessment and Programming              | \$150,000              | 1                         |
| II Essential  | Santa Barbara Courthouse Roof Replacement Phase 3 B                                   | \$1,000,000            | 1                         |
|               | Parks 5 Year Repaving/Restriping Maintenance Program (Goleta Beach 2023 Storm)**      | \$985,000              | 2                         |
|               | Vandenberg Village Park (Phase 1: Chaparral Mitigation & Natural Trail Loop)**        | \$426,000              | 4                         |
|               | Fire Station 51 HVAC System Replacement   | \$250,000              | 4                         |
|               | Public Defender's Office Lompoc Office Remodel  | \$235,000              | 3                         |
| III Important | SB Admin Building Controls Replacement and BEMS Infrastructure                        | \$525,000              | 1                         |
|               | Santa Maria Court Campus Bldgs. C & D BEMS Replacement                                | \$235,000              | 5                         |
|               | Recreation Master Plan Project Reserve**  | \$74,000               | 1-5                       |
|               | Santa Maria BWell Building HVAC Controls Upgrade + BEMS Infrastructure                | \$65,000               | 4                         |
|               | Total   | \$10,000,000           |                           |

<sup>\*</sup>Public Works Projects



<sup>\*\*</sup>Community Services – Parks Division Projects

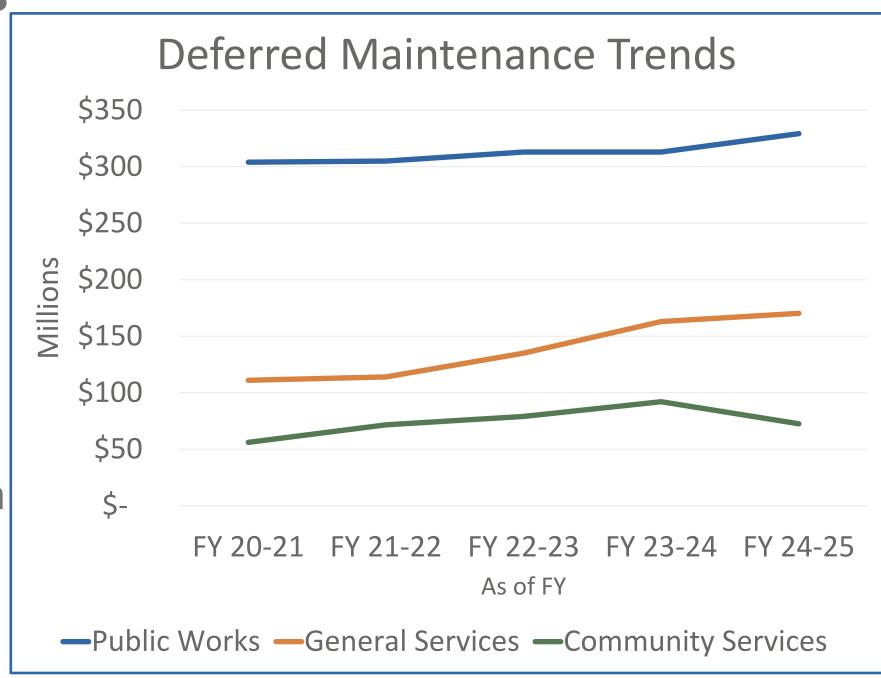




# DEFERRED MAINTENANCE BACKLOG

#### Estimated Deferred Maintenance Needs

- Public Works \$329.30 million
  - Pavement preservation; repair and replacement of hardscape, trees, traffic devices, bridges, and drainage systems
- General Services \$170.29 million
  - County buildings, systems and facility infrastructure repairs; pavement preservation
- Community Services Parks \$72.86 million
  - Park facilities, infrastructure, systems, amenities, landscaping and pavement preservation

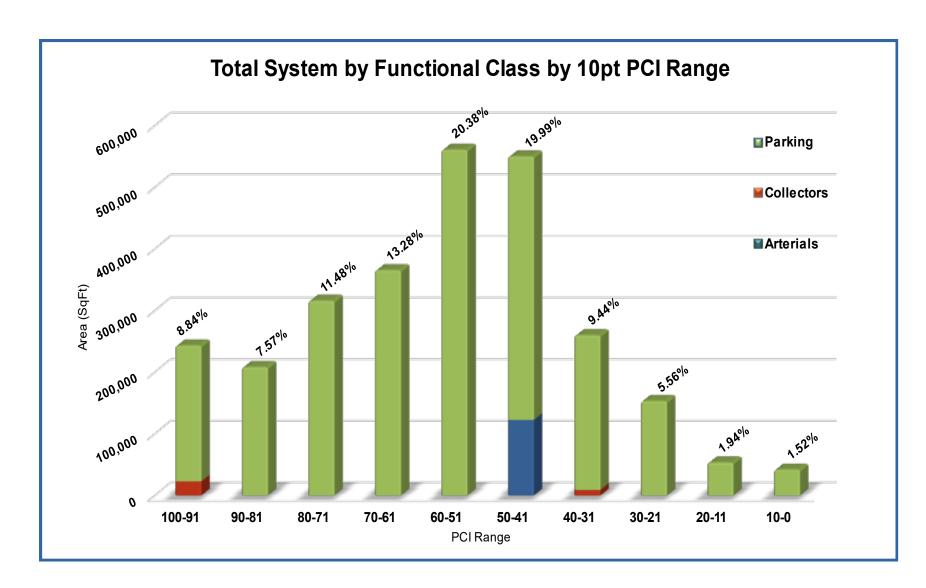


- Existing revenue not adequate to address all deferred maintenance,
   although funding has increased over the last several years
- Legal mandates, emergency repairs and other priority needs can add challenges to fully addressing our deferred maintenance needs



# **GENERAL SERVICES-PAVEMENT CONDITION INDEX (PCI)**

- Pavement Condition Index 57 (of 100)
- Approx. 70% of Pavement in Fair to Good Condition
- \$20.1M in pavement maintenance backlog
- General Services Maintained Area:
   Approximately 2,500,000 Square Feet
  - Parking lots for County facilities
  - Road and Driveway access to County facilities
- FY 25/26 Pavement Program Funds:
  - Complete pavement condition analysis of remaining inventory
  - Use a combination of PCI and Maintenance Connection data to select the 25/26 pavement rehabilitation or preventative projects







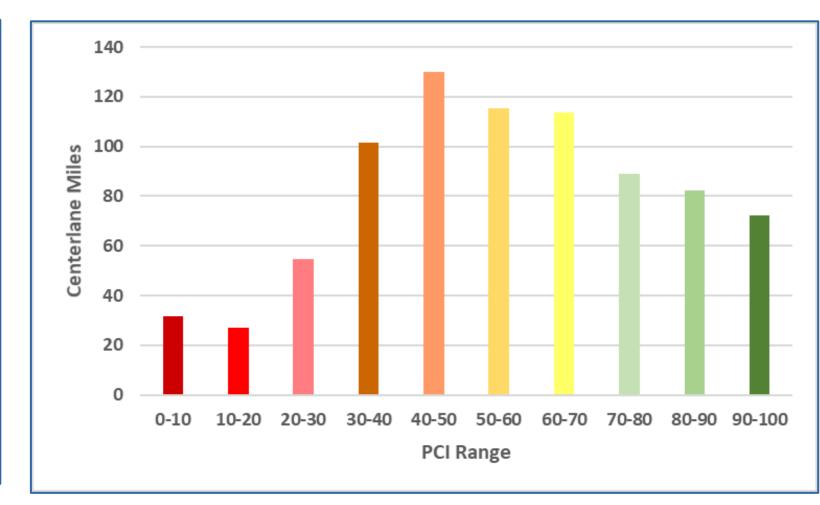
# PUBLIC WORKS-TRANSPORTATION PAVEMENT CONDITION INDEX

# Transportation: Pavement Condition Index (PCI)

- 42% of roads (344 miles) need rehabilitation
  - **PCI rating: 57** (out of 100)
- \$152M in pavement maintenance backlog
  - To maintain the current pavement condition would require an estimated \$15.2 million annually



Betteravia Rd FY23/24 Rehabilitation





# **COMMUNITY SERVICES-PARKS PAVEMENT CONDITION INDEX**

# **CSD-Parks: Pavement Condition Index (PCI):**

- 65% of pavement in Poor to Fair condition
  - -2,600,000 sf of 4,000,00 sf of road and parking lot pavement
  - -PCI rating: 54 (out of 100)
- \$27.5M in pavement maintenance backlog
  - -\$1.35M per year over 10-yr period needed to bring Parks PCI into Good condition (PCI of 71)





# RECOMMENDED ACTIONS

- a) Receive and file the detailed Five-Year Capital Improvement Program, FY 2025-26 through FY 2029-30;
- b) Review and grant preliminary, non-binding conceptual approval of the projects contained in the CIP;
- c) Refer new CIP Projects to the Planning Commission and request analysis of these projects proposed for planning, initiation, or construction in future fiscal years for conformity with the County Comprehensive Plan per Government Code 65401 and 65402;
- d) Determine that the proposed actions do not constitute a "Project" within the meaning of the California Environmental Quality Act (CEQA) pursuant to CEQA Guidelines §15378(b)(5) as they consist of organizational or administrative activities of government that will not result in direct or indirect changes in the environment; and that the proposed actions do not constitute "Approval" within the meaning of CEQA Guidelines §15352 as they do not commit the County to a definite course of action in regard to any project.



# FY 2025-26 CAPITAL IMPROVEMENT PROGRAM

# QUESTIONS

BOARD HEARING MARCH 11, 2025

