# Santa Barbara County 2015 Agricultural Statistics




Cathy Fisher, Santa Barbara County Agricultural Commissioner



## 2015 Total Gross Production

- \$1,479,092,562
- -\$10,888,291
- -.7% reduction
- Ninth year to surpass \$1 Billion
- Ranks 13 in California

Commodities	2015	2014
Strawberries	\$438 M	\$464 M
Broccoli	\$164M	\$137M
Wine grapes	\$106M	\$155M

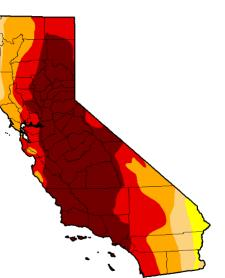


## Five Year Comparison

	2011	2012	2013	2014	2015
Vegetable Crops	\$437,149,140	\$437,426,912	\$471,590,681	\$493,635,729	\$539,846,497
Fruit & Nut	\$442,705,593	\$515,353,303	\$545,939,874	\$595,346,546	\$582,102,370
Wine Grapes	\$76,958,637	\$91,107,064	\$163,362,417	\$155,255,791	\$106,198,172
Field & Seed	\$21,525,912	\$21,275,910	\$20,764,227	\$21,133,935	\$20,388,067
Cut Flower	\$108,336,974	\$105,433,124	\$106,619,530	\$105,093,374	\$105,286,883
Nursery	\$70,951,710	\$77,770,472	\$84,832,238	\$86,092,464	\$85,816,058
Livestock	\$28,662,090	\$34,143,839	\$34,904,230	\$24,827,984	\$31,031,386
Dairy/Apiary	\$8,089,000	\$8,460,550	\$8,638,221	\$8,595,030	\$8,423,129
TOTAL	\$1,194,379,05 <b>6</b>	\$1,290,971,174	\$1,436,651,418	\$1,489,980,853	\$1,479,092,562

#### Significant Events in 2015

- Fifth consecutive year of below normal precipitation.
  - Abnormal climate conditions
- Labor shortage
  - 25%
- Production costs
  - Regulations
  - Land values



December 29, 2015



#### 2015 Comparisons

- Significant Reductions
  - Wine grapes: -\$49 million
  - Strawberries: -\$26 million
  - Avocados: -\$13 million

- Significant Increases
  - Broccoli: +\$26 million
  - Raspberries: +\$15 million
  - Leaf Lettuce: +\$9 million
  - Livestock: +\$6 million





### Exported Commodities-2015



#### Top 10 Commodities

1	Broccoli		
2	Strawberry		
3	Cauliflower		
4	Cut Flower		
5	Seeds		
6	Cucumber		
7	Tomato		
8	Nursery Bare Root		
9	Celery		
10	Napa Cabbage		

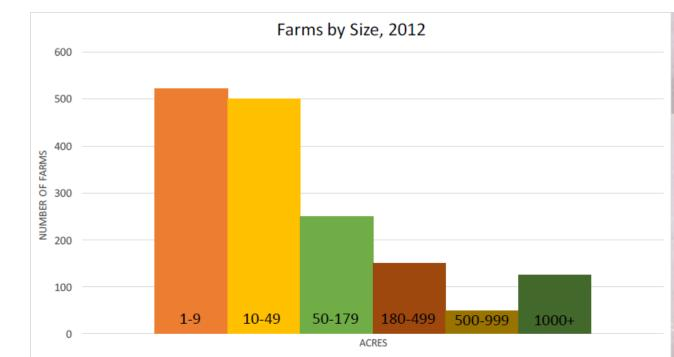
## Top 10 Registered Organic Crops-**163** Farms in 2015



2014		2015	
#1 Strawberry	319 acres	Strawberry	1,647
#2 Broccoli	227 acres	Carrots	1,025
#3 Tomato	199 acres	Spinach	962
#4 Carrot	178 acres	Lf Lettuce	593
#5 Avocado	168 acres	Cauliflower	536
#6 Hd Lettuce	150 acres	Broccoli	521
#7 Beet	139 acres	Avocado	496
#8 Chard	134 acres	Celery	414
#9 Bell Pepper	114 acres	Kale	411
#10 Cauliflowe	r 93 acres	<b>Rm</b> Lettuce	378

## 2012 USDA Census for Santa Barbara County-Farm Facts

- Total Number of Farms: 1597
- Demographics
  - Male as principle operator: 1269
  - Female as principle operator: 328
  - Average age of Farmer: 61.2 years
- Land in Farms: 701,039 acres
- Size of Farms
  - < 10 acres: 522 Farms</p>
  - 10-49 acres: 500 Farms
  - 50-179 acres: 250 Farms
  - 180-499 acres: 150 Farms
  - 500-999 acres: 50 Farms
  - >1000 acres: 125 Farms



## Economic Alliance of Northern Santa Barbara County

- Adam Family
- Ardantz Family
- Donati Family
- Ferini Family
- Frazier Family

- Freitas Family
- Lundberg Family
- Mahoney Family
- Rice Family
- Sheehy Family





10-11

18-19

## 2015 Santa Barbara County Crop Report

#### Thank You!

www.agcommissioner.com

#### **Questions?**



