

Board of Supervisors The Novel Coronavirus (COVID-19)

January 11, 2022



Santa Barbara County by the Numbers

January 10, 2022

New Cases: 630

New Deaths: 1

† 0% from 2 week avg of 1

Active Cases: 6,513

1 80% from 2 week avg of 3,628

Hospitalized: 87

1 40% from 2 week avg of 62

Total Cases: 58,847

Total Deaths: 572

Case Rate per 100k

187.78

Test Positivity
as of January 6, 2022:

26.6%



Omicron Update

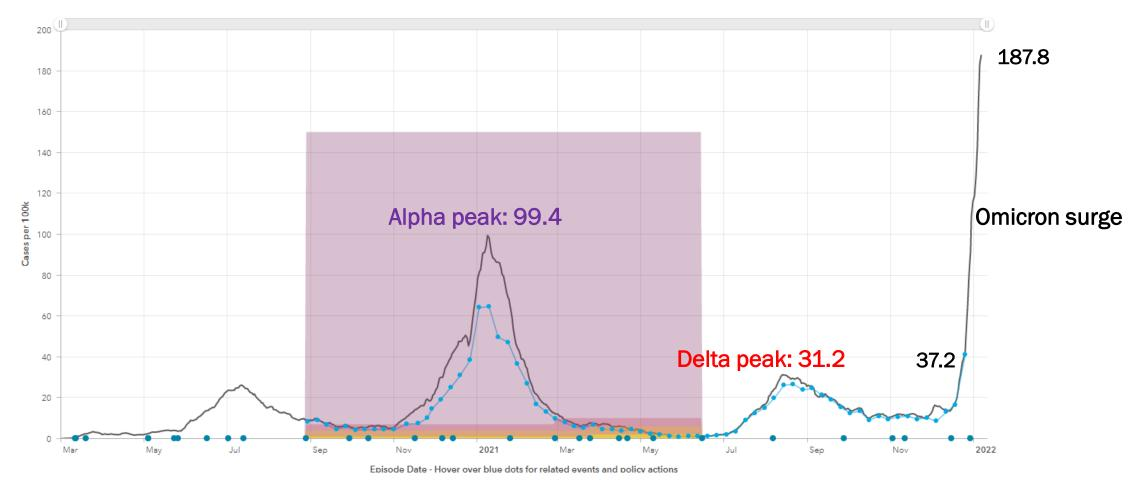
- Sequence reports to CDPH for 12/23 29 were 79% Omicron
- ➤ Current level likely higher
- ➤ CDC projects Omicron at 95% in Region 9
- ➤ May account for steep increases in local cases



Santa Barbara County Case Rate, 1/6

Case Rate per 100k People

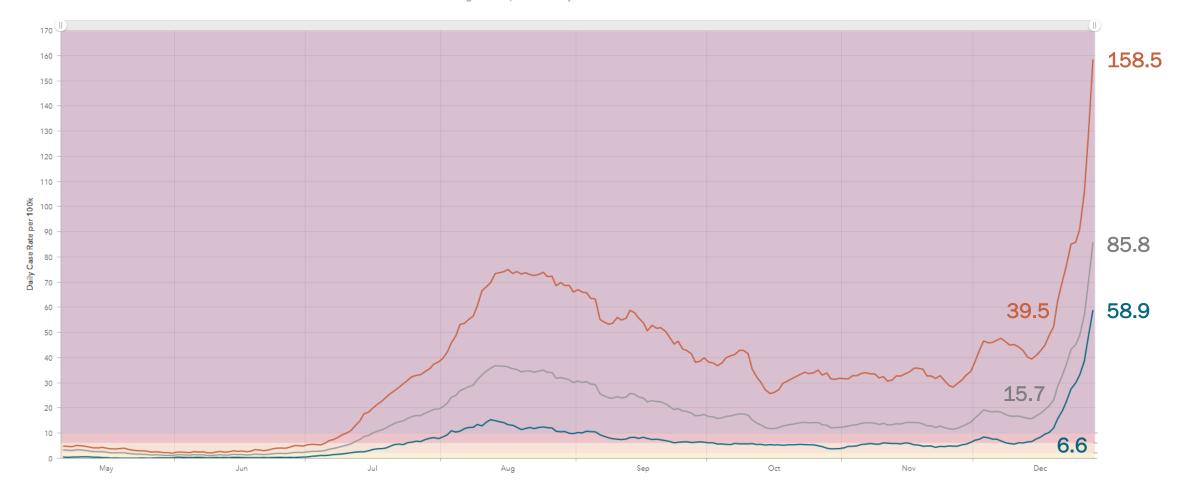
Actual and CA adjusted



Case Rate by Vaccination Status, 12/28

Daily Case Rate of Unvaccinated vs Vaccinated in Santa Barbara County

Ages 12+ Updated weekly or as data is available

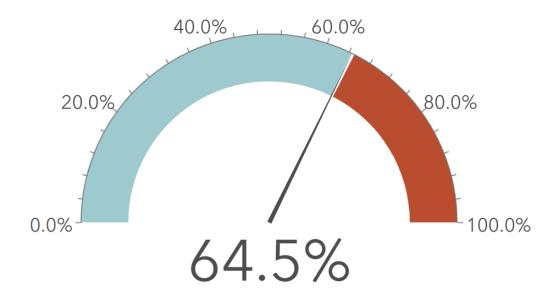




Hospital Capacity, 1/10

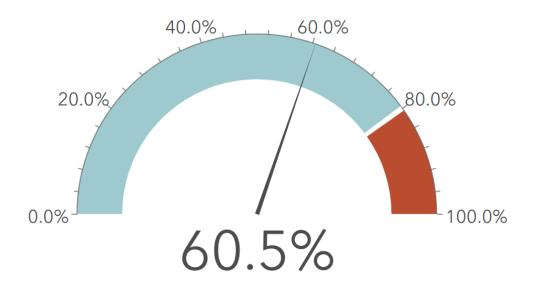
% Hospital Beds in Use

Red Zone <35% available



% Staffed Adult ICU Beds in Use

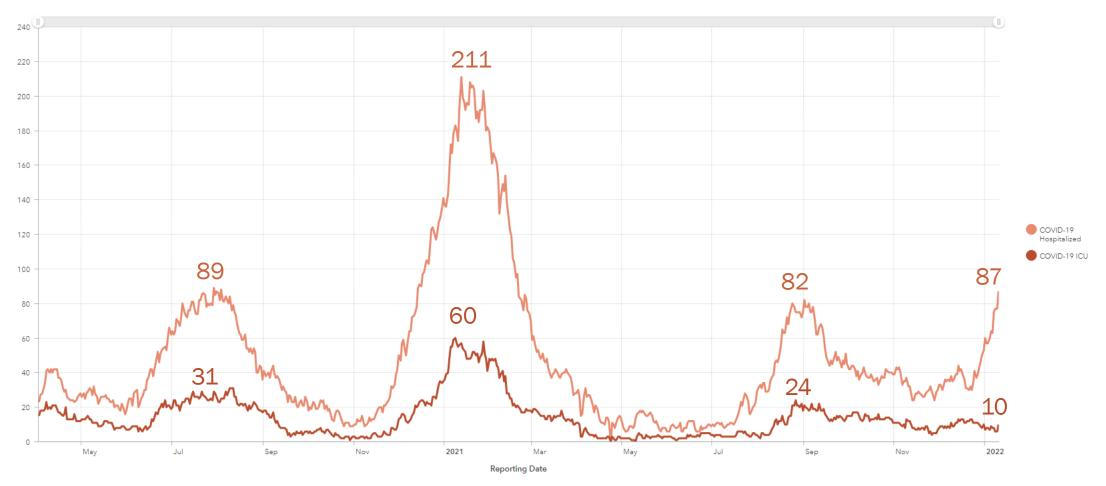
Does not include ICU Surge. Red Zone < 20% available






Hospitalization Rates, 1/10

Adult COVID-19 Patients Hospitalized

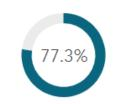




Vaccination Rates, 1/9



(Eligible persons 5+ years old, first or single dose)



% of Eligible SB County Fully Vaccinated

(Eligible persons 5+ years old, single or two doses)



% of SB County Vaccinated
(first or single dose)



% of SB County Fully Vaccinated

(single or two doses)





Fully Vaccinated Rate by Zip Code, 1/4

Zip Code	VEM	5+ Population Size	City	4-Jan
▼	~	▼	Y	↓ Î
		56583	Goleta, Isla Vista, Gaviota,	
93117	3	3333	Naples, Capitan	57.7%
93254	1	688 New Cuyama		57.8%
		52318	Lompoc, Vandenberg Village,	
93436	2	32310	Mission Hills, Concepcion, Acorn	61.2%
93455	3	43017 Santa Maria, Orcutt, Betteravia		62.5%
93458	1	51006 Santa Maria		65.1%
93454	2	36446	Santa Maria, Sisquoc, Garey	67.5%
		7730	Santa Ynez, Solvang, Los Olivos,	
93463	4		Ballard	69.1%
93427	3	5784	Buellton, Las Cruces	69.3%
93460	4	5103	Santa Ynez	71.0%
93440	3	1595	Los Alamos	72.5%
93105	4	27154 Santa Barbara, Mission Canyon		73.5%
93434	1	6807	Guadalupe	73.7%
93110	3	16205	Santa Barbara, Hope Ranch	74.5%
93103	3	19485	Santa Barbara	77.4%
93101	3	29822	Santa Barbara	78.1%
		15806	Carpinteria, Summerland, Toro	
93013	4		Canyon	78.2%
93109	4	10426	Santa Barbara	79.1%
			Santa Barbara, Montecito,	
93108	4	10092	Summerland, Toro Canyon	80.5%
93111	4	16732	Goleta	86.1%
93441	4	919	Los Olivos	95.0%
93067	3	410	Carpinteria	100.0%



Current Outbreaks, 1/10

91 Active Outbreaks





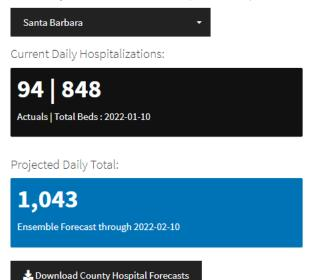


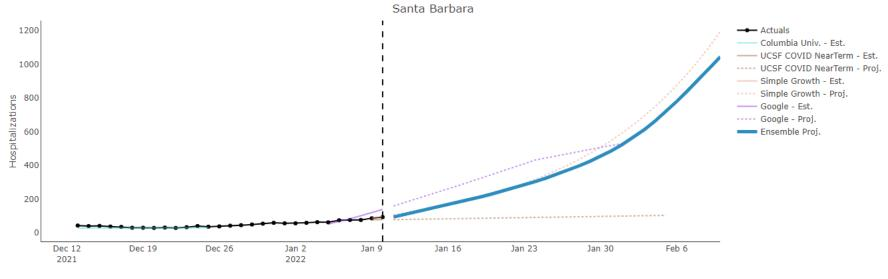
COVID-19 Hospitalization Forecast

Note that emerging details about the Omicron variant may increase the uncertainty of forecasts.

California County Hospitalization Forecasts

Select a county to see how modeled number of hospitalizations compare with actual numbers to date and with the number of licensed hospital beds (black box).







Source: CDPH

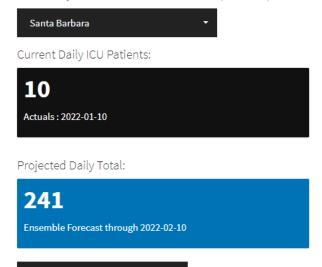


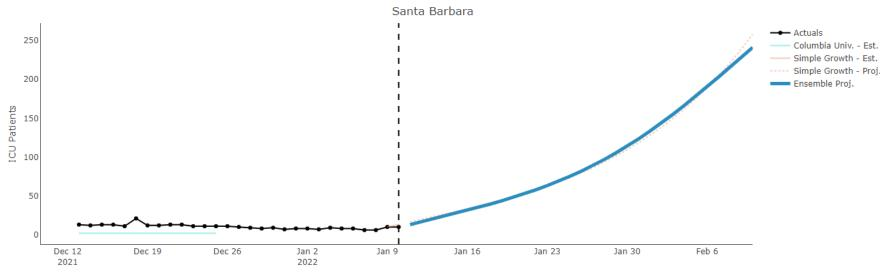
COVID-19 ICU Forecast

Note that emerging details about the Omicron variant may increase the uncertainty of forecasts.

California County ICU Forecasts

Select a county to see how modeled number of COVID ICU patients compare with actual numbers to date (black box).







Source: CDPH



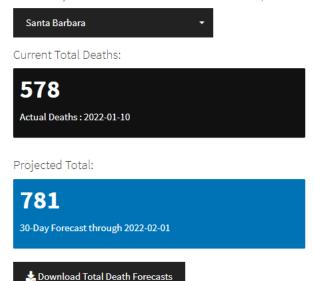
▲ Download County ICU Forecasts

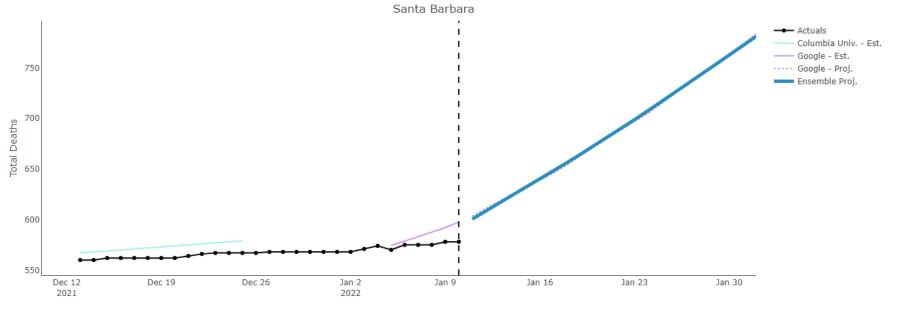
COVID-19 Death Forecast

Note that emerging details about the Omicron variant may increase the uncertainty of forecasts.

California County Death Forecasts

Select a county to see how modeled number of cumulative deaths compare with actual numbers to date (black box).







Source: CDPH



PH Testing Sites

Site Location	Site Hours	# of Tests Available	Expansion	
Santa Maria Fairpark	Sunday-Thursday 7am – 7 pm	528/day 2640/week* *Increasing to 3,168 next week	Adding Friday appts beginning 1/21	
Direct Relief Minibus	Monday – Friday 7am – 7 pm	264/day 1,320/week	Moved to 12-hour operation on 1/10	
Lompoc Health Care Center	Monday–Friday 8:30 am– 4:30 pm *By Appointment Only	84/day 420/week	Added extra appts	
Santa Barbara Health Care Center	Wednesday – Sunday 7:30am – 6:30pm *By Appointment Only	120/day 600/week	Added extra appts	
Goleta/SB	6 days/week 12 hours/day	196/day 1176/week	ETA 2 weeks	



At-Home Antigen Test Distribution

- >PH Health Care Centers (HCCs) ordered 80,000 kits through HRSA
- > Tentative arrival late this week or early next week
- >HCC will submit weekly orders until program ends in April
- First week distribution will be at 5 HCCs & homeless shelters
- ➤ Plans to engage CBOs and cities as distribution partners for subsequent weeks



Isolation & Quarantine Guidance for General Public

Persons Who Test Positive for COVID-19 (Isolation)

Everyone, regardless of vaccination status, previous infection or lack of symptoms.

Recommended Action

- Stay home (PDF) for at least 5 days.
- Isolation can end after day 5 if symptoms are not present or are resolving **and** a diagnostic specimen* collected on day 5 or later tests negative.
- If unable to test or choosing not to test, and symptoms are not present or are resolving, isolation can end after day 10.
- If fever is present, isolation should be continued until fever resolves.
- If symptoms, other than fever, are not resolving continue to isolate until symptoms are resolving or until after day 10.
- Wear a well-fitting mask around others for a total of 10 days, especially in indoor settings (see Section below on masking for additional information)

*Antigen test preferred.



Isolation & Quarantine Guidance for General Public

Persons Who are Exposed to Someone with COVID-19 (Quarantine)

- Unvaccinated; OR
- Vaccinated and booster-eligible but have **not** yet received their booster dose.**

(Refer to CDC COVID-19 Booster Shots to determine who is booster eligible)

Recommended Action

- **Stay home** (PDF) for at least 5 days, after your last contact with a person who has COVID-19.
- Test on day 5.
- Quarantine can end after day 5 if symptoms are not present and a diagnostic specimen collected on day 5 or later tests negative.
- If unable to test or choosing not to test, and symptoms are not present, quarantine can end after day 10.
- Wear a well-fitting mask around others for a total of 10 days, especially in indoor settings (see Section below on masking for additional information).
- Strongly encouraged to get vaccinated or boosted.
- If testing positive, follow isolation recommendations above.
- If symptoms develop, test and stay home.

In a workplace setting, asymptomatic employees in this category are not required to stay home from work if:

- A negative diagnostic test is obtained within 3-5 days after last exposure to a case
- Employee wears a well-fitting mask around others for a total of 10 days
- Employee continues to have no symptoms.





^{**} Workplace Setting (not applicable to healthcare personnel):

Isolation & Quarantine Guidance for General Public

Persons Who are Exposed to Someone with COVID-19 (No Quarantine)

Recommended Action

- Boosted; OR
- Vaccinated, but not yet booster-eligible.

(Refer to CDC COVID-19 Booster Shots to determine who is boostereligible)

- Test on day 5.
- Wear a well-fitting mask around others for 10 days, especially in indoor settings (see Section below on masking for additional information)
- If testing positive, follow isolation recommendations above.
- If symptoms develop, test and stay home.



Masking

UPGRADE YOUR MASK







- Double mask with a surgical mask + cloth mask OR
- Wear a fitted surgical mask





- N95
- KN95
- KF94

Note: Masks should not have a valve.





All masks should fit snugly over your mouth and nose.

