#### **SANTA BARBARA COUNTY**

### TREASURER'S REPORT TO THE BOARD OF SUPERVISORS AND THE TREASURY OVERSIGHT COMMITTEE

FOR THE QUARTER ENDED JUNE 30, 2022

#### **ECONOMIC TREND**

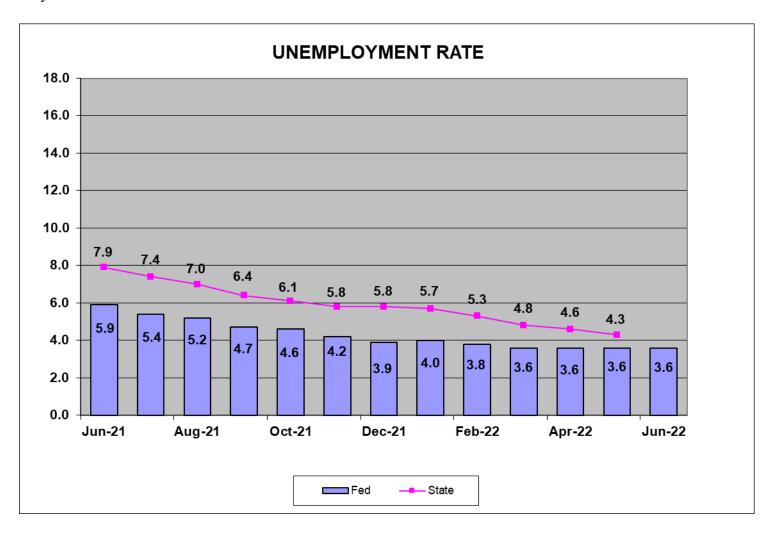
- On June 15, 2022, the Federal Open Market Committee decided to raise the target range for the federal funds rate to 1-1/2 to 1-3/4 and anticipates that ongoing increases in the target range will be appropriate. In addition, the Committee will continue reducing its holdings of Treasury securities and agency debt and agency mortgage-backed securities, as described in the Plans for Reducing the Size of the Federal Reserve's Balance Sheet that were issued in May. Indicators of economic activity and employment have continued to strengthen. Job gains have been strong in recent months, and the unemployment rate has remained low. The invasion of Ukraine and related events are creating additional upward pressure on inflation and are weighing on global economic activity. The Committee is seeking to achieve maximum employment and inflation at the rate of 2 percent over the longer run.
- As summarized in the Beige Book issued July 13, 2022, economic activity expanded at a modest pace since mid-May, however several Districts reported growing signs of slowdown in demand. Most districts noted that consumer spending moderated as higher food and gas prices has diminished households' discretionary income. Non-financial services firms experienced stable to slightly higher demand, and some firms reported that revenues exceeded expectations. Housing demand weakened noticeably as growing concerns about affordability contributed to non-seasonal declines in sales, resulting in a slight increase in inventory and more moderate price appreciation. Commercial real estate conditions slowed. Most Districts continued to report that employment rose at a modest to moderate pace. However, nearly all Districts noted modest improvements in labor availability amid weaker demand for workers, particularly among manufacturing and construction contacts.
- All Districts reported substantial price increases at all stages of consumption, with three quarters noting moderation in prices for construction inputs. Increases in food, commodities, and energy (particularly fuel) costs remained significant and historically elevated.

#### **INVESTMENT ACTIVITIES**

- The investment portfolio is in compliance with the Government Code and the Treasurer's Investment Policy.
- The Treasurer's Investment Pool has sufficient cash flow available to meet all budgeted expenditures for the next six months.

#### **ECONOMIC TREND: Unemployment Rate**

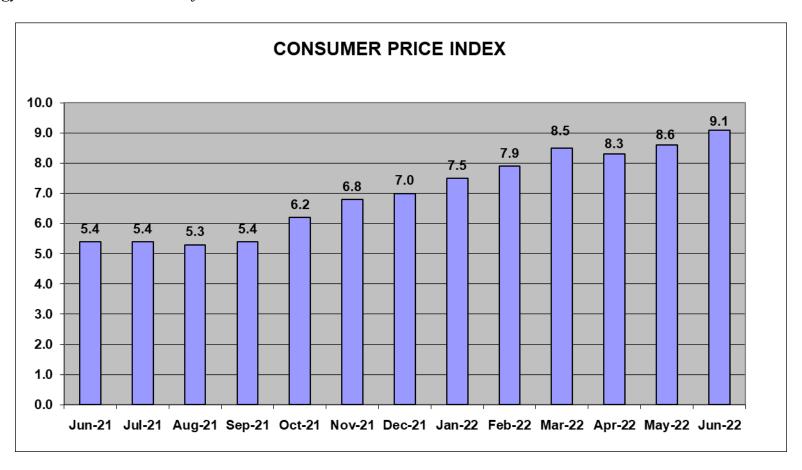
The unemployment rate represents the number of unemployed persons as a percent of the labor force. The sampling used each month to calculate the rate is approximately 60,000 households. The national unemployment rate began the quarter at 3.6% and ended the quarter at 3.6%. California's preliminary unemployment rate was 4.3% in May.



Source: Bureau of Labor Statistics

#### **ECONOMIC TREND: Inflation**

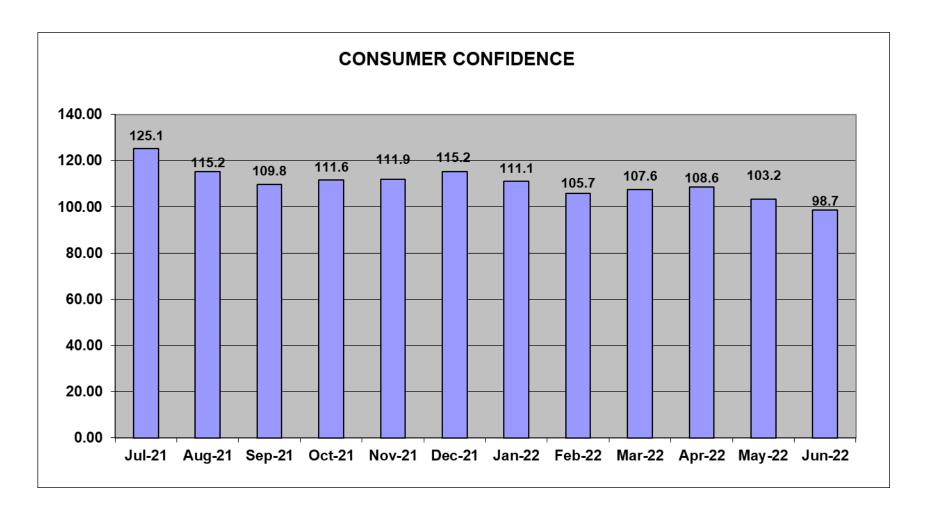
The Consumer Price Index (CPI) represents changes in prices of all goods and services purchased for consumption by urban households. CPI was 9.1% at the end of June. The Core CPI, which excludes food and energy, was 5.9% at the end of June.



Source: Bureau of Labor Statistics

#### **ECONOMIC TREND: Consumer Confidence**

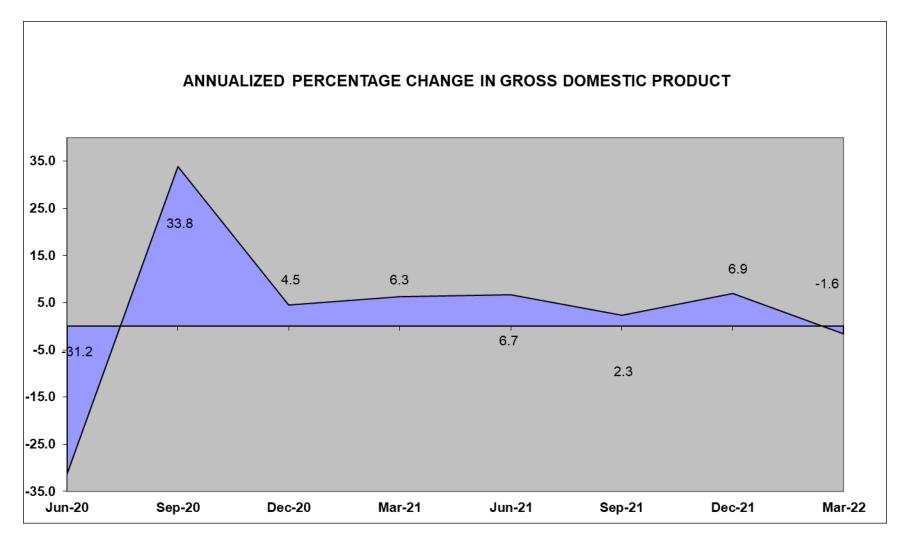
Consumer Confidence is the average of responses to current business and employment conditions and responses to six-month future expectations for business conditions, employment conditions, and total family income. It began the quarter at 107.6 and ended at 98.7.



Source: Conference Board

#### **ECONOMIC TREND: GDP (Gross Domestic Product)**

Gross domestic product is the value of all goods and services produced. For the most recent quarter ending March 31, 2022, the economy reported GDP at -1.6%.



Source: Bureau of Economic Analysis

#### Santa Barbara County Treasurer's Investment Pool Statement of Assets As of June 30, 2022

| Asset Description                          | <br>Cost            | t Unrealized<br>Holding<br>ins/(Losses) | Fair Value*<br>06/30/2022 | Percent of<br>Portfolio | Yield to<br>Maturity | Weighted<br>Average<br>Days to<br>Maturity | Fair Value*<br>03/31/2022 | N  | let Change   |
|--|---------------------|---|---------------------------|-------------------------|----------------------|--|---------------------------|----|--------------|
| Cash                                       | \$<br>101,068,245   | \$<br>-                                 | \$<br>101,068,245         | 4.57                    | 0.190%               | 1  | \$<br>78,906,499          | \$ | 22,161,746   |
| Federally Insured Cash Account (FICA)      | 5,000,000           | -                                       | 5,000,000                 | 0.23                    | 1.100                | 1  | 15,000,000                |    | (10,000,000) |
| California Asset Management Program (CAMP) | 5,000,000           | -                                       | 5,000,000                 | 0.23                    | 1.470                | 1  | 15,000,000                |    | (10,000,000) |
| Local Agency Investment Fund (LAIF)        | 74,999,149          | -                                       | 74,999,149                | 3.39                    | 0.941                | 1  | 75,000,000                |    | (851)        |
| U.S. Treasury Bills                        | 179,645,019         | 48,981                                  | 179,694,000               | 8.12                    | 0.449                | 42   | 254,516,750               |    | (74,822,750) |
| U.S. Treasury Notes                        | 739,841,992         | (23,646,392)                            | 716,195,600               | 32.37                   | 0.878                | 698  | 653,474,850               |    | 62,720,750   |
| Government Agency Bonds                    | 252,992,749         | (5,791,709)                             | 247,201,040               | 11.17                   | 0.974                | 569  | 260,254,900               |    | (13,053,860) |
| Government Agency Discount Notes           | 104,392,588         | (185,538)                               | 104,207,050               | 4.71                    | 0.804                | 111  | 73,830,520                |    | 30,376,530   |
| Government Agency Bonds - Callable         | 827,664,064         | (48,179,123)                            | 779,484,940               | 35.21                   | 0.681                | 1,016                                      | 778,212,033               |    | 1,272,908    |
| Total                                      | \$<br>2,290,603,805 | \$<br>(77,753,781)                      | \$<br>2,212,850,025       | 100.00                  | 0.754%               | 664  | \$<br>2,204,195,552       | \$ | 8,654,473    |

<sup>\*</sup>Provided by US Bank

Treasurer's Pool Earnings Summary:

Total Net Earnings on the Treasurer's Pool\*\*

Average Daily Balance on the Treasurer's Pool

Net Interest Rate on the Treasurer's Pool

0.617%

<sup>\*\*</sup>Total net earnings including earned interest, amortization and realized gains and losses on investments.

| Asset Description | Cost             | Н  | nrealized<br>olding<br>/(Losses) | Fair Value<br>96/30/2022 | Percent of<br>Portfolio | Yield to<br>Maturity | Weighted<br>Average<br>Days to<br>Maturity | Fair Value<br>03/31/2022 | N  | et Change |
|-------------------|------------------|----|----------------------------------|--------------------------|-------------------------|----------------------|--|--------------------------|----|-----------|
| Cannabis Cash***  | \$<br>10,669,827 | \$ | -                                | \$<br>10,669,827         | 100.00                  | 0.190%               | 1  | \$<br>8,809,904          | \$ | 1,859,923 |
| Total             | \$<br>10,669,827 | \$ |                                  | \$<br>10,669,827         | 100.00                  | 0.190%               | 1  | \$<br>8,809,904          | \$ | 1,859,923 |

<sup>\*\*\*</sup>Proceeds from Cannabis operations are segregated from the Investment Pool and do not receive Investment Pool interest apportionment.

### Santa Barbara County Treasurer's Investment Pool Notes to the Statement of Assets June 30, 2022

#### Note 1 – Summary of Significant Accounting Policies

#### The Financial Reporting Entity

The Treasurer's Investment Pool Statement of Assets includes the cash balances of substantially all funds, which are invested by the County Treasurer. The Santa Barbara County Treasurer's Investment Pool (The Pool) is managed by the Treasurer on behalf of the Pool participants which includes the County, local school districts, and certain special districts who are required by State statutes to participate in the pool. Other municipal agencies may voluntarily participate in the pool.

#### Cash

The cash balance on the Statement of Assets includes cash on deposit at the bank, deposits in-transit to the bank, and deposits in-transit from banks for payments related to third-party credit card and debit card transactions.

#### **Investments**

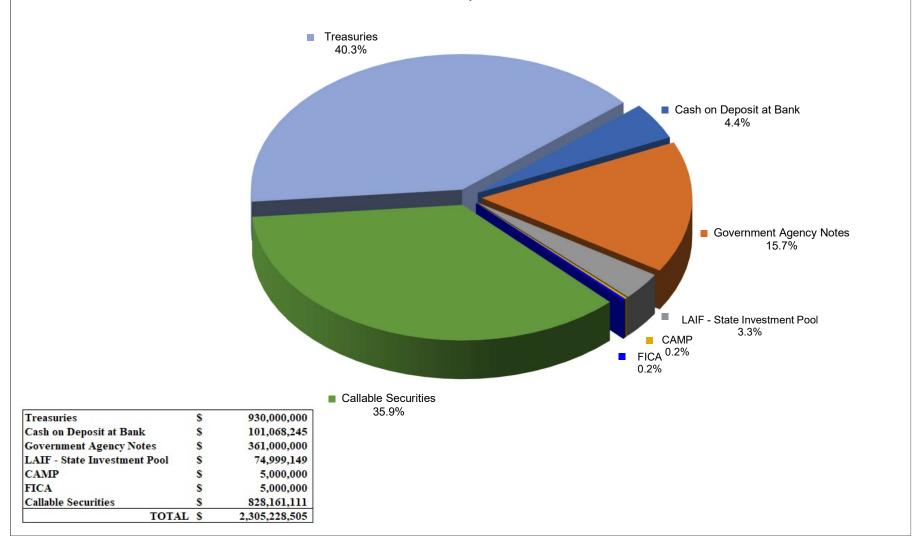
Pursuant to Section 53646 of the Government Code, the County Treasurer prepares an *Investment Policy Statement* annually, presents it to the Board of Supervisors and Treasury Oversight Committee, which the Board of Supervisors will review and approve.

The Investment Policy Statement provides the basis for the management of a prudent, conservative investment program. The objectives of the Pool are primarily to safeguard investment principal, secondarily to maintain sufficient liquidity to meet cash flow needs, and lastly to attain a return on the funds. All investments are made in accordance with the Government Code and, in general, the Treasurer's Investment Policy is more restrictive than state law. Types of securities in which the Treasurer may invest include U.S. Treasury and U.S. government agency securities; state and/or local agency bonds, notes, warrants or certificates of indebtedness; bankers' acceptances; commercial paper; corporate notes; negotiable certificates of deposit; repurchase agreements; reverse repurchase agreements; securities lending; bank deposits; money market mutual funds; the State of California Local Agency Investment Fund (LAIF); and investment pools managed by a Joint Powers Authority.

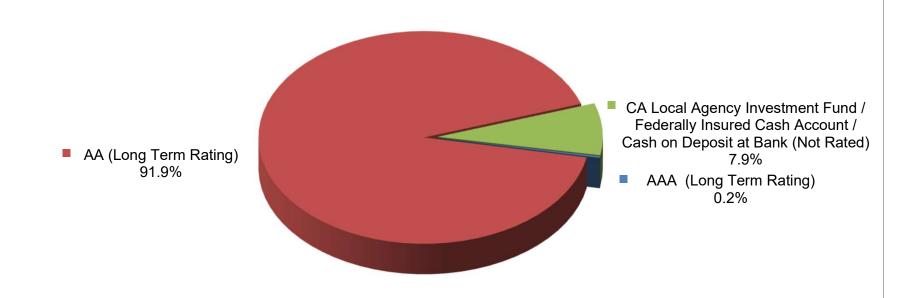
#### Financial Statement Presentation

The accompanying special-purpose statement of assets was prepared on the modified cash basis of accounting and for the purpose of presenting the assets of the Treasury pursuant to the California Government Code Section 26920 and is not intended to be a presentation in conformity with accounting principles generally accepted in the United States of America. Accordingly, Treasury management has elected to omit certain note disclosures required by Governmental Accounting Standards Board statements since such disclosures are not required by the California Government Code Section 26920.

#### TREASURER'S INVESTMENT POOL ASSET DISTRIBUTION BY SECTOR (PAR VALUE) June 30, 2022

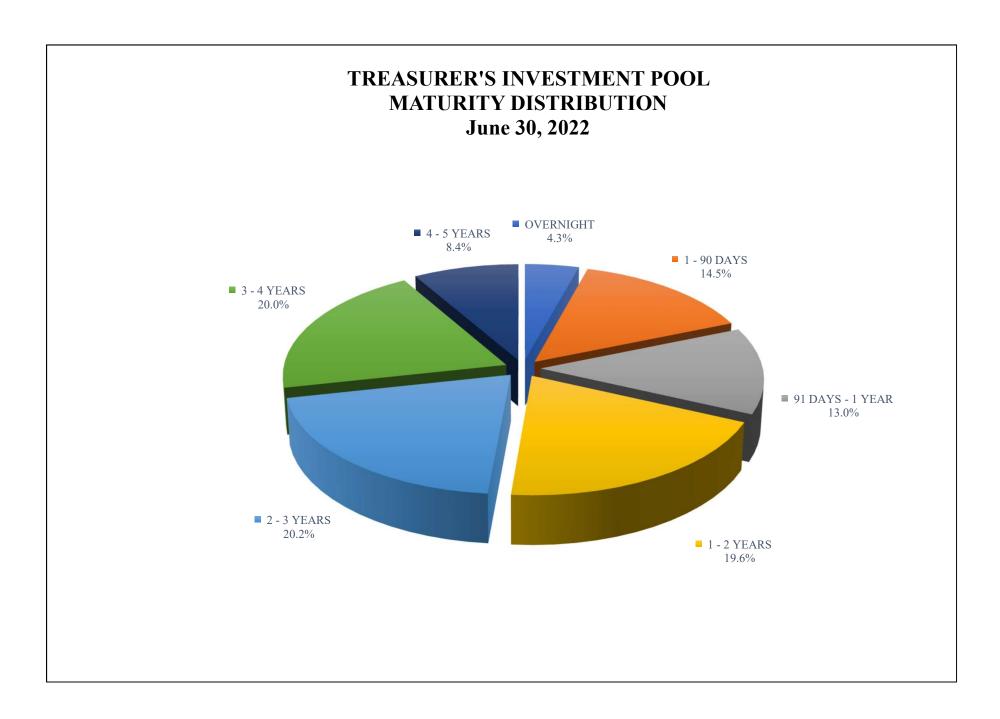


#### S&P CREDIT RATING AT TIME OF PURCHASE BY PERCENT OF BOOK VALUE June 30, 2022

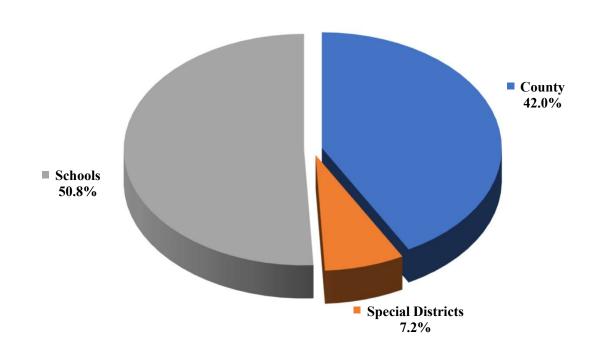


#### Investment Policy Requirements:

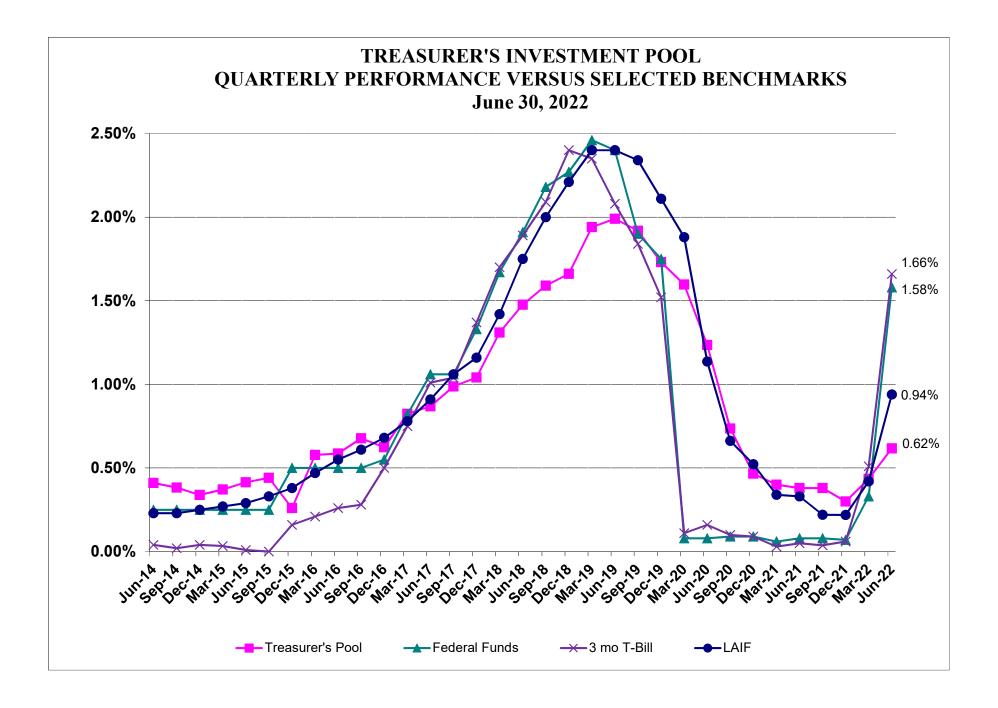
- -- US Treasuries: N/A
- -- Agency of the Federal Government/US Government Sponsored: N/A
- -- Commercial Paper of US Corporations, Assets Greater Than \$500 million: A1, P1, F1 (by two of the three rating agencies)
- -- State of California LAIF/Managed Investment Pools: N/A
  -- Negotiable CD's: A1, P1, F1 (by two of the three rating agencies)
- -- Medium Term Notes/Corporate Notes of US Corporations: Up to three years: AA-by at least two of the three rating agencies. Greater than three years: AA by at least two of the three rating agencies.



# TREASURER'S INVESTMENT POOL AVERAGE DAILY CASH BALANCE & INCOME DISTRIBUTION FOR THE QUARTER ENDED June 30, 2022



The average daily cash balance of all entities in the pool during the quarter was \$2,375,288,743. Aggregate interest earnings of \$3,652,155 was distributed to pool participants.



## County Pool 2021-2022 Portfolio Management Portfolio Details - Investments June 30, 2022

| CUSIP          | Investmen     | t# Issuer             | Average<br>Balance | Purchase<br>Date | Par Value      | Market Value   | Book Value     | Stated<br>Rate | S&P |       | ays to | Maturity<br>Date |
|----------------|---------------|-----------------------|--------------------|------------------|----------------|----------------|----------------|----------------|-----|-------|--------|------------------|
| BofA           |               |                       | Balanco            |                  |                |                |                | ruto           |     |       |        | Date             |
| SYS7186        | 7186          | Bank of America Corp  | ).                 | 07/01/2021       | 101,068,245.00 | 101,068,245.00 | 101,068,245.00 | 0.190          |     | 0.190 | 1      |                  |
|                |               | Subtotal and Average  | 1,110,640.05       |                  | 101,068,245.00 | 101,068,245.00 | 101,068,245.00 | _              |     | 0.190 | 1      |                  |
| Chase          |               |                       |                    |                  |                |                |                |                |     |       |        |                  |
| SYS7075        | 7075          | CHASE                 |                    |                  | 0.00           | 0.00           | 0.00           | 0.010          |     | 0.010 | 1      |                  |
|                |               | Subtotal and Average  | 0.00               | _                | 0.00           | 0.00           | 0.00           | _              |     | 0.000 | 0      |                  |
| FICA           |               |                       |                    |                  |                |                |                |                |     |       |        |                  |
| SYS6255        | 6255          | FICA                  |                    |                  | 5,000,000.00   | 5,000,000.00   | 5,000,000.00   | 1.100          |     | 1.100 | 1      |                  |
|                |               | Subtotal and Average  | 12,362,637.36      |                  | 5,000,000.00   | 5,000,000.00   | 5,000,000.00   | _              |     | 1.100 | 1      |                  |
| CAMP           |               |                       |                    |                  |                |                |                |                |     |       |        |                  |
| SYS5272        | 5272          | CAMP                  |                    |                  | 5,000,000.00   | 5,000,000.00   | 5,000,000.00   | 1.470          | AAA | 1.470 | 1      |                  |
|                |               | Subtotal and Average  | 12,252,747.25      | _                | 5,000,000.00   | 5,000,000.00   | 5,000,000.00   | _              |     | 1.470 | 1      |                  |
| Local Agency I | nvestment Fun | ds                    |                    |                  |                |                |                |                |     |       |        |                  |
| SYS1009        | 1009          | LAIF                  |                    |                  | 74,999,149.21  | 74,999,149.21  | 74,999,149.21  | 0.941          |     | 0.941 | 1      |                  |
|                |               | Subtotal and Average  | 74,915,647.17      |                  | 74,999,149.21  | 74,999,149.21  | 74,999,149.21  | _              |     | 0.941 | 1      |                  |
| Federal Agenc  | y Coupon Secu | rities                |                    |                  |                |                |                |                |     |       |        |                  |
| 3133EKZK5      | 6920          | Federal Farm Credit E | Bank               | 08/14/2019       | 10,000,000.00  | 9,850,500.00   | 9,997,901.04   | 1.600          | AA  | 1.619 | 409 C  | 08/14/2023       |
| 3133EKA63      | 6923          | Federal Farm Credit E | Bank               | 08/16/2019       | 5,000,000.00   | 4,864,450.00   | 4,996,748.75   | 1.600          | AA  | 1.632 | 777 C  | 08/16/2024       |
| 3133EKM45      | 6935          | Federal Farm Credit E | Bank               | 09/09/2019       | 5,000,000.00   | 4,997,000.00   | 4,999,665.04   | 1.500          | AA  | 1.538 | 67 C   | 09/06/2022       |
| 3133EKY91      | 6965          | Federal Farm Credit E | Bank               | 10/11/2019       | 5,000,000.00   | 4,994,600.00   | 4,999,009.26   | 1.375          | AA  | 1.448 | 102 1  | 0/11/2022        |
| 3133EK4X1      | 6975          | Federal Farm Credit E | Bank               | 11/01/2019       | 5,000,000.00   | 4,915,750.00   | 4,995,433.33   | 1.600          | AA  | 1.671 | 488 1  | 1/01/2023        |
| 3133EK4X1      | 6978          | Federal Farm Credit E | Bank               | 11/04/2019       | 5,000,000.00   | 4,915,750.00   | 4,997,661.80   | 1.600          | AA  | 1.636 | 488 1  | 1/01/2023        |
| 3133EK6J0      | 6988          | Federal Farm Credit E | Bank               | 11/08/2019       | 5,000,000.00   | 4,846,500.00   | 4,993,812.19   | 1.625          | AA  | 1.680 | 861 1  | 1/08/2024        |
| 3133ELCP7      | 7009          | Federal Farm Credit E | Bank               | 12/03/2019       | 5,000,000.00   | 4,840,150.00   | 4,996,415.11   | 1.625          | AA  | 1.656 | 886 1  | 2/03/2024        |
| 3133ELCS1      | 7023          | Federal Farm Credit E | Bank               | 12/11/2019       | 5,000,000.00   | 4,894,150.00   | 4,995,016.34   | 1.550          | AA  | 1.611 | 619 C  | 3/11/2024        |
| 3133ELXG4      | 7100          | Federal Farm Credit E | Bank               | 04/23/2020       | 5,000,000.00   | 4,793,750.00   | 4,999,094.44   | 0.500          | AA  | 0.510 | 662 C  | 04/23/2024       |
| 3133ELXN9      | 7108          | Federal Farm Credit E | Bank               | 04/27/2020       | 10,000,000.00  | 9,802,300.00   | 9,997,012.59   | 0.375          | AA  | 0.412 | 300 C  | 04/27/2023       |
| 3133ELT95      | 7158          | Federal Farm Credit E | Bank               | 07/13/2020       | 10,000,000.00  | 9,995,700.00   | 9,999,930.00   | 0.200          | AA  | 0.221 | 12 0   | 7/13/2022        |
| 3133EMGX4      | 7247          | Federal Farm Credit E | Bank               | 11/23/2020       | 10,000,000.00  | 9,909,600.00   | 9,998,333.47   | 0.125          | AA  | 0.167 | 145 1  | 1/23/2022        |
| 3133EMGX4      | 7248          | Federal Farm Credit E | Bank               | 11/23/2020       | 10,000,000.00  | 9,909,600.00   | 9,997,633.33   | 0.125          | AA  | 0.185 | 145 1  | 1/23/2022        |
| 3133EMHR6      | 7252          | Federal Farm Credit E | Bank               | 11/27/2020       | 10,000,000.00  | 9,625,000.00   | 9,997,657.41   | 0.250          | AA  | 0.267 | 514 1  | 1/27/2023        |
|                |               |                       |                    |                  |                |                |                |                |     |       |        |                  |

Portfolio SB99

AP

## County Pool 2021-2022 Portfolio Management Portfolio Details - Investments June 30, 2022

| CUSIP          | Investment #   | # Issuer               | Average<br>Balance | Purchase<br>Date | Par Value      | Market Value   | Book Value     | Stated<br>Rate | S&P  |       | Days to<br>Maturity | Maturity<br>Date |
|----------------|----------------|------------------------|--------------------|------------------|----------------|----------------|----------------|----------------|------|-------|---------------------|------------------|
| Federal Agency | Coupon Securit | ties                   |                    |                  |                |                |                |                |      |       |                     |                  |
| 3133EMTW2      | 7311           | Federal Farm Credit I  | Bank               | 03/23/2021       | 10,000,000.00  | 9,578,900.00   | 9,994,260.47   | 0.300          | AA   | 0.334 | 626                 | 03/18/2024       |
| 3133EMTQ5      | 7312           | Federal Farm Credit I  | Bank               | 03/23/2021       | 5,000,000.00   | 4,678,200.00   | 5,000,000.00   | 0.700          | AA   | 0.700 | 990                 | 03/17/2025       |
| 3133EMWK4      | 7334           | Federal Farm Credit I  | Bank               | 04/19/2021       | 10,000,000.00  | 9,870,100.00   | 10,000,000.00  | 0.140          | AA   | 0.140 | 202                 | 01/19/2023       |
| 3133EMWL2      | 7335           | Federal Farm Credit I  | Bank               | 04/19/2021       | 10,000,000.00  | 9,719,400.00   | 10,000,000.00  | 0.200          | AA   | 0.200 | 383                 | 07/19/2023       |
| 3133EMXM9      | 7341           | Federal Farm Credit I  | Bank               | 04/27/2021       | 5,000,000.00   | 4,887,850.00   | 4,998,335.00   | 0.125          | AA   | 0.166 | 300                 | 04/27/2023       |
| 3133EMSS2      | 7346           | Federal Farm Credit I  | Bank               | 04/30/2021       | 5,000,000.00   | 4,913,650.00   | 4,998,609.87   | 0.125          | AA   | 0.165 | 251                 | 03/09/2023       |
| 3133EMXM9      | 7347           | Federal Farm Credit I  | Bank               | 04/30/2021       | 5,000,000.00   | 4,887,850.00   | 4,997,997.77   | 0.125          | AA   | 0.174 | 300                 | 04/27/2023       |
| 3133EM2E1      | 7387           | Federal Farm Credit I  | Bank               | 08/10/2021       | 10,000,000.00  | 9,701,100.00   | 9,993,793.33   | 0.160          | AA   | 0.216 | 405                 | 08/10/2023       |
| 3133ENGC8      | 7438           | Federal Farm Credit B  | Bank               | 12/01/2021       | 6,000,000.00   | 5,610,540.00   | 6,000,000.00   | 1.320          | AA   | 1.320 | 1,431               | 06/01/2026       |
| 3133ENPY0      | 7477           | Federal Farm Credit B  | Bank               | 03/04/2022       | 5,000,000.00   | 4,854,550.00   | 5,000,000.00   | 1.750          | AA   | 1.750 | 970                 | 02/25/2025       |
| 3130AGWK7      | 6926           | Federal Home Loan E    | Bank               | 08/20/2019       | 5,000,000.00   | 4,842,400.00   | 4,999,148.75   | 1.500          | AA   | 1.508 | 776                 | 08/15/2024       |
| 3130ALRG1      | 7313           | Federal Home Loan E    | Bank               | 03/24/2021       | 10,000,000.00  | 9,821,200.00   | 9,998,420.20   | 0.125          | AA   | 0.147 | 259                 | 03/17/2023       |
| 3137EAFA2      | 7258           | Federal Home Loan M    | Nortgage Co.       | 12/04/2020       | 10,000,000.00  | 9,621,900.00   | 10,000,000.00  | 0.250          | AA   | 0.250 | 521                 | 12/04/2023       |
| 3137EAEU9      | 7481           | Federal Home Loan M    | Nortgage Co.       | 03/31/2022       | 15,000,000.00  | 13,836,750.00  | 14,063,521.01  | 0.375          | AA   | 2.517 | 1,116               | 07/21/2025       |
| 3137EAEU9      | 7488           | Federal Home Loan M    | Nortgage Co.       | 04/07/2022       | 20,000,000.00  | 18,449,000.00  | 18,651,756.76  | 0.375          | AA   | 2.695 | 1,116               | 07/21/2025       |
| 3135G0W33      | 6934           | Federal Nat'l Mtg. Ass | SOC.               | 09/06/2019       | 5,000,000.00   | 4,996,550.00   | 4,998,847.45   | 1.375          | AA   | 1.506 | 67                  | 09/06/2022       |
| 3135G05X7      | 7405           | Federal Nat'l Mtg. Ass |                    | 09/27/2021       | 5,000,000.00   | 4,592,100.00   | 4,947,366.29   | 0.375          | AA   | 0.714 | 1,151               | 08/25/2025       |
| 3135G05X7      | 7437           | Federal Nat'l Mtg. Ass | SOC.               | 11/29/2021       | 10,000,000.00  | 9,184,200.00   | 9,755,254.83   | 0.375          | AA   | 1.171 | 1,151               | 08/25/2025       |
|                | Si             | ubtotal and Average    | 269,111,733.08     | _                | 256,000,000.00 | 247,201,040.00 | 253,358,635.83 | _              | · -  | 0.974 | 569                 |                  |
| Federal Agency | DiscAmortizir  | ng                     |                    |                  |                |                |                |                |      |       |                     |                  |
| 313313G44      | 7415           | Fed Farm Crd Discou    | nt Note            | 10/18/2021       | 10,000,000.00  | 9,957,800.00   | 9,997,777.78   | 0.100          | AA   | 0.101 | 80                  | 09/19/2022       |
| 313384BJ7      | 7499           | FHLB Disc Corp         |                    | 04/11/2022       | 10,000,000.00  | 9,840,500.00   | 9,907,000.00   | 1.550          | AA   | 1.587 | 216                 | 02/02/2023       |
| 313385M29      | 7502           | Federal Home Loan E    | Bank               | 04/13/2022       | 10,000,000.00  | 9,929,600.00   | 9,962,961.12   | 1.130          | AA   | 1.152 |                     | 10/27/2022       |
| 313385ZA7      | 7419           | Fed Home Ln Discou     |                    | 10/27/2021       | 15,000,000.00  | 14,996,550.00  | 14,999,925.00  | 0.030          | AA   | 0.030 |                     | 07/07/2022       |
| 313385A30      | 7420           | Fed Home Ln Discou     |                    | 10/27/2021       | 20,000,000.00  | 19,970,600.00  | 19,999,483.33  | 0.030          | AA   | 0.030 |                     | 08/01/2022       |
| 313385C46      | 7493           | Fed Home Ln Discou     |                    | 04/08/2022       | 10,000,000.00  | 9,977,300.00   | 9,988,533.35   | 0.860          | AA   | 0.875 |                     | 08/18/2022       |
| 313384AE9      | 7497           | Fed Home Ln Discou     |                    | 04/11/2022       | 10,000,000.00  | 9,863,300.00   | 9,924,277.78   | 1.450          | AA   | 1.483 |                     | 01/05/2023       |
| 313384BH1      | 7498           | Fed Home Ln Discou     |                    | 04/11/2022       | 10,000,000.00  | 9,841,300.00   | 9,910,416.67   | 1.500          | AA   | 1.535 |                     | 02/01/2023       |
| 313384BY4      | 7500           | Fed Home Ln Discou     |                    | 04/11/2022       | 10,000,000.00  | 9,830,100.00   | 9,898,416.67   | 1.590          | AA   | 1.629 |                     | 02/16/2023       |
|                | Sı             | ubtotal and Average    | 117,594,797.89     |                  | 105,000,000.00 | 104,207,050.00 | 104,588,791.70 | -              |      | 0.804 | 111                 |                  |
| Treasury Coup  |                |                        |                    |                  |                | . ,            |                |                |      |       |                     |                  |
| 912828YE4      | 6970           | U.S. Treasury          |                    | 10/29/2019       | 5,000,000.00   | 4,817,000.00   | 4,958,353.37   | 1.250          | AA   | 1.651 | 792                 | 08/31/2024       |
| 912828YE4      | 7039           | U.S. Treasury          |                    | 12/18/2019       | 10,000,000.00  | 9,634,000.00   | 9,898,615.76   | 1.250          | AA   | 1.739 |                     | 08/31/2024       |
| 912828ZF0      | 7308           | U.S. Treasury          |                    | 03/08/2021       | 5,000,000.00   | 4,666,400.00   | 4,983,879.09   | 0.500          | AA   | 0.619 |                     | 03/31/2024       |
| 0.2020210      | 7000           | J.O. Housury           |                    | 33/00/2021       | 3,000,000.00   | 4,000,400.00   | 4,500,079.09   | 0.000          | ,,,, | 0.019 | 1,004               | 00/01/2020       |

Portfolio SB99

AP

## County Pool 2021-2022 Portfolio Management Portfolio Details - Investments June 30, 2022

|               |               |               | Average | Purchase   |               |               |               | Stated |     | YTM   | Days to         | Maturity   |
|---------------|---------------|---------------|---------|------------|---------------|---------------|---------------|--------|-----|-------|-----------------|------------|
| CUSIP         | Investment #  | Issuer        | Balance | Date       | Par Value     | Market Value  | Book Value    | Rate   | S&P | N     | <b>laturity</b> | Date       |
| Treasury Coup | on Securities |               |         |            |               |               |               |        |     |       |                 |            |
| 91282CBR1     | 7323          | U.S. Treasury |         | 04/06/2021 | 10,000,000.00 | 9,548,100.00  | 9,977,794.02  | 0.250  | AA  | 0.381 | 623             | 03/15/2024 |
| 912828ZY9     | 7356          | U.S. Treasury |         | 05/25/2021 | 5,000,000.00  | 4,856,050.00  | 4,997,535.71  | 0.125  | AA  | 0.173 | 379             | 07/15/2023 |
| 91282CCG4     | 7364          | U.S. Treasury |         | 06/17/2021 | 10,000,000.00 | 9,482,800.00  | 9,983,660.88  | 0.250  | AA  | 0.334 | 715             | 06/15/2024 |
| 91282CCF6     | 7365          | U.S. Treasury |         | 06/17/2021 | 10,000,000.00 | 9,149,600.00  | 9,990,736.42  | 0.750  | AA  | 0.774 | 1,430           | 05/31/2026 |
| 912828ZT0     | 7371          | U.S. Treasury |         | 06/28/2021 | 10,000,000.00 | 9,227,700.00  | 9,872,263.17  | 0.250  | AA  | 0.695 | 1,065           | 05/31/2025 |
| 91282CCG4     | 7372          | U.S. Treasury |         | 06/29/2021 | 10,000,000.00 | 9,482,800.00  | 9,959,215.43  | 0.250  | AA  | 0.460 | 715             | 06/15/2024 |
| 91282CAB7     | 7373          | U.S. Treasury |         | 06/29/2021 | 10,000,000.00 | 9,181,600.00  | 9,858,590.09  | 0.250  | AA  | 0.716 | 1,126           | 07/31/2025 |
| 91282CCK5     | 7375          | U.S. Treasury |         | 06/30/2021 | 10,000,000.00 | 9,727,000.00  | 9,987,534.25  | 0.125  | AA  | 0.250 | 364             | 06/30/2023 |
| 91282CCG4     | 7378          | U.S. Treasury |         | 06/30/2021 | 10,000,000.00 | 9,482,800.00  | 9,960,727.91  | 0.250  | AA  | 0.452 | 715             | 06/15/2024 |
| 91282CCD1     | 7379          | U.S. Treasury |         | 07/01/2021 | 10,000,000.00 | 9,752,300.00  | 9,989,734.22  | 0.125  | AA  | 0.237 | 334             | 05/31/2023 |
| 91282CCK5     | 7380          | U.S. Treasury |         | 07/01/2021 | 10,000,000.00 | 9,727,000.00  | 9,987,517.15  | 0.125  | AA  | 0.251 | 364             | 06/30/2023 |
| 91282CCG4     | 7383          | U.S. Treasury |         | 07/30/2021 | 10,000,000.00 | 9,482,800.00  | 9,981,132.18  | 0.250  | AA  | 0.347 | 715             | 06/15/2024 |
| 91282CAK7     | 7393          | U.S. Treasury |         | 08/20/2021 | 10,000,000.00 | 9,664,500.00  | 9,987,695.31  | 0.125  | AA  | 0.227 | 441             | 09/15/2023 |
| 91282CBM2     | 7394          | U.S. Treasury |         | 08/20/2021 | 10,000,000.00 | 9,554,300.00  | 9,969,368.81  | 0.125  | AA  | 0.314 | 594             | 02/15/2024 |
| 91282CAJ0     | 7395          | U.S. Treasury |         | 08/20/2021 | 10,000,000.00 | 9,156,300.00  | 9,877,800.72  | 0.250  | AA  | 0.641 | 1,157           | 08/31/2025 |
| 91282CBN0     | 7396          | U.S. Treasury |         | 08/25/2021 | 10,000,000.00 | 9,830,100.00  | 9,997,602.47  | 0.125  | AA  | 0.161 | 242             | 02/28/2023 |
| 91282CBG5     | 7397          | U.S. Treasury |         | 08/25/2021 | 10,000,000.00 | 9,859,000.00  | 9,998,245.17  | 0.125  | AA  | 0.155 | 214             | 01/31/2023 |
| 912828ZP8     | 7398          | U.S. Treasury |         | 08/25/2021 | 10,000,000.00 | 9,763,300.00  | 9,993,868.19  | 0.125  | AA  | 0.195 | 318             | 05/15/2023 |
| 91282CAF8     | 7402          | U.S. Treasury |         | 09/15/2021 | 10,000,000.00 | 9,684,400.00  | 9,993,355.47  | 0.125  | AA  | 0.184 | 410             | 08/15/2023 |
| 91282CCU3     | 7403          | U.S. Treasury |         | 09/15/2021 | 10,000,000.00 | 9,674,600.00  | 9,991,156.03  | 0.125  | AA  | 0.201 | 426             | 08/31/2023 |
| 91282CCN9     | 7406          | U.S. Treasury |         | 09/30/2021 | 10,000,000.00 | 9,700,000.00  | 9,987,084.27  | 0.125  | AA  | 0.245 | 395             | 07/31/2023 |
| 91282CAB7     | 7410          | U.S. Treasury |         | 10/13/2021 | 10,000,000.00 | 9,181,600.00  | 9,823,047.72  | 0.250  | AA  | 0.834 | 1,126           | 07/31/2025 |
| 91282CCL3     | 7411          | U.S. Treasury |         | 10/13/2021 | 10,000,000.00 | 9,485,200.00  | 9,960,657.93  | 0.375  | AA  | 0.570 | 745             | 07/15/2024 |
| 91282CCK5     | 7412          | U.S. Treasury |         | 10/13/2021 | 10,000,000.00 | 9,727,000.00  | 9,984,530.00  | 0.125  | AA  | 0.280 | 364             | 06/30/2023 |
| 912828ZW3     | 7416          | U.S. Treasury |         | 10/19/2021 | 10,000,000.00 | 9,207,000.00  | 9,807,044.27  | 0.250  | AA  | 0.905 | 1,095           | 06/30/2025 |
| 91282CAB7     | 7417          | U.S. Treasury |         | 10/19/2021 | 10,000,000.00 | 9,181,600.00  | 9,795,525.21  | 0.250  | AA  | 0.926 | 1,126           | 07/31/2025 |
| 912828ZU7     | 7418          | U.S. Treasury |         | 10/19/2021 | 10,000,000.00 | 9,745,700.00  | 9,991,648.78  | 0.250  | AA  | 0.338 | 349             | 06/15/2023 |
| 91282CAN1     | 7421          | U.S. Treasury |         | 11/04/2021 | 15,000,000.00 | 14,937,600.00 | 15,000,000.00 | 0.125  | AA  | 0.125 | 91              | 09/30/2022 |
| 91282CBD2     | 7422          | U.S. Treasury |         | 11/05/2021 | 10,000,000.00 | 9,880,500.00  | 9,997,622.85  | 0.125  | AA  | 0.173 | 183             | 12/31/2022 |
| 91282CCJ8     | 7424          | U.S. Treasury |         | 11/10/2021 | 15,000,000.00 | 13,770,150.00 | 14,900,961.68 | 0.875  | AA  | 1.044 | 1,460           | 06/30/2026 |
| 91282CCP4     | 7425          | U.S. Treasury |         | 11/10/2021 | 15,000,000.00 | 13,603,200.00 | 14,741,558.74 | 0.625  | AA  | 1.059 | 1,491           | 07/31/2026 |
| 912828ZY9     | 7426          | U.S. Treasury |         | 11/12/2021 | 10,000,000.00 | 9,712,100.00  | 9,970,147.93  | 0.125  | AA  | 0.413 | 379             | 07/15/2023 |
| 91282CCN9     | 7427          | U.S. Treasury |         | 11/12/2021 | 10,000,000.00 | 9,700,000.00  | 9,966,971.60  | 0.125  | AA  | 0.431 | 395             | 07/31/2023 |
| 91282CCK5     | 7428          | U.S. Treasury |         | 11/16/2021 | 10,000,000.00 | 9,727,000.00  | 9,972,091.79  | 0.125  | AA  | 0.406 | 364             | 06/30/2023 |
| 91282CCN9     | 7429          | U.S. Treasury |         | 11/16/2021 | 10,000,000.00 | 9,700,000.00  | 9,965,518.87  | 0.125  | AA  | 0.445 | 395             | 07/31/2023 |
| 91282CCL3     | 7432          | U.S. Treasury |         | 11/18/2021 | 10,000,000.00 | 9,485,200.00  | 9,924,395.94  | 0.375  | AA  | 0.750 | 745             | 07/15/2024 |

Portfolio SB99

AP

## County Pool 2021-2022 Portfolio Management Portfolio Details - Investments June 30, 2022

|                |                   |                   | Average        | Purchase   |                |                |                | Stated |     | YTM   | Days to         | Maturity   |
|----------------|-------------------|-------------------|----------------|------------|----------------|----------------|----------------|--------|-----|-------|-----------------|------------|
| CUSIP          | Investment #      | Issuer            | Balance        | Date       | Par Value      | Market Value   | Book Value     | Rate   | S&P | N     | <b>laturity</b> | Date       |
| Treasury Coup  | oon Securities    |                   |                |            |                |                |                |        |     |       |                 |            |
| 91282CCL3      | 7433              | U.S. Treasury     |                | 11/23/2021 | 20,000,000.00  | 18,970,400.00  | 19,819,057.64  | 0.375  | AA  | 0.824 | 745             | 07/15/2024 |
| 91282CAC5      | 7439              | U.S. Treasury     |                | 12/07/2021 | 20,000,000.00  | 19,983,400.00  | 19,999,801.38  | 0.125  | AA  | 0.137 | 30              | 07/31/2022 |
| 91282CAC5      | 7443              | U.S. Treasury     |                | 12/10/2021 | 15,000,000.00  | 14,987,550.00  | 14,999,547.35  | 0.125  | AA  | 0.162 | 30              | 07/31/2022 |
| 91282CAG6      | 7444              | U.S. Treasury     |                | 12/10/2021 | 15,000,000.00  | 14,964,150.00  | 14,997,698.42  | 0.125  | AA  | 0.217 | 61              | 08/31/2022 |
| 91282CCP4      | 7445              | U.S. Treasury     |                | 12/13/2021 | 20,000,000.00  | 18,137,600.00  | 19,516,427.96  | 0.625  | AA  | 1.236 | 1,491           | 07/31/2026 |
| 91282CCT6      | 7446              | U.S. Treasury     |                | 12/13/2021 | 20,000,000.00  | 18,919,600.00  | 19,786,321.72  | 0.375  | AA  | 0.885 | 776             | 08/15/2024 |
| 91282CCP4      | 7447              | U.S. Treasury     |                | 12/14/2021 | 20,000,000.00  | 18,137,600.00  | 19,550,604.66  | 0.625  | AA  | 1.192 | 1,491           | 07/31/2026 |
| 91282CCL3      | 7448              | U.S. Treasury     |                | 12/14/2021 | 10,000,000.00  | 9,485,200.00   | 9,906,283.10   | 0.375  | AA  | 0.840 | 745             | 07/15/2024 |
| 91282CCT6      | 7449              | U.S. Treasury     |                | 12/14/2021 | 10,000,000.00  | 9,459,800.00   | 9,899,891.03   | 0.375  | AA  | 0.852 | 776             | 08/15/2024 |
| 91282CAC5      | 7451              | U.S. Treasury     |                | 12/15/2021 | 15,000,000.00  | 14,987,550.00  | 14,999,691.61  | 0.125  | AA  | 0.150 | 30              | 07/31/2022 |
| 91282CAC5      | 7459              | U.S. Treasury     |                | 01/04/2022 | 10,000,000.00  | 9,991,700.00   | 9,999,380.26   | 0.125  | AA  | 0.200 | 30              | 07/31/2022 |
| 91282CAG6      | 7463              | U.S. Treasury     |                | 01/06/2022 | 15,000,000.00  | 14,964,150.00  | 14,997,285.40  | 0.125  | AA  | 0.234 | 61              | 08/31/2022 |
| 91282CCT6      | 7465              | U.S. Treasury     |                | 01/10/2022 | 10,000,000.00  | 9,459,800.00   | 9,854,832.54   | 0.375  | AA  | 1.069 | 776             | 08/15/2024 |
| 91282CCP4      | 7466              | U.S. Treasury     |                | 01/10/2022 | 10,000,000.00  | 9,068,800.00   | 9,662,384.43   | 0.625  | AA  | 1.483 | 1,491           | 07/31/2026 |
| 91282CAB7      | 7467              | U.S. Treasury     |                | 01/10/2022 | 10,000,000.00  | 9,181,600.00   | 9,680,113.64   | 0.250  | AA  | 1.314 | 1,126           | 07/31/2025 |
| 91282CCP4      | 7468              | U.S. Treasury     |                | 01/19/2022 | 10,000,000.00  | 9,068,800.00   | 9,614,418.41   | 0.625  | AA  | 1.607 | 1,491           | 07/31/2026 |
| 9128282A7      | 7469              | U.S. Treasury     |                | 01/19/2022 | 10,000,000.00  | 9,391,400.00   | 9,960,522.77   | 1.500  | AA  | 1.600 | 1,506           | 08/15/2026 |
| 91282CCL3      | 7473              | U.S. Treasury     |                | 02/17/2022 | 10,000,000.00  | 9,485,200.00   | 9,743,085.18   | 0.375  | AA  | 1.664 | 745             | 07/15/2024 |
| 91282CDS7      | 7486              | U.S. Treasury     |                | 03/31/2022 | 20,000,000.00  | 19,073,400.00  | 19,348,858.35  | 1.125  | AA  | 2.458 | 929             | 01/15/2025 |
| 91282CDS7      | 7487              | U.S. Treasury     |                | 03/31/2022 | 20,000,000.00  | 19,073,400.00  | 19,348,858.35  | 1.125  | AA  | 2.458 | 929             | 01/15/2025 |
| 912828ZY9      | 7489              | U.S. Treasury     |                | 04/07/2022 | 20,000,000.00  | 19,424,200.00  | 19,592,871.09  | 0.125  | AA  | 2.119 | 379             | 07/15/2023 |
| 912828R36      | 7492              | U.S. Treasury     |                | 04/08/2022 | 10,000,000.00  | 9,477,000.00   | 9,583,345.50   | 1.625  | AA  | 2.771 | 1,414           | 05/15/2026 |
| 91282CAB7      | 7494              | U.S. Treasury     |                | 04/08/2022 | 10,000,000.00  | 9,181,600.00   | 9,267,896.44   | 0.250  | AA  | 2.749 | 1,126           | 07/31/2025 |
| 912828Y87      | 7496              | U.S. Treasury     |                | 04/11/2022 | 10,000,000.00  | 9,749,200.00   | 9,827,006.94   | 1.750  | AA  | 2.610 | 761             | 07/31/2024 |
| 912828ZY9      | 7501              | U.S. Treasury     |                | 04/13/2022 | 20,000,000.00  | 19,424,200.00  | 19,614,690.23  | 0.125  | AA  | 2.010 | 379             | 07/15/2023 |
|                | Sub               | total and Average | 734,728,830.12 |            | 750,000,000.00 | 716,195,600.00 | 741,556,063.80 | _      |     | 0.878 | 698             |            |
| Treasury Disco | ounts -Amortizing |                   |                |            |                |                |                |        |     |       |                 |            |
| 912796L64      | 7399              | U.S. Treasury     |                | 08/30/2021 | 10,000,000.00  | 9,985,300.00   | 9,999,316.67   | 0.060  | AA  | 0.061 | 41              | 08/11/2022 |
| 912796K57      | 7434              | U.S. Treasury     |                | 11/29/2021 | 10,000,000.00  | 9,996,200.00   | 9,999,656.94   | 0.095  | AA  | 0.096 |                 | 07/14/2022 |
| 912796L64      | 7450              | U.S. Treasury     |                | 12/15/2021 | 15,000,000.00  | 14,977,950.00  | 14,997,608.33  | 0.140  | AA  | 0.142 |                 | 08/11/2022 |
| 912796K57      | 7453              | U.S. Treasury     |                | 12/17/2021 | 15,000,000.00  | 14,994,300.00  | 14,999,404.17  | 0.110  | AA  | 0.112 |                 | 07/14/2022 |
| 912796L64      | 7458              | U.S. Treasury     |                | 01/04/2022 | 20,000,000.00  | 19,970,600.00  | 19,995,831.67  | 0.183  | AA  | 0.186 |                 | 08/11/2022 |
| 912796R68      | 7462              | U.S. Treasury     |                | 01/06/2022 | 15,000,000.00  | 14,998,200.00  | 14,999,475.00  | 0.210  | AA  | 0.213 |                 | 07/07/2022 |
| 912796M89      | 7464              | U.S. Treasury     |                | 01/06/2022 | 15,000,000.00  | 14,929,650.00  | 14,989,693.75  | 0.255  | AA  | 0.259 |                 | 10/06/2022 |
| 912796S42      | 7479              | U.S. Treasury     |                | 03/28/2022 | 10,000,000.00  | 9,994,400.00   | 9,996,527.78   | 0.625  | AA  | 0.635 |                 | 07/21/2022 |
|                | -                 |                   |                |            | -,,            | -,,,           | -,,-           |        |     |       | -               |            |

Portfolio SB99

AP

## County Pool 2021-2022 Portfolio Management Portfolio Details - Investments June 30, 2022

| CUSIP          | Investment #      | Issuer                 | Average<br>Balance | Purchase<br>Date | Par Value      | Market Value   | Book Value     | Stated<br>Rate | S&P |       | Days to | Maturity<br>Date |
|----------------|-------------------|------------------------|--------------------|------------------|----------------|----------------|----------------|----------------|-----|-------|---------|------------------|
| Treasury Disco | unts -Amortizing  |                        |                    |                  |                |                |                |                |     |       |         |                  |
| 912796S67      | 7480              | U.S. Treasury          |                    | 03/28/2022       | 10,000,000.00  | 9,988,800.00   | 9,993,294.44   | 0.710          | AA  | 0.722 | 34      | 08/04/2022       |
| 912796S42      | 7482              | U.S. Treasury          |                    | 03/31/2022       | 10,000,000.00  | 9,994,400.00   | 9,996,471.43   | 0.635          | AA  | 0.645 | 20      | 07/21/2022       |
| 912796S67      | 7483              | U.S. Treasury          |                    | 03/31/2022       | 10,000,000.00  | 9,988,800.00   | 9,992,727.78   | 0.770          | AA  | 0.783 | 34      | 08/04/2022       |
| 912796S67      | 7484              | U.S. Treasury          |                    | 03/31/2022       | 10,000,000.00  | 9,988,800.00   | 9,992,680.56   | 0.775          | AA  | 0.788 | 34      | 08/04/2022       |
| 912796S67      | 7485              | U.S. Treasury          |                    | 03/31/2022       | 10,000,000.00  | 9,988,800.00   | 9,992,756.11   | 0.767          | AA  | 0.780 | 34      | 08/04/2022       |
| 912796U49      | 7491              | U.S. Treasury          |                    | 04/08/2022       | 10,000,000.00  | 9,966,600.00   | 9,979,731.75   | 0.960          | AA  | 0.978 | 76      | 09/15/2022       |
| 912796N96      | 7503              | U.S. Treasury          |                    | 04/13/2022       | 10,000,000.00  | 9,931,200.00   | 9,960,937.50   | 1.125          | AA  | 1.147 | 125     | 11/03/2022       |
|                | Subt              | otal and Average       | 242,691,082.02     | _                | 180,000,000.00 | 179,694,000.00 | 179,886,113.88 | =              |     | 0.449 | 42      |                  |
| Federal Agency | Coupon - Callable | ie                     |                    |                  |                |                |                |                |     |       |         |                  |
|                | •                 |                        | m le               | 00/24/2020       | F 000 000 00   | 4 642 050 00   | F 000 000 00   | 0.500          | ^ ^ | 0.500 | 1 170   | 00/00/0005       |
| 3133EMAU6      | 7208              | Federal Farm Credit Ba |                    | 09/24/2020       | 5,000,000.00   | 4,612,050.00   | 5,000,000.00   | 0.500          | AA  | 0.500 | ,       | 09/22/2025       |
| 3133EMAM4      | 7211              | Federal Farm Credit Ba |                    | 09/29/2020       | 5,000,000.00   | 4,830,350.00   | 5,000,000.00   | 0.250          | AA  | 0.250 |         | 09/21/2023       |
| 3133EMAB8      | 7212              | Federal Farm Credit Ba |                    | 09/29/2020       | 5,000,000.00   | 4,753,500.00   | 5,000,000.00   | 0.390          | AA  | 0.390 |         | 06/17/2024       |
| 3133EMCU4      | 7220              | Federal Farm Credit Ba |                    | 10/14/2020       | 10,000,000.00  | 9,944,400.00   | 9,999,290.68   | 0.190          | AA  | 0.215 |         | 10/13/2022       |
| 3133EMCY6      | 7221              | Federal Farm Credit Ba |                    | 10/15/2020       | 10,000,000.00  | 9,424,700.00   | 10,000,000.00  | 0.430          | AA  | 0.430 |         | 10/15/2024       |
| 3133EMDM1      | 7229              | Federal Farm Credit Ba |                    | 10/20/2020       | 10,000,000.00  | 9,683,800.00   | 10,000,000.00  | 0.270          | AA  | 0.270 |         | 10/20/2023       |
| 3133EMER9      | 7237              | Federal Farm Credit Ba |                    | 10/28/2020       | 10,000,000.00  | 9,326,000.00   | 9,995,457.82   | 0.470          | AA  | 0.488 |         | 01/27/2025       |
| 3133EMHL9      | 7256              | Federal Farm Credit Ba |                    | 12/01/2020       | 5,000,000.00   | 4,814,250.00   | 4,998,584.80   | 0.310          | AA  | 0.330 |         | 11/30/2023       |
| 3133EMKG6      | 7269              | Federal Farm Credit Ba |                    | 12/17/2020       | 10,000,000.00  | 9,747,000.00   | 10,000,000.00  | 0.200          | AA  | 0.200 |         | 06/15/2023       |
| 3133EMKH4      | 7270              | Federal Farm Credit Ba |                    | 12/17/2020       | 10,000,000.00  | 9,904,100.00   | 10,000,000.00  | 0.160          | AA  | 0.160 |         | 12/15/2022       |
| 3133EMLR1      | 7277              | Federal Farm Credit Ba |                    | 12/23/2020       | 5,000,000.00   | 4,562,750.00   | 5,000,000.00   | 0.500          | AA  | 0.500 | ,       | 12/23/2025       |
| 3133EMLQ3      | 7278              | Federal Farm Credit Ba |                    | 12/23/2020       | 10,000,000.00  | 9,363,200.00   | 10,000,000.00  | 0.330          | AA  | 0.330 |         | 12/23/2024       |
| 3133EMLP5      | 7284              | Federal Farm Credit Ba |                    | 12/29/2020       | 10,000,000.00  | 9,311,600.00   | 9,998,133.89   | 0.320          | AA  | 0.328 |         | 12/23/2024       |
| 3133EMMN9      | 7287              | Federal Farm Credit Ba |                    | 01/11/2021       | 10,000,000.00  | 9,580,400.00   | 9,992,870.37   | 0.190          | AA  | 0.237 |         | 01/11/2024       |
| 3133EMMN9      | 7288              | Federal Farm Credit Ba |                    | 01/20/2021       | 5,000,000.00   | 4,790,200.00   | 4,997,432.31   | 0.190          | AA  | 0.224 |         | 01/11/2024       |
| 3133EMMQ2      | 7289              | Federal Farm Credit Ba |                    | 01/20/2021       | 5,000,000.00   | 4,689,300.00   | 4,996,817.86   | 0.300          | AA  | 0.325 |         | 01/13/2025       |
| 3133EMPU0      | 7299              | Federal Farm Credit Ba |                    | 02/05/2021       | 10,000,000.00  | 9,118,400.00   | 9,989,219.01   | 0.500          | AA  | 0.530 | ,       | 02/04/2026       |
| 3133EMQK1      | 7300              | Federal Farm Credit Ba |                    | 02/10/2021       | 5,000,000.00   | 4,835,050.00   | 4,998,891.67   | 0.150          | AA  | 0.170 |         | 08/10/2023       |
| 3133EMQG0      | 7301              | Federal Farm Credit Ba |                    | 02/10/2021       | 10,000,000.00  | 9,299,200.00   | 9,996,739.58   | 0.320          | AA  | 0.333 |         | 02/10/2025       |
| 3133EMSK9      | 7305              | Federal Farm Credit Ba |                    | 03/02/2021       | 10,000,000.00  | 9,208,600.00   | 9,968,809.72   | 0.840          | AA  | 0.927 | ,       | 03/02/2026       |
| 3133EMSC7      | 7306              | Federal Farm Credit Ba |                    | 03/03/2021       | 10,000,000.00  | 9,323,100.00   | 9,966,597.22   | 0.480          | AA  | 0.607 |         | 03/03/2025       |
| 3133EMVD1      | 7322              | Federal Farm Credit Ba |                    | 04/05/2021       | 10,000,000.00  | 9,543,100.00   | 9,994,129.63   | 0.330          | AA  | 0.364 |         | 04/05/2024       |
| 3133EMVN9      | 7328              | Federal Farm Credit Ba |                    | 04/12/2021       | 12,000,000.00  | 11,623,440.00  | 11,996,926.67  | 0.250          | AA  | 0.270 |         | 10/12/2023       |
| 3133EMVS8      | 7330              | Federal Farm Credit Ba |                    | 04/14/2021       | 10,000,000.00  | 9,364,100.00   | 10,000,000.00  | 0.690          | AA  | 0.690 | ,       | 04/14/2025       |
| 3133EMWH1      | 7337              | Federal Farm Credit Ba |                    | 04/21/2021       | 10,000,000.00  | 9,335,500.00   | 10,000,000.00  | 0.710          | AA  | 0.710 | ,       | 04/21/2025       |
| 3133EMXB3      | 7339              | Federal Farm Credit Ba | nk                 | 04/22/2021       | 10,000,000.00  | 9,524,500.00   | 9,995,479.17   | 0.340          | AA  | 0.365 | 661     | 04/22/2024       |

Portfolio SB99

AP

## County Pool 2021-2022 Portfolio Management Portfolio Details - Investments June 30, 2022

| Federal Agency C<br>3133EMZT2 | Investment #<br>Coupon - Callable | Issuer                   | Balance | Date       | Par Value     | Market Value  | Book Value    | Rate  | S&P   | N     | <b>Naturity</b> | Maturity   |
|-------------------------------|-----------------------------------|--------------------------|---------|------------|---------------|---------------|---------------|-------|-------|-------|-----------------|------------|
|                               | Coupon - Callable                 | •                        |         |            |               |               |               | Rate  | - Oui |       |                 | Date       |
| 3133EMZT2                     |                                   | 5                        |         |            |               |               |               |       |       |       |                 |            |
|                               | 7354                              | Federal Farm Credit Bank |         | 05/19/2021 | 10,000,000.00 | 9,313,000.00  | 10,000,000.00 | 0.680 | AA    | 0.680 | 1,053           | 05/19/2025 |
| 3133EME40                     | 7362                              | Federal Farm Credit Bank |         | 06/11/2021 | 10,000,000.00 | 9,507,100.00  | 10,000,000.00 | 0.330 | AA    | 0.330 | 703             | 06/03/2024 |
| 3133EMH47                     | 7363                              | Federal Farm Credit Bank |         | 06/16/2021 | 10,000,000.00 | 9,297,200.00  | 10,000,000.00 | 0.600 | AA    | 0.600 | 1,081           | 06/16/2025 |
| 3133EMH21                     | 7374                              | Federal Farm Credit Bank |         | 06/29/2021 | 10,000,000.00 | 9,209,000.00  | 9,992,026.88  | 0.900 | AA    | 0.921 | 1,445           | 06/15/2026 |
| 3133EM2C5                     | 7392                              | Federal Farm Credit Bank |         | 08/19/2021 | 10,000,000.00 | 9,120,400.00  | 9,975,226.13  | 0.710 | AA    | 0.772 | 1,501           | 08/10/2026 |
| 3133ENHV5                     | 7457                              | Federal Farm Credit Bank |         | 12/22/2021 | 15,000,000.00 | 14,155,650.00 | 15,000,000.00 | 1.390 | AA    | 1.390 | 1,452           | 06/22/2026 |
| 3130AJRE1                     | 7143                              | Federal Home Loan Bank   |         | 06/24/2020 | 1,736,111.11  | 1,630,190.97  | 1,736,111.11  | 0.750 | AA    | 0.750 | 1,089           | 06/24/2025 |
| 3130AJRP6                     | 7153                              | Federal Home Loan Bank   |         | 07/01/2020 | 10,000,000.00 | 9,278,700.00  | 9,997,001.11  | 0.680 | AA    | 0.690 | 1,095           | 06/30/2025 |
| 3130AJZ36                     | 7185                              | Federal Home Loan Bank   |         | 08/27/2020 | 10,000,000.00 | 9,212,100.00  | 9,995,266.67  | 0.600 | AA    | 0.615 | 1,153           | 08/27/2025 |
| 3130AK6H4                     | 7201                              | Federal Home Loan Bank   |         | 09/22/2020 | 10,000,000.00 | 9,188,800.00  | 9,992,905.00  | 0.500 | AA    | 0.522 | 1,179           | 09/22/2025 |
| 3130AK6H4                     | 7202                              | Federal Home Loan Bank   |         | 09/22/2020 | 5,000,000.00  | 4,594,400.00  | 4,997,581.25  | 0.500 | AA    | 0.515 | 1,179           | 09/22/2025 |
| 3130AKKP0                     | 7275                              | Federal Home Loan Bank   |         | 12/22/2020 | 10,000,000.00 | 9,586,800.00  | 9,995,083.33  | 0.190 | AA    | 0.223 | 539             | 12/22/2023 |
| 3130AKKP0                     | 7279                              | Federal Home Loan Bank   |         | 12/24/2020 | 10,000,000.00 | 9,586,800.00  | 9,994,089.05  | 0.190 | AA    | 0.230 | 539             | 12/22/2023 |
| 3130AKM29                     | 7293                              | Federal Home Loan Bank   |         | 01/25/2021 | 10,000,000.00 | 9,278,800.00  | 9,993,204.97  | 0.400 | AA    | 0.423 | 1,110           | 07/15/2025 |
| 3130AKTT3                     | 7296                              | Federal Home Loan Bank   |         | 01/29/2021 | 5,000,000.00  | 4,620,150.00  | 5,000,000.00  | 0.400 | AA    | 0.380 | 1,308           | 01/29/2026 |
| 3130AKMR4                     | 7297                              | Federal Home Loan Bank   |         | 02/03/2021 | 5,000,000.00  | 4,692,300.00  | 4,998,071.73  | 0.330 | AA    | 0.345 | 929             | 01/15/2025 |
| 3130AL2G8                     | 7303                              | Federal Home Loan Bank   |         | 02/26/2021 | 10,000,000.00 | 9,182,300.00  | 9,934,358.26  | 0.600 | AA    | 0.785 | 1,328           | 02/18/2026 |
| 3130ALDJ0                     | 7304                              | Federal Home Loan Bank   |         | 02/26/2021 | 3,000,000.00  | 2,827,620.00  | 2,992,619.05  | 0.330 | AA    | 0.445 | 787             | 08/26/2024 |
| 3130ALGR9                     | 7309                              | Federal Home Loan Bank   |         | 03/09/2021 | 5,000,000.00  | 4,641,400.00  | 4,990,801.62  | 0.850 | AA    | 0.902 | 1,336           | 02/26/2026 |
| 3130ALU93                     | 7315                              | Federal Home Loan Bank   |         | 03/30/2021 | 10,000,000.00 | 9,334,900.00  | 10,000,000.00 | 0.750 | AA    | 0.750 | 1,095           | 06/30/2025 |
| 3130ALV84                     | 7316                              | Federal Home Loan Bank   |         | 03/30/2021 | 10,000,000.00 | 9,332,300.00  | 10,000,000.00 | 0.550 | AA    | 0.898 | 1,368           | 03/30/2026 |
| 3130ALTT1                     | 7317                              | Federal Home Loan Bank   |         | 03/30/2021 | 8,500,000.00  | 7,920,045.00  | 8,500,000.00  | 1.010 | AA    | 1.010 | 1,368           | 03/30/2026 |
| 3130ALTH7                     | 7318                              | Federal Home Loan Bank   |         | 03/30/2021 | 10,000,000.00 | 9,421,600.00  | 10,000,000.00 | 0.510 | AA    | 0.510 | 822             | 09/30/2024 |
| 3130ALUG7                     | 7319                              | Federal Home Loan Bank   |         | 03/31/2021 | 10,000,000.00 | 9,453,200.00  | 10,000,000.00 | 0.500 | AA    | 0.500 | 822             | 09/30/2024 |
| 3130ALUD4                     | 7320                              | Federal Home Loan Bank   |         | 03/31/2021 | 11,000,000.00 | 10,505,220.00 | 10,999,002.76 | 0.375 | AA    | 0.380 | 699             | 05/30/2024 |
| 3130ALU85                     | 7326                              | Federal Home Loan Bank   |         | 04/08/2021 | 10,000,000.00 | 9,314,400.00  | 9,998,494.42  | 1.000 | AA    | 1.004 | 1,368           | 03/30/2026 |
| 3130ALTS3                     | 7327                              | Federal Home Loan Bank   |         | 04/08/2021 | 6,000,000.00  | 5,752,860.00  | 5,997,363.08  | 0.350 | AA    | 0.375 | 636             | 03/28/2024 |
| 3130ALU85                     | 7332                              | Federal Home Loan Bank   |         | 04/15/2021 | 5,000,000.00  | 4,657,200.00  | 5,000,000.00  | 1.000 | AA    | 1.000 | 1,368           | 03/30/2026 |
| 3130ALU85                     | 7336                              | Federal Home Loan Bank   |         | 04/19/2021 | 9,000,000.00  | 8,382,960.00  | 9,000,000.00  | 1.000 | AA    | 1.000 | 1,368           | 03/30/2026 |
| 3130ALYX6                     | 7338                              | Federal Home Loan Bank   |         | 04/21/2021 | 10,000,000.00 | 9,381,700.00  | 10,000,000.00 | 0.750 | AA    | 0.750 | 1,025           | 04/21/2025 |
| 3130AM7K2                     | 7344                              | Federal Home Loan Bank   |         | 04/30/2021 | 10,000,000.00 | 9,328,500.00  | 10,000,000.00 | 0.750 | AA    | 0.997 | 1,399           | 04/30/2026 |
| 3130AMAM4                     | 7345                              | Federal Home Loan Bank   |         | 04/30/2021 | 5,000,000.00  | 4,688,350.00  | 4,997,127.08  | 0.500 | AA    | 1.036 | 1,399           | 04/30/2026 |
| 3130AME24                     | 7348                              | Federal Home Loan Bank   |         | 05/03/2021 | 10,000,000.00 | 9,570,600.00  | 10,000,000.00 | 0.390 | AA    | 0.390 | 672             | 05/03/2024 |
| 3130AMJ29                     | 7355                              | Federal Home Loan Bank   |         | 05/25/2021 | 4,500,000.00  | 4,177,530.00  | 4,500,000.00  | 0.850 | AA    | 0.850 | 1,335           | 02/25/2026 |
| 3130AMLL4                     | 7357                              | Federal Home Loan Bank   |         | 05/26/2021 | 8,000,000.00  | 7,413,920.00  | 8,000,000.00  | 0.950 | AA    | 0.950 | 1,425           | 05/26/2026 |
| 3130AN3K4                     | 7382                              | Federal Home Loan Bank   |         | 07/07/2021 | 5,000,000.00  | 4,636,450.00  | 5,000,000.00  | 1.030 | AA    | 1.030 | 1,467           | 07/07/2026 |

Portfolio SB99

AP

# County Pool 2021-2022 Portfolio Management Portfolio Details - Investments June 30, 2022

| CUSIP          | Investment # | Issuer                    | Average        | Purchase<br>Date | Par Value      | Market Value   | Book Value     | Stated | S&P |       | Days to  | Maturity   |
|----------------|--------------|---------------------------|----------------|------------------|----------------|----------------|----------------|--------|-----|-------|----------|------------|
| Federal Agency |              |                           | Balance        | Date             | T di Valdo     | market value   | Dook value     | Rate   | Jar | N     | iaturity | Date       |
| 3130ANFS4      | 7384         | Federal Home Loan Bank    | r              | 08/04/2021       | 10,000,000.00  | 9,436,800.00   | 10,000,000.00  | 0.500  | AA  | 0.500 | 857      | 11/04/2024 |
| 3130ANKM1      | 7400         | Federal Home Loan Bank    |                | 09/07/2021       | 7,000,000.00   | 6,509,930.00   | 7,000,000.00   | 0.600  | AA  | 0.600 |          | 05/28/2025 |
| 3130ANVQ0      | 7404         | Federal Home Loan Bank    |                | 09/16/2021       | 11,000,000.00  | 10,254,200.00  | 11,000,000.00  | 0.900  | AA  | 0.900 | ,        | 03/16/2026 |
| 3130APGT6      | 7423         | Federal Home Loan Bank    |                | 11/09/2021       | 10,000,000.00  | 9,201,000.00   | 9,978,242.03   | 1.150  | AA  | 1.202 | ,        | 10/28/2026 |
| 3130APUB9      | 7440         | Federal Home Loan Bank    |                | 12/08/2021       | 1,800,000.00   | 1,728,522.00   | 1,798,592.90   | 0.750  | AA  | 0.789 | ,        | 07/08/2024 |
| 3130APUB9      | 7441         | Federal Home Loan Bank    |                | 12/08/2021       | 3,200,000.00   | 3,072,928.00   | 3,192,495.48   | 0.750  | AA  | 0.868 |          | 07/08/2024 |
| 3130APUB9      | 7442         | Federal Home Loan Bank    |                | 12/08/2021       | 15,000,000.00  | 14,404,350.00  | 14,991,205.65  | 0.750  | AA  | 0.779 |          | 07/08/2024 |
| 3130AQCU5      | 7454         | Federal Home Loan Bank    |                | 12/17/2021       | 15,000,000.00  | 14,104,800.00  | 15,000,000.00  | 1.350  | AA  | 1.350 |          | 08/17/2026 |
| 3130AQCT8      | 7455         | Federal Home Loan Bank    |                | 12/17/2021       | 15,000,000.00  | 14,155,800.00  | 15,000,000.00  | 1.330  | AA  | 1.330 | ,        | 07/17/2026 |
| 3130AQCV3      | 7456         | Federal Home Loan Bank    |                | 12/22/2021       | 15,000,000.00  | 14,523,900.00  | 15,000,000.00  | 0.710  | AA  | 0.710 | ,        | 01/22/2024 |
| 3130AQHZ9      | 7470         | Federal Home Loan Bank    | (              | 01/25/2022       | 10,000,000.00  | 9,413,600.00   | 10,000,000.00  | 1.540  | AA  | 1.540 |          | 01/25/2027 |
| 3130AQLH4      | 7471         | Federal Home Loan Bank    |                | 01/27/2022       | 15,000,000.00  | 14,251,800.00  | 15,000,000.00  | 1.450  | AA  | 1.450 | ,        | 01/27/2026 |
| 3130AQWC3      | 7475         | Federal Home Loan Bank    | (              | 02/28/2022       | 10,000,000.00  | 9,567,800.00   | 10,000,000.00  | 2.050  | AA  | 2.050 |          | 02/24/2027 |
| 3130ARJ51      | 7504         | Federal Home Loan Bank    | (              | 04/22/2022       | 10,000,000.00  | 9,887,700.00   | 10,000,000.00  | 3.000  | AA  | 3.001 | 1,482    | 07/22/2026 |
| 3134GVB31      | 7128         | Federal Home Loan Mort    | gage Co.       | 06/08/2020       | 5,000,000.00   | 4,658,550.00   | 4,992,922.51   | 0.750  | AA  | 0.800 | 1,062    | 05/28/2025 |
| 3134GVR34      | 7135         | Federal Home Loan Mort    |                | 06/19/2020       | 7,200,000.00   | 6,863,904.00   | 7,200,000.00   | 0.500  | AA  | 0.500 | 717      | 06/17/2024 |
| 3134GWCM6      | 7171         | Federal Home Loan Mort    | gage Co.       | 07/24/2020       | 2,500,000.00   | 2,402,150.00   | 2,500,000.00   | 0.420  | AA  | 0.420 | 572      | 01/24/2024 |
| 3134GWUP9      | 7209         | Federal Home Loan Mort    | gage Co.       | 09/24/2020       | 5,000,000.00   | 4,648,150.00   | 5,000,000.00   | 0.450  | AA  | 0.450 | 997      | 03/24/2025 |
| 3134GWX35      | 7213         | Federal Home Loan Mort    | gage Co.       | 09/29/2020       | 5,000,000.00   | 4,640,250.00   | 5,000,000.00   | 0.450  | AA  | 0.450 | 1,001    | 03/28/2025 |
| 3134GWXM3      | 7217         | Federal Home Loan Mort    | gage Co.       | 09/30/2020       | 5,000,000.00   | 4,632,050.00   | 5,000,000.00   | 0.510  | AA  | 0.510 | 1,125    | 07/30/2025 |
| 3134GWVJ2      | 7219         | Federal Home Loan Mort    | gage Co.       | 10/05/2020       | 10,000,000.00  | 9,434,300.00   | 10,000,000.00  | 0.400  | AA  | 0.400 | 822      | 09/30/2024 |
| 3134GW3W4      | 7238         | Federal Home Loan Mort    | gage Co.       | 10/28/2020       | 10,000,000.00  | 9,417,700.00   | 10,000,000.00  | 0.410  | AA  | 0.410 | 850      | 10/28/2024 |
| 3134GXCH5      | 7249         | Federal Home Loan Mort    | gage Co.       | 11/25/2020       | 10,000,000.00  | 9,256,600.00   | 10,000,000.00  | 0.600  | AA  | 0.600 | 1,243    | 11/25/2025 |
| 3134GXBM5      | 7257         | Federal Home Loan Mort    | gage Co.       | 12/02/2020       | 5,000,000.00   | 4,583,450.00   | 4,998,299.16   | 0.600  | AA  | 0.610 | 1,230    | 11/12/2025 |
| 3134GXDL5      | 7263         | Federal Home Loan Mort    | gage Co.       | 12/10/2020       | 10,250,000.00  | 9,745,290.00   | 10,250,000.00  | 0.350  | AA  | 0.350 | 710      | 06/10/2024 |
| 3136G4XV0      | 7149         | Federal Nat'l Mtg. Assoc. |                | 06/30/2020       | 5,000,000.00   | 4,666,600.00   | 5,000,000.00   | 0.730  | AA  | 0.730 | 1,095    | 06/30/2025 |
| 3136G4YR8      | 7160         | Federal Nat'l Mtg. Assoc. |                | 07/14/2020       | 6,475,000.00   | 6,031,980.50   | 6,474,606.82   | 0.700  | AA  | 0.702 | 1,109    | 07/14/2025 |
| 3136G4Q48      | 7181         | Federal Nat'l Mtg. Assoc. |                | 08/19/2020       | 10,000,000.00  | 9,267,900.00   | 9,993,733.33   | 0.600  | AA  | 0.620 | 1,145    | 08/19/2025 |
| 3135G06A6      | 7228         | Federal Nat'l Mtg. Assoc. |                | 10/20/2020       | 10,000,000.00  | 9,221,400.00   | 10,000,000.00  | 0.580  | AA  | 0.580 | 1,207    | 10/20/2025 |
| 3135GA3X7      | 7242         | Federal Nat'l Mtg. Assoc. |                | 11/17/2020       | 10,000,000.00  | 9,198,900.00   | 10,000,000.00  | 0.570  | AA  | 0.570 | 1,235    | 11/17/2025 |
| 3135GA3C3      | 7243         | Federal Nat'l Mtg. Assoc. |                | 11/17/2020       | 10,000,000.00  | 9,524,600.00   | 9,996,780.95   | 0.350  | AA  | 0.367 | 686      | 05/17/2024 |
| 3135GA4P3      | 7244         | Federal Nat'l Mtg. Assoc. |                | 11/18/2020       | 10,000,000.00  | 9,225,100.00   | 10,000,000.00  | 0.650  | AA  | 0.650 | 1,236    | 11/18/2025 |
| 3135G06E8      | 7245         | Federal Nat'l Mtg. Assoc. |                | 11/18/2020       | 10,000,000.00  | 9,379,600.00   | 9,996,429.17   | 0.420  | AA  | 0.435 | 871      | 11/18/2024 |
| 3135GAC90      | 7292         | Federal Nat'l Mtg. Assoc. |                | 01/25/2021       | 10,000,000.00  | 9,466,300.00   | 9,998,532.00   | 0.250  | AA  | 0.257 | 745      | 07/15/2024 |
|                | Su           | btotal and Average        | 825,500,840.00 | -                | 828,161,111.11 | 779,484,940.47 | 827,823,553.90 | -      |     | 0.681 | 1,016    |            |

Portfolio SB99

AP

## County Pool 2021-2022 Portfolio Management Portfolio Details - Investments June 30, 2022

Page 8

|       |              | _             | Average          | Purchase |                  |                  |                  | Stated |     | YTM Days to |  |
|-------|--------------|---------------|------------------|----------|------------------|------------------|------------------|--------|-----|-------------|--|
| CUSIP | Investment # | Issuer        | Balance          | Date     | Par Value        | Market Value     | Book Value       | Rate   | S&P | Maturity    |  |
|       | Tota         | I and Average | 2,290,268,954.96 |          | 2,305,228,505.32 | 2,212,850,024.68 | 2,293,280,553.32 |        |     | 0.754 664   |  |

#### County Pool 2021-2022 Portfolio Management Portfolio Details - Cash June 30, 2022

| ugco |
|------|
|------|

| CUSIP | Investment # Issu       | Average<br>er Balance | Purchase<br>Date | Par Value        | Market Value     | Book Value       | Stated<br>Rate | S&P | YTM Days<br>Maturi |    |
|-------|-------------------------|-----------------------|------------------|------------------|------------------|------------------|----------------|-----|--------------------|----|
|       | Average Bala            | nnce 0.00             |                  |                  |                  |                  |                |     |                    | 0  |
|       | Total Cash and Investme | ents 2,290,268,954.96 |                  | 2,305,228,505.32 | 2,212,850,024.68 | 2,293,280,553.32 |                |     | 0.754 6            | 64 |



### County Pool 2021-2022 Maturity Report Sorted by Maturity Date

Amounts due during April 1, 2022 - June 30, 2022

|           |              |  | Sec.             |                | Maturity    | Purchase   | Rate     | Book Value     |            | Maturity       | Net        |
|-----------|--------------|--|------------------|----------------|-------------|------------|----------|----------------|------------|----------------|------------|
| CUSIP     | Investment # | Fund <sub>Type</sub> Issuer Par Value Date Date at Mat |                  | Maturity       | at Maturity | Interest   | Proceeds | Income         |            |                |            |
| 3134GBP55 | 6622         | 1  | FAC FHLMC        | 5,000,000.00   | 04/26/2022  | 12/20/2017 | 2.000    | 5,000,000.00   | 50,000.00  | 5,050,000.00   | 50,000.00  |
| 3133EMXN7 | 7342         | 1  | FAC FFCB         | 5,000,000.00   | 04/27/2022  | 04/27/2021 | 0.060    | 5,000,000.00   | 1,500.00   | 5,001,500.00   | 1,500.00   |
| 912796P37 | 7461         | 1  | ATD USTR         | 15,000,000.00  | 04/28/2022  | 01/06/2022 | 0.075    | 15,000,000.00  | 0.00       | 15,000,000.00  | 0.00       |
| 912796U72 | 7478         | 1  | ATD USTR         | 10,000,000.00  | 05/03/2022  | 03/22/2022 | 0.200    | 10,000,000.00  | 0.00       | 10,000,000.00  | 0.00       |
| 912796P45 | 7430         | 1  | ATD USTR         | 10,000,000.00  | 05/05/2022  | 11/17/2021 | 0.048    | 10,000,000.00  | 0.00       | 10,000,000.00  | 0.00       |
| 3133ELYR9 | 7118         | 1  | FAC FFCB         | 5,000,000.00   | 05/06/2022  | 05/06/2020 | 0.250    | 5,000,000.00   | 6,250.00   | 5,006,250.00   | 6,250.00   |
| 313313WS3 | 7358         | 1  | AFD FFCBDN       | 10,000,000.00  | 05/12/2022  | 05/26/2021 | 0.040    | 10,000,000.00  | 0.00       | 10,000,000.00  | 0.00       |
| 912796Q36 | 7435         | 1  | ATD USTR         | 20,000,000.00  | 05/26/2022  | 11/29/2021 | 0.090    | 20,000,000.00  | 0.00       | 20,000,000.00  | 0.00       |
| 912796Q36 | 7452         | 1  | ATD USTR         | 10,000,000.00  | 05/26/2022  | 12/15/2021 | 0.085    | 10,000,000.00  | 0.00       | 10,000,000.00  | 0.00       |
| 3133EKZY5 | 6939         | 1  | FAC FFCB         | 5,000,000.00   | 06/01/2022  | 09/12/2019 | 1.550    | 5,000,000.00   | 38,750.00  | 5,038,750.00   | 38,750.00  |
| 912796V89 | 7472         | 1  | ATD USTR         | 10,000,000.00  | 06/07/2022  | 02/10/2022 | 0.380    | 10,000,000.00  | 0.00       | 10,000,000.00  | 0.00       |
| 313385XW1 | 7370         | 1  | AFD FHDN         | 15,000,000.00  | 06/09/2022  | 06/25/2021 | 0.030    | 15,000,000.00  | 0.00       | 15,000,000.00  | 0.00       |
| 912796W21 | 7474         | 1  | ATD USTR         | 10,000,000.00  | 06/21/2022  | 02/22/2022 | 0.540    | 10,000,000.00  | 0.00       | 10,000,000.00  | 0.00       |
| 3133ELN26 | 7136         | 1  | FAC FFCB         | 10,000,000.00  | 06/22/2022  | 06/22/2020 | 0.260    | 10,000,000.00  | 13,000.00  | 10,013,000.00  | 13,000.00  |
| 313385YL4 | 7368         | 1  | AFD FHDN         | 4,000,000.00   | 06/23/2022  | 06/25/2021 | 0.065    | 4,000,000.00   | 0.00       | 4,000,000.00   | 0.00       |
| 912796W39 | 7490         | 1  | ATD USTR         | 10,000,000.00  | 06/28/2022  | 04/07/2022 | 0.550    | 10,000,000.00  | 0.00       | 10,000,000.00  | 0.00       |
| 912796R50 | 7476         | 1  | ATD USTR         | 10,000,000.00  | 06/30/2022  | 03/02/2022 | 0.360    | 10,000,000.00  | 0.00       | 10,000,000.00  | 0.00       |
|           |              |  | Total Maturities | 164,000,000.00 |             |            |          | 164,000,000.00 | 109,500.00 | 164,109,500.00 | 109,500.00 |



## County Pool 2021-2022 Purchases Report Sorted by Fund - Fund April 1, 2022 - June 30, 2022

| CUSIP            | Investment #   | Fund | Sec.<br>Type Issuer | Original<br>Par Value | Purchase Date Payment Periods  | Principal<br>Purchased | Accrued Interest<br>at Purchase p | Rate at | Maturity<br>Date | YTM   | Ending<br>Book Value |
|------------------|----------------|------|---------------------|-----------------------|--------------------------------|------------------------|-----------------------------------|---------|------------------|-------|----------------------|
| Treasurer's Pool | ed Investments |      | •                   |                       |                                |                        |                                   |         |                  |       | _                    |
| 3137EAEU9        | 7488           | 1    | FAC FHLMC           | 20,000,000.00         | 04/07/2022 07/21 - 01/21       | 18,548,800.00          | 15,833.33                         | 0.375   | 07/21/2025       | 2.695 | 18,651,756.76        |
| 912828ZY9        | 7489           | 1    | TRC USTR            | 20,000,000.00         | 04/07/2022 07/15 - 01/15       | 19,501,562.50          | 5,662.98                          | 0.125   | 07/15/2023       | 2.119 | 19,592,871.09        |
| 912796W39        | 7490           | 1    | ATD USTR            | 10,000,000.00         | 04/07/2022 06/28 - At Maturity | 9,987,472.22           |                                   | 0.550   | 06/28/2022       | 0.558 | 0.00                 |
| 313385C46        | 7493           | 1    | AFD FHLBDN          | 10,000,000.00         | 04/08/2022 08/18 - At Maturity | 9,968,466.70           |                                   | 0.860   | 08/18/2022       | 0.875 | 9,988,533.35         |
| 912796U49        | 7491           | 1    | ATD USTR            | 10,000,000.00         | 04/08/2022 09/15 - At Maturity | 9,957,330.00           |                                   | 0.960   | 09/15/2022       | 0.978 | 9,979,731.75         |
| 912828R36        | 7492           | 1    | TRC USTR            | 10,000,000.00         | 04/08/2022 05/15 - 11/15       | 9,558,593.75           | Received                          | 1.625   | 05/15/2026       | 2.771 | 9,583,345.50         |
| 91282CAB7        | 7494           | 1    | TRC USTR            | 10,000,000.00         | 04/08/2022 07/31 - 01/31       | 9,213,281.25           | 4,627.07                          | 0.250   | 07/31/2025       | 2.749 | 9,267,896.44         |
| 313384BJ7        | 7499           | 1    | AFD FHDN            | 10,000,000.00         | 04/11/2022 02/02 - At Maturity | 9,872,125.00           |                                   | 1.550   | 02/02/2023       | 1.587 | 9,907,000.00         |
| 313384AE9        | 7497           | 1    | AFD FHLBDN          | 10,000,000.00         | 04/11/2022 01/05 - At Maturity | 9,891,652.78           |                                   | 1.450   | 01/05/2023       | 1.483 | 9,924,277.78         |
| 313384BH1        | 7498           | 1    | AFD FHLBDN          | 10,000,000.00         | 04/11/2022 02/01 - At Maturity | 9,876,666.67           |                                   | 1.500   | 02/01/2023       | 1.535 | 9,910,416.67         |
| 313384BY4        | 7500           | 1    | AFD FHLBDN          | 10,000,000.00         | 04/11/2022 02/16 - At Maturity | 9,862,641.67           |                                   | 1.590   | 02/16/2023       | 1.629 | 9,898,416.67         |
| 912828Y87        | 7496           | 1    | TRC USTR            | 10,000,000.00         | 04/11/2022 07/31 - 01/31       | 9,808,593.75           | 33,839.78                         | 1.750   | 07/31/2024       | 2.610 | 9,827,006.94         |
| 313385M29        | 7502           | 1    | AFD FHLB            | 10,000,000.00         | 04/13/2022 10/27 - At Maturity | 9,938,163.90           |                                   | 1.130   | 10/27/2022       | 1.152 | 9,962,961.12         |
| 912828ZY9        | 7501           | 1    | TRC USTR            | 20,000,000.00         | 04/13/2022 07/15 - 01/15       | 19,534,375.00          | 6,077.35                          | 0.125   | 07/15/2023       | 2.010 | 19,614,690.23        |
| 912796N96        | 7503           | 1    | ATD USTR            | 10,000,000.00         | 04/13/2022 11/03 - At Maturity | 9,936,250.00           |                                   | 1.125   | 11/03/2022       | 1.147 | 9,960,937.50         |
| 3130ARJ51        | 7504           | 1    | MC1 FHLB            | 10,000,000.00         | 04/22/2022 10/22 - 04/22       | 10,000,000.00          |                                   | 3.000   | 07/22/2026       | 3.001 | 10,000,000.00        |
|                  |                |      | Subtotal            | 190,000,000.00        |                                | 185,455,975.19         | 66,040.51                         |         |                  |       | 176,069,841.80       |
|                  |                |      | Total Purchases     | 190,000,000.00        |                                | 185,455,975.19         | 66,040.51                         |         |                  |       | 176,069,841.80       |

Received = Accrued Interest at Purchase was received by report ending date.

Run Date: 07/20/2022 - 16:01