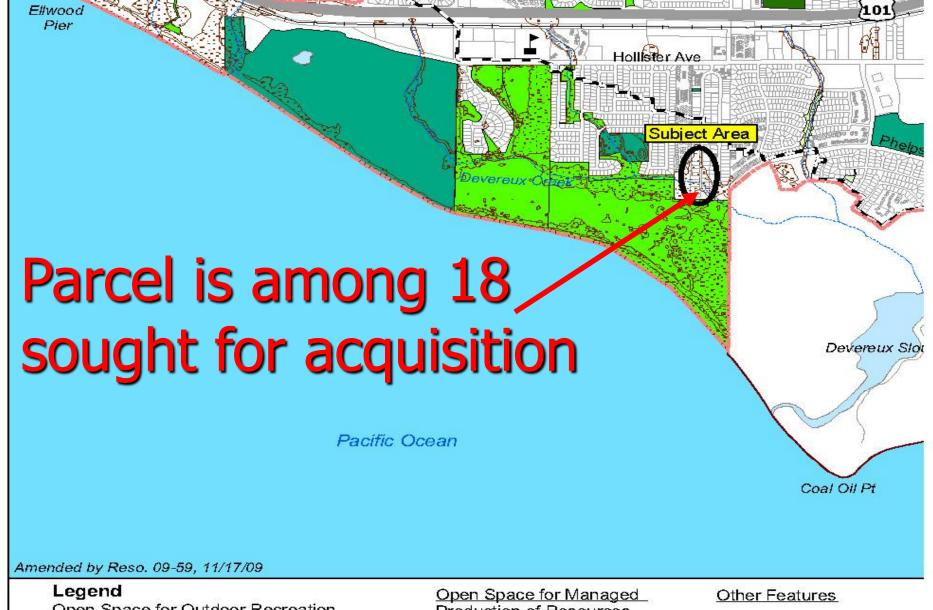
# Grant Application for the Coastal Resource Enhancement Fund (CREF) – Mathilda Drive Parcel Acquisition



Board of Supervisors June 20, 2017



Open Space for Outdoor Recreation

Active Park Sites

Passive Parks / Open Space Areas

Private Recreational Areas

Open Space for Preservation

of Natural Resources

Environmentally Sensitive Habitat Areas

Production of Resources



Agriculture

Open Space for Public Health and Safety

Flood Plain(See Note)

Tsunami Run-up Areas(See Note)

Goleta City Boundary

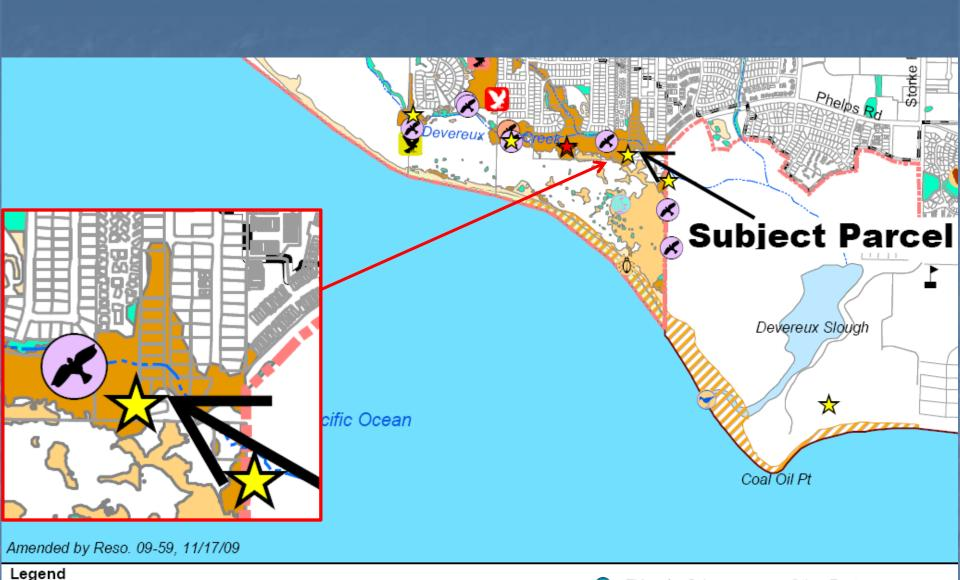
Coastal Zone

Creeks

Schools







#### Environmentally Sensitive Habitats

Beach and Shoreline

Unvegetated Open Creek Channel

Open Water

Riparian/Marsh/Vernal Pool

Sage Scrub/Dune/ Bluff Scrub

Native Upland Woodlands /Savannahs

Monarch Butterfly and/or Raptor Roosting Habitat

#### Special-Status Species



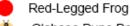


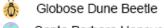
Red-Shouldered Hawk Nest



Red-Tailed Hawk Nest

Tidewater Goby







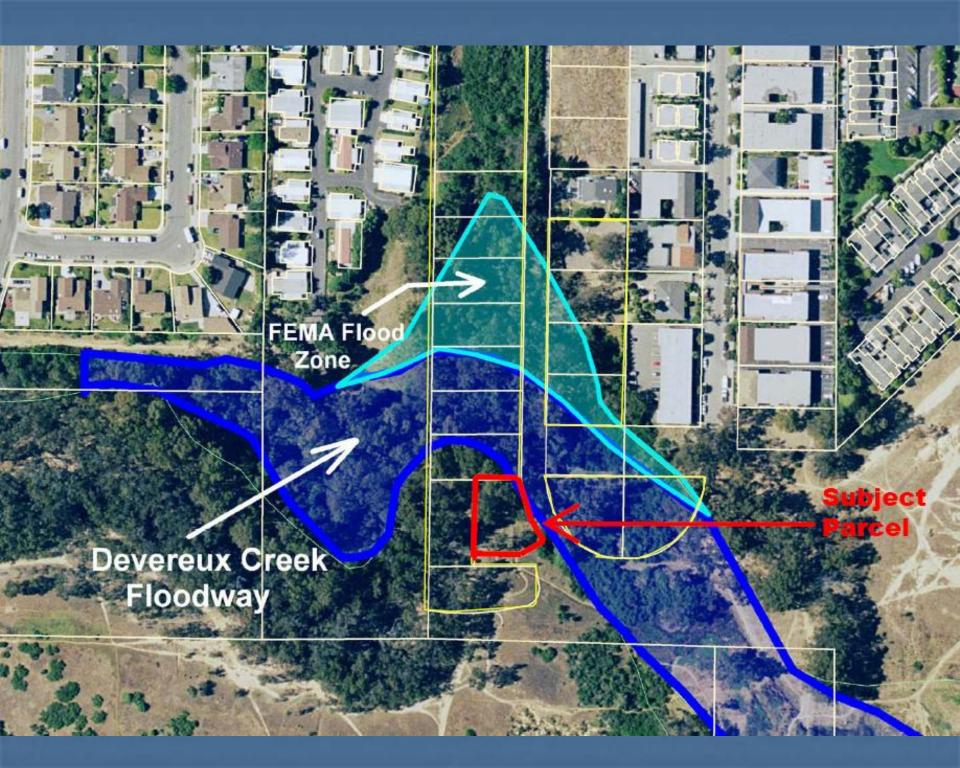
Monarch Butterfly Aggregation

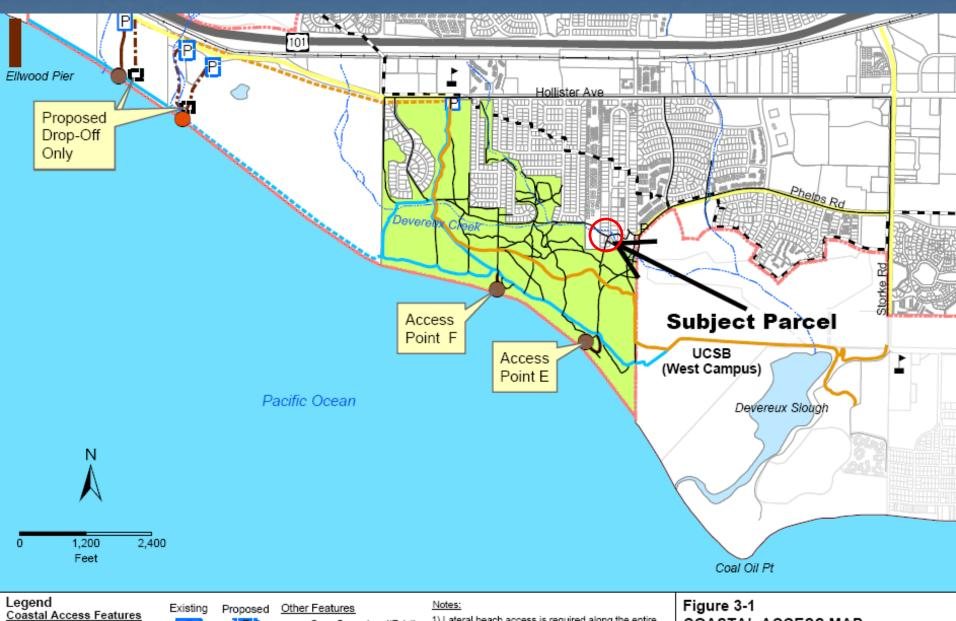
Other Features Sources: Goleta City Boundary



Schools

Creeks





Coastal Access Public Parking Lots Coastal Access Routes California Coastal Trail Juan Bautista de Anza Trail Other Trails Vertical Accessways Beach Access Points Beach Overlook



- 1) Lateral beach access is required along the entire
- 2) Proposed coastal access features are conceptually shown and are not precise locations.
- 3) Site numbers correspond to Table 3-1, which provides data for each site.
- 4) Anza and Coastal Trails reflect the approximate locations per the Draft Ellwood-Devereux Open Space and Habitat Management Plan (URS 2004)

COASTAL ACCESS MAP

GENERAL PLAN/COASTAL LAND USE September 2006

## CREF Application Request

COST ESTIMATE	
Appraisal Phase	
Completion and Delivery of Appraisal Report by Hammock, Arnold, Smith & Co. (April 2015)	
Proportionate Cost for App (Previously paid by	
Acquisition Phase	
Purchase Price:	\$80,000
Closing Costs:	\$2,500
Total Cost for Acquisition:	\$82,500
TOTAL PROJECT COST:	\$82,805

City Contribution to Project: CREF Grant Request: \$22,805 (27.5%) \$60,000 (72.5%)

### Thank You!



Grant Application for the Coastal Resource Enhancement Fund (CREF)

Mathilda Drive

Parcel Acquisition