ENERGY AND CLIMATE ACTION PLAN 2016 PROGRESS REPORT

Presentation to the County of Santa Barbara Board of Supervisors

Energy & Sustainability Initiatives Division September 12, 2017





Agenda

- County Sustainability Committee (CSC) Introduction
- ECAP Timeline
- ECAP Overview
- ECAP Implementation Progress
- Featured Stories
- Staff Recommendations
- Next Steps

County Sustainability Committee

County Executive Office

Matthew Pontes, Assistant County Executive Officer

Agricultural Commissioner / Weights and Measures Department

Debbie Trupe, Deputy Commissioner, Agricultural Commissioner

Community Services Department

- Jennifer Cregar, Project Supervisor, Energy and Sustainability Initiatives Division
- Frank Chen, Program Specialist, Energy and Sustainability Initiatives Division
- Dinah Lockhart, Deputy Director, Housing & Community Development Division
- Laurie Baker, Program Manager, Housing & Community Development Division
- · Brian Yanez, Deputy Director, Parks Division

General Services Department

- Jeannette Pell, Director
- · Skip Grey, Deputy Director

Planning and Development Department

- Mindy Fogg, Supervising Planner, Long Range Planning Division
- Selena Evilsizor, County Planner, Long Range Planning Division

Public Health Department

Susan Klein-Rothschild, Deputy Director

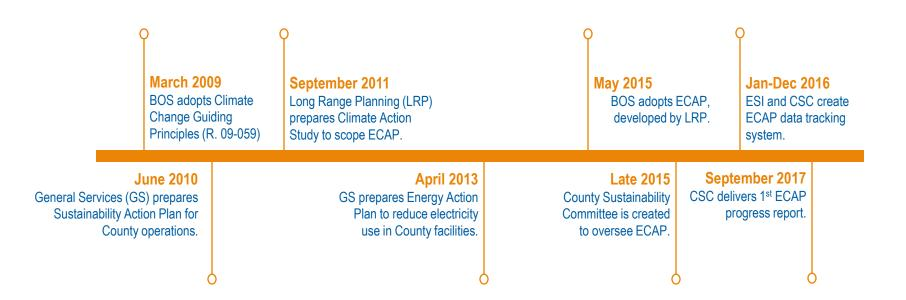
Public Works Department

- Alan Nakashima, Senior Program Specialist, Resource Recovery & Waste Management Division
- Brittany Heaton, Project Manager, Transportation Division
- Kalani Durham, Water Conservation Specialist, Water Agency
- John Karamitsos, Senior Program Specialist, Water Agency

Partner Agencies

- Ben Ellenberger, Project Manager, Santa Barbara County Air Pollution Control District
- Andrew Orfila, Transportation Planner, Santa Barbara County Association of Governments

ECAP Timeline



ECAP Overview

- Establishes goal to reduce community GHG emissions to 15% below 2007 levels by 2020 in line with AB 32
- Identifies actions that the County and community can take to reach 2020 goal
 - Upgrading the County vehicle fleet with newer, less polluting vehicles
 - Encouraging business participation in Food Scraps Collection Program
 - Promoting homeowner participation in emPower Central Coast and Solarize programs
- Focus is on unregulated (non-point source) emissions in the unincorporated county; emissions reduction strategies are mostly voluntary
- Folds in activities identified in the County's adopted Sustainability and Energy Action Plans
- Allows streamlined environmental review under CEQA

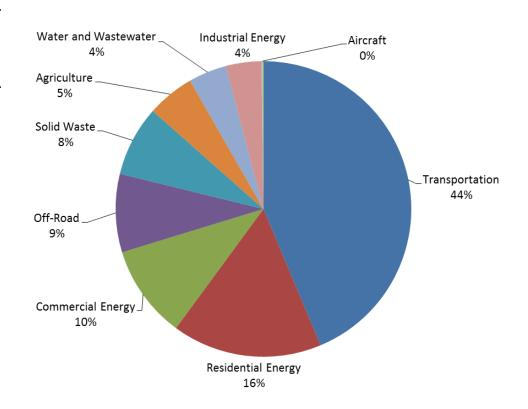
Some Terminology

- Greenhouse Gas (GHG) = Carbon dioxide and other pollutants that contribute to climate change; measured in MTCO₂e
- Emissions Reduction Measure (ERM) = Activity that reduces GHG emissions (53 total)
- Core Strategy = Category of similar ERMs (11 total)
 - Built Environment
 - Industrial Energy Efficiency
 - Water Efficiency
 - Transportation
 - Sustainable Communities Strategy
 - Community Choice Energy*

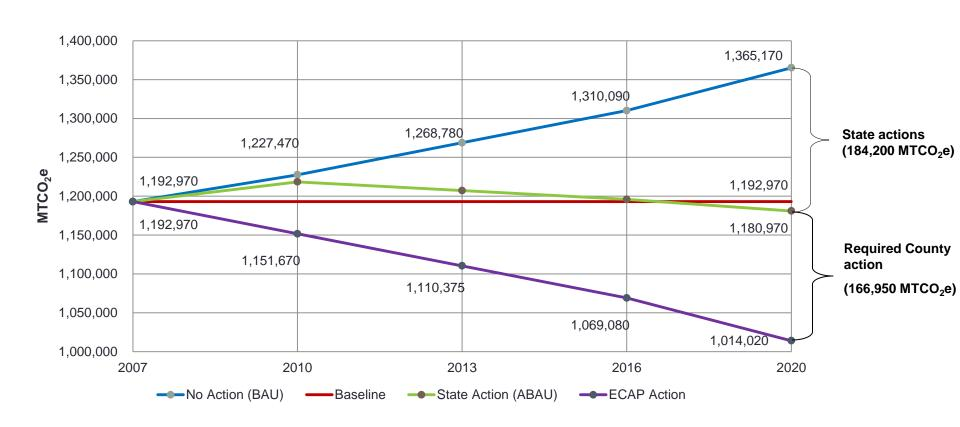
- Waste Reduction
- Agriculture
- Renewable Energy
- Land Use Design
- Government Operations

2007 Community GHG Emissions Baseline (where we started)

Sector	Total MTCO₂e	
Transportation	521,160	
Residential Energy	195,490	
Commercial Energy	121,580	
Off-Road	102,140	
Solid Waste	91,920	
Agriculture	62,110	
Water and Wastewater	49,520	
Industrial Energy	46,780	
Aircraft	2,270	
TOTAL	1,192,970	



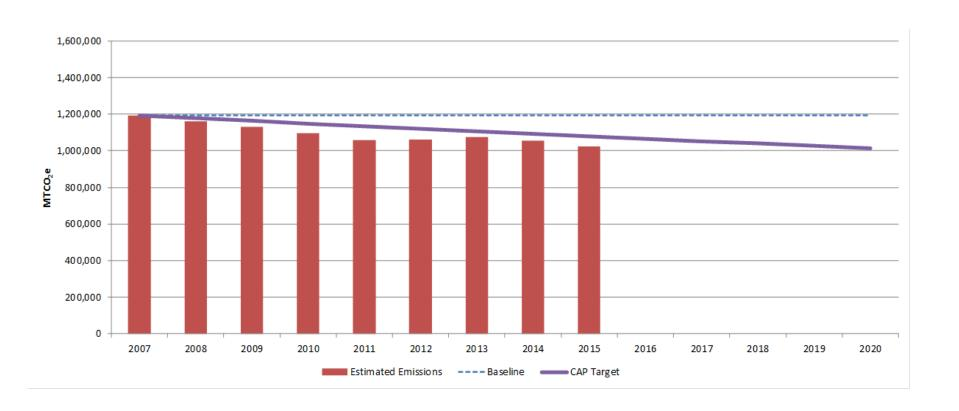
2020 Community GHG Emissions Forecast (where we're headed)



Tracking ECAP Implementation Progress

- Two ways of tracking ECAP implementation progress:
 - Change in GHG emissions from 2007 baseline ("snapshot" approach)
 - More common approach
 - Local government best practice
 - Typically measured every 2-5 years
 - Reports changes in emissions, but cannot attribute changes to specific actions
 - Progress towards emission reduction measure (ERM) goals ("livestream" approach)
 - Less common
 - Gold standard
 - Typically measured annually or more frequently
 - Ties changes in emissions to specific actions

Change in Community GHG Emissions, 2007-2015 ("Snapshot" Approach)



ECAP Implementation Progress by Core Strategy ("Livestream" Approach)

Core Strategy	2016 Progress MTCO ₂ e	2020 Target MTCO₂e	Percent to Target
Built Environment (BE)	8,915	48,310	18%
Waste Reduction (WR)	8,650	46,850	18%
Sustainable Communities Strategy (SCS)	Not measurable	29,150	Not measurable
Transportation (T)	1,072	27,360	4%
Renewable Energy (RE)	6,261	14,510	43%
Industrial Energy Efficiency (IEE)	0	8,960	0%
Agriculture (AG)	2,133	7,640	28%
Government Operations (GO)	1,925	4,320	45%
Land Use Design (LUD)	1,056	2,480	43%
Water Efficiency (WE)	593	600	99%
Total	30,605	190,180	16%

Featured Story: Water Savings = GHG Savings



Featured Story: Renewable Energy = GHG Savings



ECAP Funding Recommendations

- Highlight ECAP strategies during budget approval process
- Approve funding to update ECAP by 2020 and consider countywide approach including smaller cities
- Seek funding to prioritize investment in areas with largest GHG reduction potential:
 - Built Environment (BE)
 - Waste Reduction (WR)
 - Sustainable Communities Strategies (SCS)
 - Transportation (T)

Next Steps

- Continue to work with County Sustainability Committee to improve reporting and implementation
- Complete 2016 GHG inventory update
- Revise ECAP by end of CY2020 to
 - Align with deeper state-level GHG reduction targets
 - Continue streamlined CEQA environmental review
 - Possibly include smaller cities

QUESTIONS?

Built Environment (BE) Recommendations

- Encourage County leadership (GO 1)
 - Ex: Energy Savings Performance Contract for County building upgrades
- Develop EE programming specifically targeting new homeowners and non-residential entities (BE 4)
 - Ex: 50 Home Challenge, enhanced incentives for Smart Build Santa Barbara (SB²) program
- Increase EE programming for existing homeowners and businesses (BE 2)
 - Ex: energy benchmarking and audits, Regional Energy Network application, commercial PACE
- Enhance support for Green Business Program(BE 3, BE 1)
 - Ex: County facility certification, outreach using Environmental Health Services inspectors

Sustainable Communities Strategy (SCS) Recommendations

- Encourage County leadership (GO 4)
 - Ex: Match employees with appropriate work sites near homes
- Prioritize transit-oriented/infill development and enhanced transit options in line with Sustainable Communities Strategy
 - Ex: Update Circulation Element of Comprehensive Plan, support development within Mixed-Use Zoning District in Hollister-State corridor
- Work with SBCAG and SustainSB to develop quantifiable metric to report progress

Transportation (T) Recommendations

- Encourage County leadership (GO 3)
 - Ex: Establish minimum mpg rating for applicable new vehicle purchases, encourage telemeetings
- Promote electrification of transportation sector (T 3)
 - Ex: Pursue outside funding for EV chargers and EV incentives
- Facilitate greater use of active forms of transportation (T 4, T 5, T 6)
 - Ex: Update Circulation Element of Comprehensive Plan; continue Hollister-State bicycle lane and streetscape improvements
- Improve data access from community partners (T 6, T 9)
 - Ex: Encourage expansion of Safe Routes to School programs in N.
 County