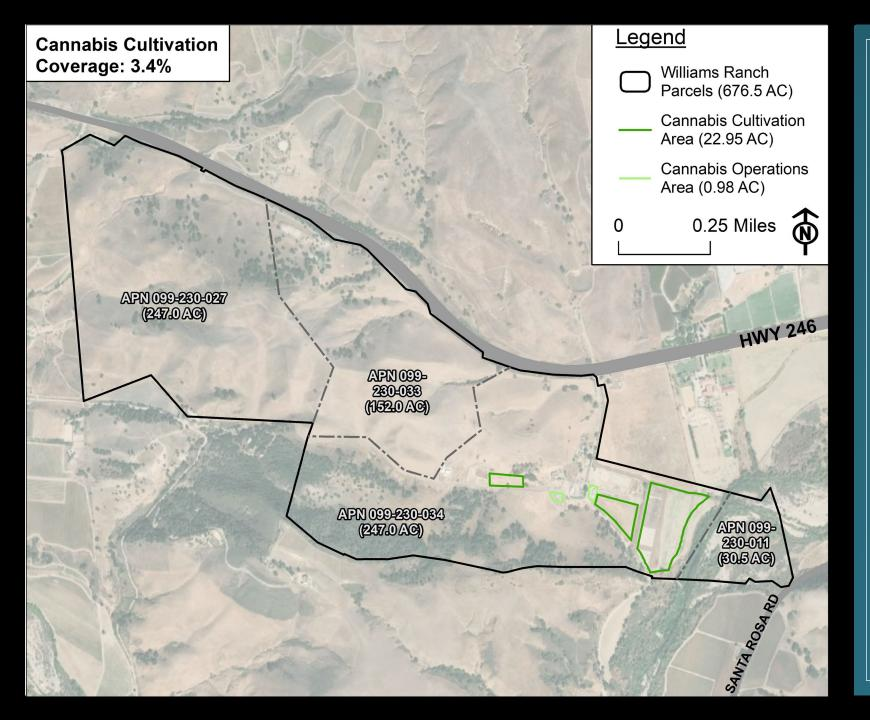
CASTLEROCK FAMILY FARMS II

CANNABIS CULTIVATION PROJECT

APPLICANT PRESENTATION
BOARD OF SUPERVISORS (10/06/2020)



20APL-00000-00019 and 19LUP-00000-00050



WILLIAMS RANCH

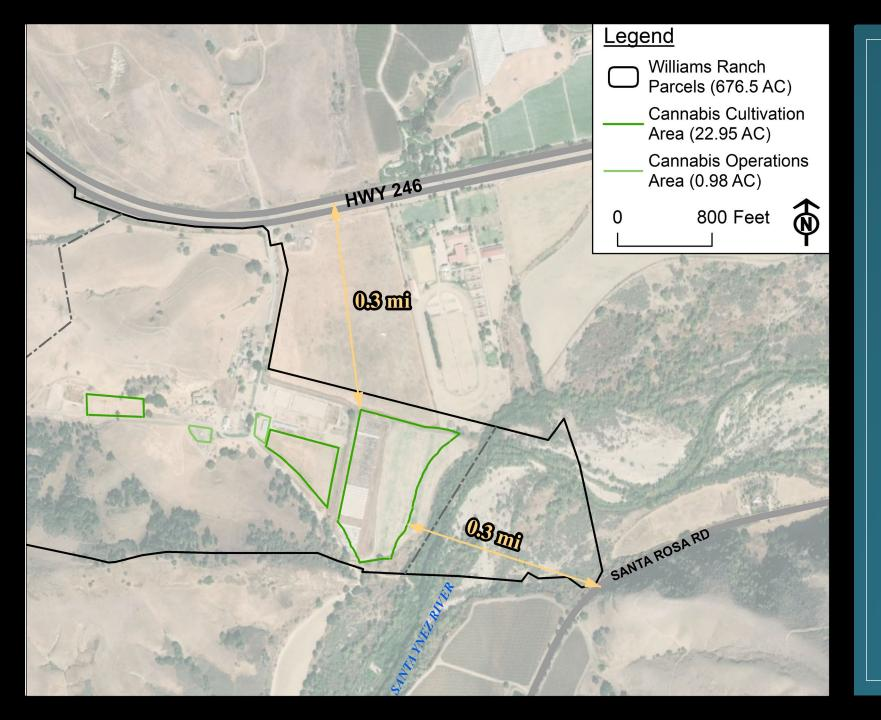
- Project Site: 277.43 ac
- Ranch Area: 676.45 ac
- Cannabis Cultivation Area:22.95 ac
- Cannabis Operations/Admin Hold Area: 0.97 ac
- Project occupies a <u>SMALL</u> portion of the Williams
 Ranch

ONLY 3.4% lot coverage



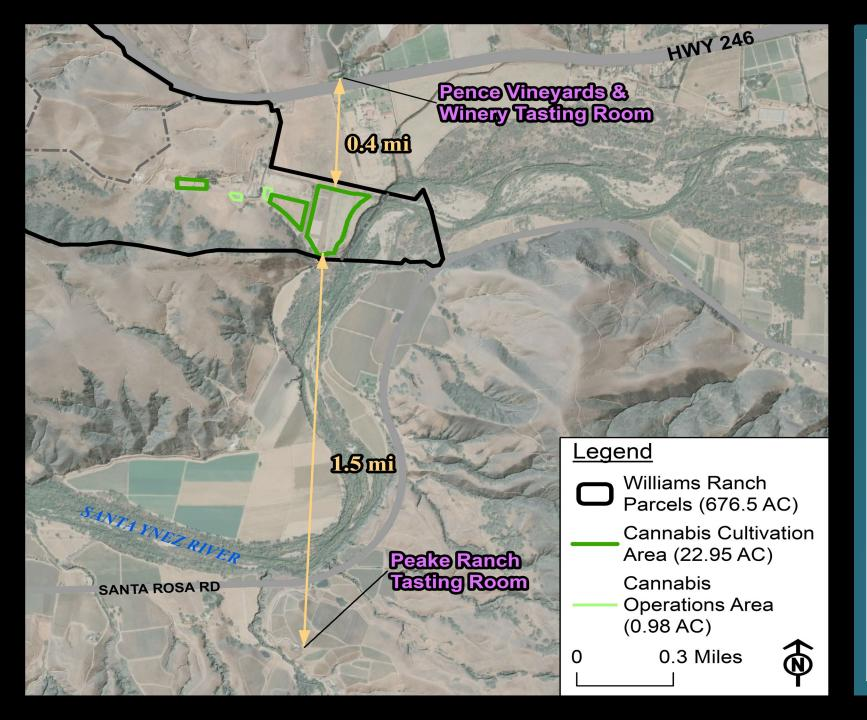
EXISTING RANCHING/ FARMING OPERATIONS

- Aerial photo from 1928.
- Project Site has been actively ranched/ cultivated for nearly 100 years.
- Existing cattle/ equine operations will continue.
- Cannabis cultivation replaces other lower margin crops historically grown on the property.



PROJECT LOCATION

- Isolated location, setback from the highway and other neighbors.
- Surrounded by ranching/ farming operations, mountainous terrain, and the Santa Ynez River.
- Project located over 2 miles from City of Buellton.

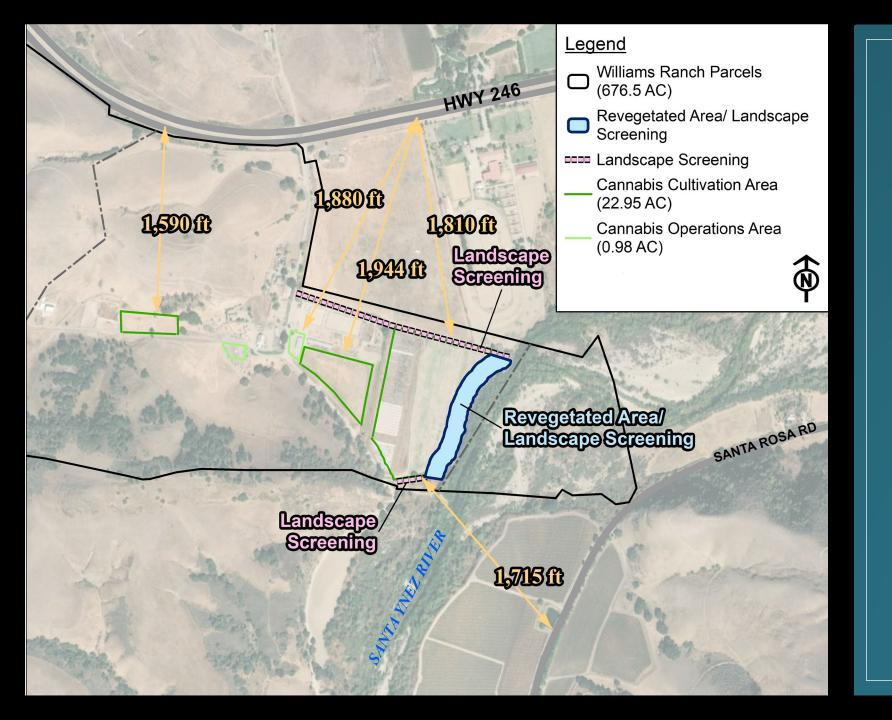


DISTANCE FROM TASTING ROOMS

Project sited away from winery tasting rooms.

NEAREST TASTING ROOMS:

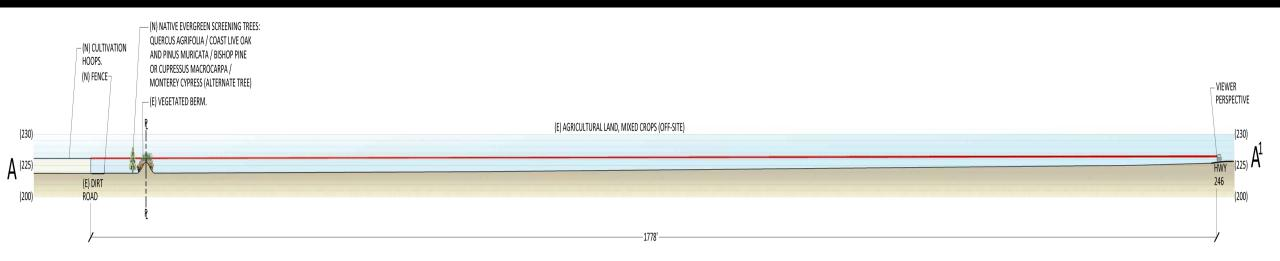
- Peake Ranch Tasting Room (APPELLANT): 1.5 miles
- Pence Vineyards & Winery Tasting Room: 0.4 miles




LANDSCAPE SCREENING

- Cultivation located approx.1,700' from Santa RosaRd.
- Cultivation located approx.1,800' from Hwy 246.
- Northern and eastern project perimeters will be landscaped to limit already distant views onto property.
- Native, drought-tolerant species.

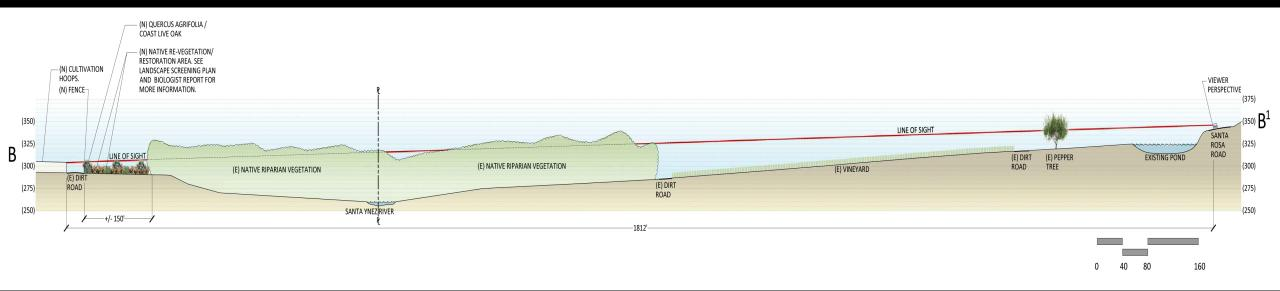
VIEWS FROM HIGHWAY 246: Distance: >1,800'







VIEWS FROM SANTA ROSA ROAD Distance: >1,700'





EXISTING CONDITION



THE FACTS

- No cannabis being grown on property.
- Medicinal cannabis was grown legally prior to 2016.
- March 2019: "Potential" zoning violation due to a complaint of "alleged" activities.
- April 2019: County code enforcement (Analise Merlo) verified that no cannabis was being grown on the property. Case has been closed without zoning violation
- Applicant asked to not grow in any <u>expanded</u> areas until County LUP/ Business License issued.
- Castlerock voluntarily complied and, in fact, suspended <u>all</u> plans for cannabis cultivation pending issuance of LUP/ Business License.
- THERE ARE NO ACTIVE OR PENDING CRIMINAL MATTERS
 ASSOCIATED WITH THE PROPERTY, NOR ANY OF THE COMPANY'S
 PRINCIPALS.

PREVIOUS LEGAL CULTIVATION

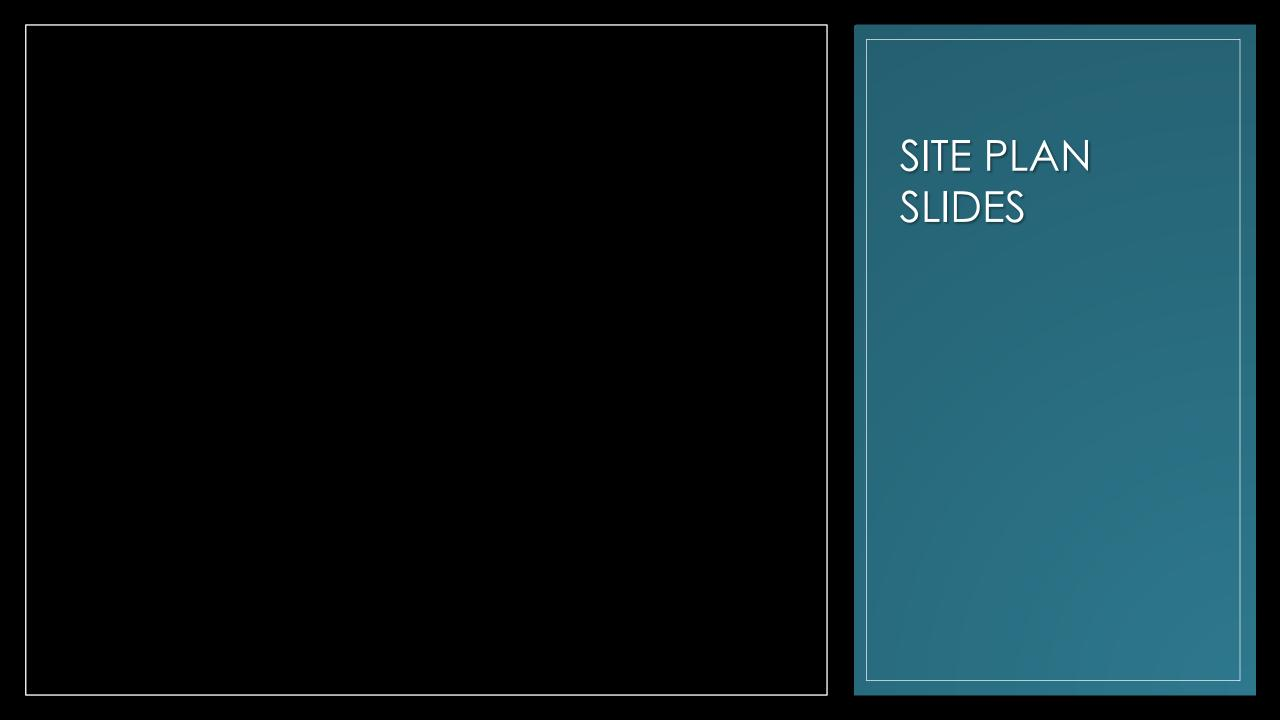
- No cannabis being grown on property.
- Medicinal cannabis legally grown prior to 2016.
- No active or pending criminal matters associated with the property or its principals.

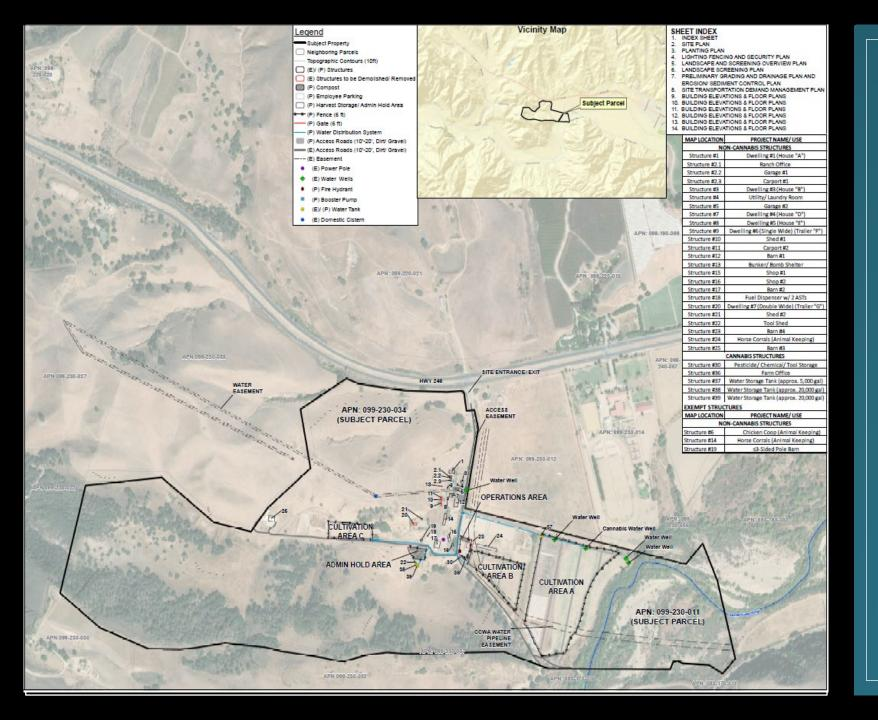
- Castlerock Family Farms is LOCAL, DILIGENT, and EXPERIENCED.
- Applicant Team has been PROACTIVE and reached out to John Wagner (Appellant) to discuss his concerns.
- Project has eliminated 2 Processing Buildings and a Nursery.
- Additional landscaping has been added.
- Total number of employees have been reduced.
- Applicant is a GOOD neighbor and will be RESPONSIVE to community concerns.
- Project meets with all regulatory requirements for issuance of a Land Use Permit.

Please UPHOLD staff's decision, deny the appeal, and APPROVE the LUP.



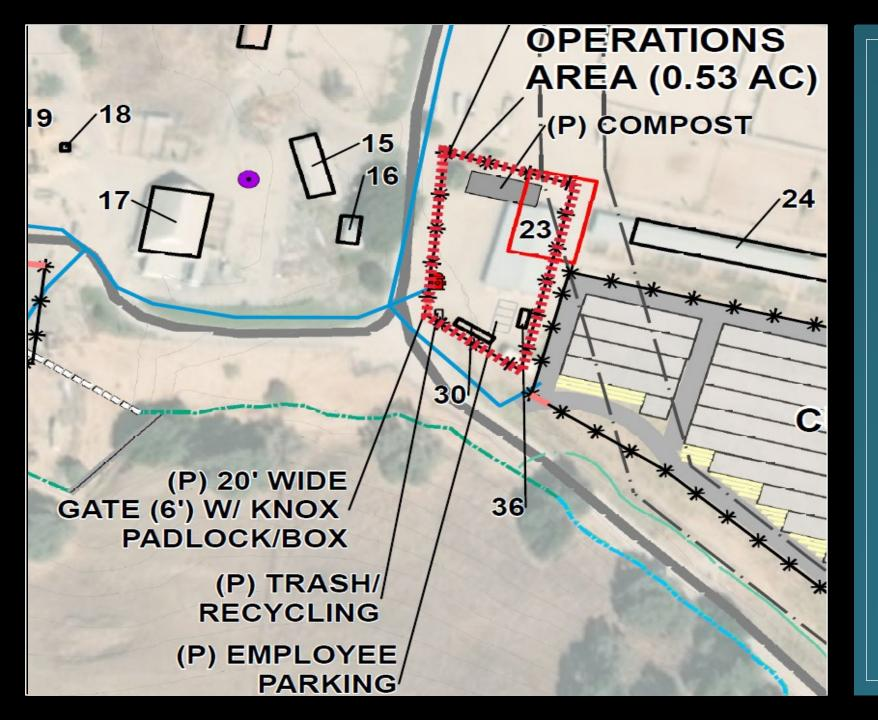






SITE PLAN

- Site entry is taken from a large driveway located along Hwy 246.
- Employees, vendors, and visitors must drive 1,700' by the existing ranch residential compound before checking in at the Farm Office, located in the Operations Area.
- Anyone entering the property will have high visibility.



OPERATIONS AREA

- Located at the "Y", where the main driveway branches off to the east and to the west,
- All employees/visitors will be required to check in here first before be provided access to other secure locations on the ranch.
- The area will be secured with fencing, cameras, and motionactivated lighting.
- Structures/ Uses:
 - Farm Office (Structure #36: 160 SF)
 - Storage Container (Structure #30: 320 SF)
 - Compost Area,
 - Trash/ Recycling Area
 - Employee Parking (4 spaces)

06N/32W-09G01S AC) EHS Well Permit #613 EHS Well Permit # CULTIVATION AREA B 06N/32W-09H01S (4.63 AC) CULTIVATION AREA A (16.53 AC) APN: 099-230 (SUBJECT_PAR


CULTIVATION AREA A

- Cannabis cultivation will be phased.
- Cultivation Area A (16.53 acres) will be developed/ planted initially.
- Area will be fenced/ gated with 6'-tall no-climb deer fencing.
- Cameras and motiondetectors located around area perimeter will be monitored by farm manager/ staff.

CULTIVATION AREA B (4.63 AC)

CULTIVATION AREA B

- Cultivation Area B (4.63 acres) is located west of Area A and will be developed/ planted in subsequent phases.
- Area will be fenced/ gated with 6'-tall no-climb deer fencing.
- Cameras and motiondetectors located around area perimeter will be monitored by farm manager/ staff.



CULTIVATION AREA C

- Cultivation Area C (1.79 acres) is located west of the Y and will be developed/ planted in subsequent phases.
- Area will be fenced/ gated with 6'-tall no-climb deer fencing.
- Cameras and motiondetectors located around area perimeter will be monitored by farm manager/ staff.

ADMIN HOLD **AREA**

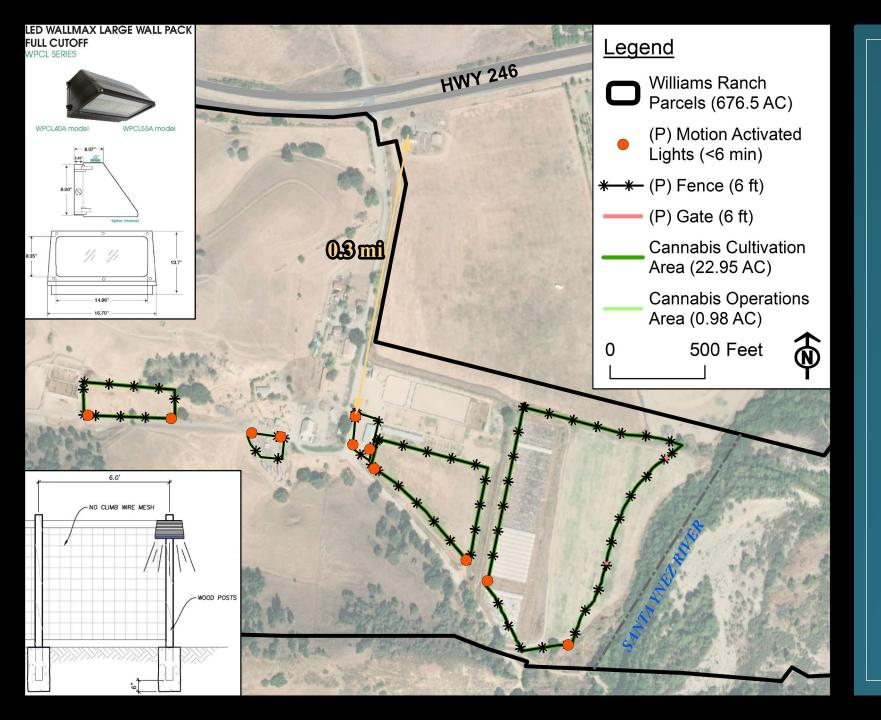
ADMIN HOLD AREA/ EMPLOYEE PARKING

- Area is located west of Y, between the Operations Area and Cultivation Area C.
- Admin Hold Area (0.44 acres) is a CDFA Requirement. It will be a fenced area for segregated cannabis subject to being put on hold.
- Overflow Employee Parking (25 spaces)
- Two (2) Water Tanks (Structures #38-39: 20,000 gallons each)

RCEL) 06N/32W-09G02S (P) 20' WIDE GATE (6') W/ KNOX PADLOCK/BOX **OPERATIONS** AREA (0.53 AC) (P) COMPOST 22 CULTIVATIO 38 AREA B

NON-CANNABIS STRUCTURES

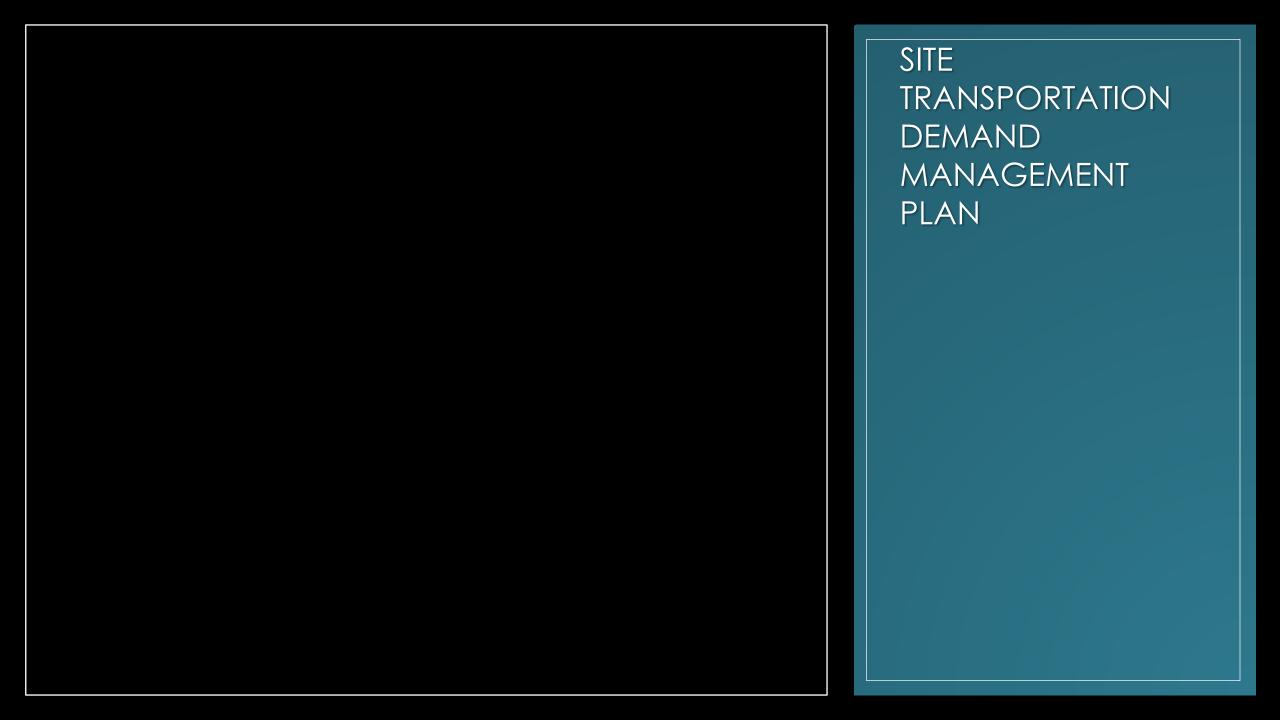
- Structure #1: As-Built Addition to Main House
- Structure #2.1: Remove Bed from Ranch Office
- Structure #5: As-Built Small Garage Addition
- Structure #8: As-Built Addition to Farm Employee Dwelling (Garage Conversion)
- Structure #9: Demo As-Built Farm Employee Dwelling
- Structure #10: Demo As-Built Shed
- Structure #11: Demo As-Built Carport
- Structure #13: Demo As-Built Bomb Shelter
- Structure #18: As-Built AST Fuel Dispenser
- Structure #20: Demo As-Built Farm Employee Dwelling
- Structure #23: Demo As-Built Barn
- Structure #24: As-Built Covered Horse Corrals



LIGHTING PLAN

- Located only at Operations/ Processing area and entry gates.
- Located >0.3 mile from nearest residence.
- Will be shielded, hooded, and motion-activated.
- Will be off unless motionactivated. At gates, lights will be dimmed until motionactivated (per Sheriff).

Plan is more than adequate. Project minimizes and avoids light pollution in this rural area.



CULTIVATION:

- APPROX. 1-5 PERMANENT STAFF.
- DURING PLANTING AND HARVEST PERIODS, THE 1-5 PERMANENT STAFF WILL BE SUPPLEMENTED BY APPROX. 10-15 ADDITIONAL SEASONAL STAFF.

TRANSPORT/ DISTRIBUTION:

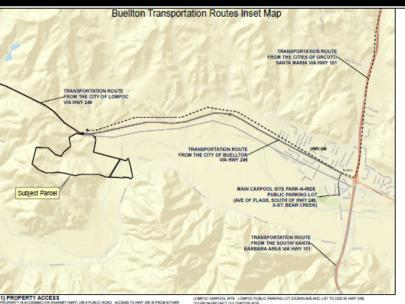
- CANNABIS WILL BE TRANSFERRED TO TRUCKS, TRAILERS, AND/OR VANS AND TRANSPORTED FROM THE SITE TO AN OFF-SITE FACILITY.
- APPROXIMATELY 1 TRIP/DAY TO/ FROM THE SITE TO AN OFF-SITE FACILITY.

CARPOOLING:

- SEASONAL STAFF ARE ANTICIPATED TO CARPOOL TO THE SITE FROM PUBLIC COMMUTER LOTS IN BUELLTON, LOMPOC, AND/OR ORCUTT.
- ANY CONTRACT WITH LABOR PROVIDERS WILL INCLUDE MANDATORY PROVISIONS FOR CAR AND/OR VANPOOLING.
- PARKING FOR CARPOOL AND VANPOOL VEHICLES WILL BE AVAILABLE ON-SITE.
- CARPOOLING WILL BE PROMOTED.

SITE TRANSPORTATION DEMAND MANAGEMENT PLAN (STDMP)

- STDMP is adequate and meets LUDC requirements.
- Project has been reviewed by Caltrans, with no objections to the project.
- Traffic will be reduced when compared with current agricultural operations.
- Traffic related to cultivation and transportation/ distribution is adequately addressed.



STDMP CARPOOL/ VANPOOL

MADISETT TO MAKE DISK PREP SOLU INSTALL SREGATION INSTALL HOOPS PLANTING (MEATHER DEPENDENT 4 WERK 15 to BERLOTESS) WID MAKE MIDDAN VIGORATION GROWNIN WEEDINGSILL LEAVE REMOVALIFRIGATION ADLIST WEST.

MONTHS: 1.5 EMPLOYEES)
ID-AUG - MID-BEPT: HARVEST (4 WEEKS; 10-30 EMPLOYEES)

HARVEST 2 MID-AUS - MID-BEPT: DISKUPREP SOLUNSTALL RRIGATION/INSTALL HOOPS/PLANTING (4 WEEKS) DUI EMPLOTEER) IID-**SEPT - MID-MO**Y: VEGETATIVE GROWTH/ WEEDING/SUN LEAVE REMOVAL/IRRIGATION ADJUSTMENTS

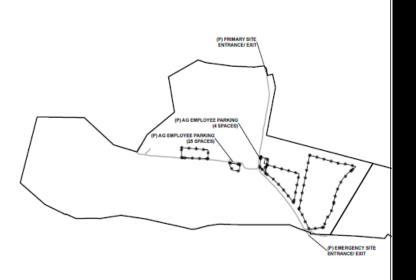
) TRIP GENERATION ESTIMATES

DIFFROM PROJECT CULTINATION SITE:

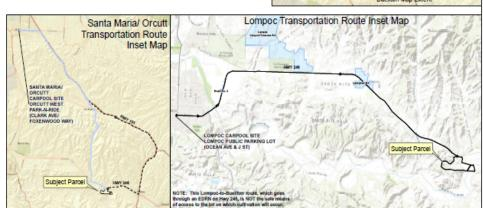
TO 15 ACCITICABLISEASONAL STAFF TO ASSIST WITH LABOR INTERSIVE EFFORTS. SEASONAL STAFF ARE ANTICIPE TO CARPOOL TO THE SITE FROM THE PUBLIC PARKING LOT IN BUELLTON IN 3.3 PERSIONAL VEHICLES.

TRANSPORT DISTRIBUTION.
CANADASS WILL BE TRANSPORTED TO TRUCKS, TRALERS, AND/OR VANSAND TRANSPORTED FROM THE SITE TO AN OFF-SITE FACULTY. APPROXIMATELY 1 TRIPIDAY, FOLLOWING ON-SITE HARVESTING, TO FROM THE SITE TOAN OFF-SITE FACULTY.

INGE 2 VEHICLESIDKY X 2 TRIPS = 4 AVERAGE DAILY TRIPS (ADT)







SITE TRANSPORTATION DEMAND MANAGEMENT PLAN (STDMP)

- STDMP is adequate and meets LUDC requirements.
- Project does not require access through an EDRN.

1) PROPERTY ACCESS

ROPERTY IS ACCESSED VIA HIGHWAY (HWY) 246 A PUBLIC ROAD. ACCESS TO HWY 246 IS FROM EITHER HWY 101 HWY 1 AND/OR HWY 135

ACCESS TO THE PROPERTY DOES NOT REQUIRE TRAFFIC MOVEMENT THROUGH AN EXISTING DEVELOPED RURAL NEIGHBORHOOD (EDRN).

2) STDMP CARPOOL/ VANPOOL

CÁRPOOLING WILL BE PROMOTED BY THE EMPLOYER TO REDUCE EMPLOYEE VEHICLE TRIPS. ANY CONTRACT WITH LABOR PROVIDERS WILL INCLUDE MANDATORY PROVISIONS FOR CAR AND/OR VANPOOLING.

PARKING FOR CARPOOL AND VANPOOL VEHICLES WILL BE AVAILABLE ON-SITE.

A CARPOOLING INTEREST BOARD WILL BE PLACED ON A BULLETIN BOARD (W/ OTHER REQUIRED HUMAN RESOURCE NOTICES) AND/OR WILL BE PROMOTED THROUGH OTHER COMMONLY AVAILABLE FREE TECHNOLOGY (MOBILE APP'S, ETC).

CARPOOL/ VANPOOL LOCATIONS:

- BUELLTON: PARK-N-RIDE LOT ON AVE OF FLAGS, SOUTH OF HWY 246 (X-ST: BEAR CREEK) LOMPOC: PUBLIC PARKING LOT AT OCEAN AVE AND J ST.
- SANTA MARIA/ ORCUTT: ORCUTT WEST PARK-N-RIDE (CLARK AVE/ FOXENWOOD WAY

3) EMPLOYEE/ CULTIVATION INFO

FARMING IS A 7 DAY/ WEEK OPERATION (MONDAY - SUNDAY) AND MAY OCCUR FROM SUNUP TO SUNDOWN ALTHOUGH REGULAR WEEKEND ACTIVITY IS NOT ANTICIPATED, THERE MAY BE TIMES (BASED ON WEATHER, PLANTING, BUSINESS CONDITIONS/NEEDS) THAT EMPLOYEE ACTIVITY WILL OCCUR ON WEEKENDS. PLANTING AND HARVEST PERIODS EACH WILL SEE INCREASED EMPLOYEE ACTIVITY OVER AN APPROXIMATE 2-4 WEEK

YOURS OF OPERATION WILL GENERALLY BE FROM 6:30 A.M. TO 4:00 P.M. MONDAY THROUGH FRIDAY, EXTENDED HOURS DURING PEAK TIMES MAY BE FROM 6:00 AM TO 8:00 PM DURING DAYLIGHT SAVINGS AND 7:00 AM TO 6:00 PM THE REMAINDER OF THE YEAR.

THE PLANTING PERIOD MAY CONSIST OF THE TILLING OF SOIL, THE ADDITION OF SOILAMENDMENTS, THE INSTALLATION OF HOOP STRUCTURES AND/OR SHADE CLOTH, THE CREATION OF PLANTING BEDS AND/OR PLACEMENT OF POTS, THE PLACEMENT OF IRRIGATION LINES, AND THE PLANTING OF SEEDS AND/OR CLONES.

THE HARVEST PERIOD WILL CONSIST OF THE CUTTING OF MATURE CANNABIS FLOWER (AND RELATED VEGETATIVE MATTER) IN THE FIELD.

THE PROJECT APPLICANT IS ANTICIPATING THREE (3) HARVESTS PER YEAR. IN GENERAL, THE APPLICANT ANTICIPATES THE FOLLOWING AGRICULTURAL CYCLES/ STAFFING LEVELS:

CULTIVATION:

HARVEST 1

MID-FEB - MID-MAR: DISK/ PREP SOIL/ INSTALL IRRIGATION/ INSTALL HOOPS/ PLANTING (WEATHER DEPENDENT; 4 WEEKS; 10-20 EMPLOYEES)

MID-MAR - MID-MAY: VEGETATIVE GROWTH/ WEEDING/SUN LEAVE REMOVAL/IRRIGATION ADJUSTMENTS (2 MONTHS: 1-5 EMPLOYEES)

MID-MAY - MID-JUN: HARVEST (4 WEEKS: 10-20 EMPLOYEES)

MID-MAY - MID-JUN: DISK/ PREP SOIL/INSTALL IRRIGATION/ PLANTING (4 WEEKS: 10-20 EMPLOYEES) MID-JUN - MID-AUG: VEGETATIVE GROWTH/ WEEDING/SUN LEAVE REMOVAL/IRRIGATION ADJUSTMENTS 2 MONTHS: 1-5 EMPLOYEES

MID-AUG - MID-SEPT: HARVEST (4 WEEKS; 10-20 EMPLOYEES)

MID-AUG - MID-SEPT: DISK/ PREP SOIL/INSTALL IRRIGATION/ INSTALL HOOPS/ PLANTING (4 WEEKS; 10-20 EMPLOYEES)

MID-SEPT - MID-NOV: VEGETATIVE GROWTH/ WEEDING/SUN LEAVE REMOVAL/IRRIGATION ADJUSTMENTS (2 MONTHS; 1-5 EMPLOYEES)

MID-NOV - MID-DEC: HARVEST/ WINTERIZATION (4 WEEKS: 10-20 EMPLOYEES)

SEASONAL STAFFING DURING THE PLANTING HARVEST PERIODS WILL RANGE BETWEEN 10-15 EMPLOYEES STAFFING AT OTHER TIMES OF YEAR WILL RANGE BETWEEN 1-5 EMPLOYEES.

PROCESSING/ PACKAGING: PROCESSING/ PACKAGING WILL OCCUR OFF SITE, ON-SITE CANNABIS PLANTS WILL BE REMOVED FROM THE FIELD AND WILL BE PLACED WITHIN TOTES, WHICH WILL THEN BE PLACED ON FLATBED TRUCKS AND/OR TRAILERS AND REMOVED FROM THE FIELD. HARVESTED CANNABIS WILL BE DELIVERED TO AN OFF-SITE PROCESSING LOCATION DURING BUSINESS HOURS.

4) TRIP GENERATION ESTIMATES

ONE TO FIVE (1-5) EMPLOYEES WILL BE PERMANENTLY STATIONED ON SITE.

EMPLOYEE TRIP ORIGINS/ DESTINATIONS:

THE APPLICANT ANTICIPATES THAT PERMANENT STAFF WILL BE BASED IN BUELLTON (0-10 MILE RADIUS), WHILE SEASONAL STAFF WILL BE BASED IN EITHER LOMPOC, BUELLTON/SOLVANG, AND/OR SANTA MARIA (0-35 MILE

MAIN CARPOOL SITE - PARK-N-RIDE PUBLIC PARKING LOT

AVE OF FLAGS, SOUTH OF HWY 246, X-ST: BEAR CREEK TO 2200 W. HWY 246) TO/ FROM PROJECT CULTIVATION SITE:

11 MILES

LOMPOC CARPOOL SITE - LOMPOC PUBLIC PARKING LOT (OCEAN A/E AND J ST TO 2200 W. HWY 246) TO/ FROM PROJECT CULTIVATION SITE:

SANTA MARIA/ ORCUTT CARPOOL SITE - ORCUTT WEST PARK-N-RIDE (CLARK AVE/ FOXENWOOD WAY TO 2200 W. HWY 246)

TO/ FROM PROJECT CULTIVATION SITE:

31 MILES ALTERNATIVE ROUTE:

CULTIVATION: THROUGHOUT THE THREE PROPOSED GROW SEASONS/ HARVESTS, APPROXIMATELY 1-5 PERMANENT STAFF WILL COMMUTE TO THE SITE APPROX. 5-7 TIMES/ WEEK, PERMANENT STAFF ARE ANTICIPATED TO CARPOOL TO THE SITE IN 1-2 PERSONAL VEHICLES

DURING PLANTING AND HARVEST PERIODS, THE 1-5 PERMANENT STAFF WILL BE SUPPLEMENTED BY APPROXIMATELY 10-15 ADDITIONAL SEASONAL STAFF TO ASSIST WITH LABOR-INTENSIVE EFFORTS. SEASONAL STAFF ARE ANTICIPATED TO CARPOOL TO THE SITE FROM THE PUBLIC PARKING LOT IN BUELLTON IN 2-3 PERSONAL VEHICLES.

TRANSPORT/ DISTRIBUTION:
CANNABIS WILL BE TRANSFERRED TO TRUCKS, TRAILERS, AND/OR VANS AND TRANSPORTED FROM THE SITE TO AN OFF-SITE FACILITY. APPROXIMATELY 1 TRIPIDAY, FOLLOWING ON-SITE HARVESTING, TO/FROM THE SITE TO AN OFF-

CULTIVATION - PLANTING

PERMANENT STAFF: 2 VEHICLES/DAY X 2 TRIPS = 4 AVERAGE DAILY TRIPS (ADT) SEASONAL STAFF: 3 VEHICLES/DAY X 2 TRIPS = 6 ADT

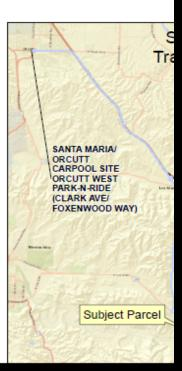
SUPPLY DELIVERIES: 1 VEHICLE/DAY X 2 TRIPS = 2 ADT TOTAL: 12 ADT

CULTIVATION - VEGETATIVE GROWTH/ IRRIGATION: PERMANENT STAFF: 2 VEHICLES/DAY X 1 TRIPS = 2 ADT TOTAL: 2 ADT

CULTIVATION - HARVEST

PERMANENT STAFF: 2 VEHICLES/DAY X 2 TRIPS = 4 ADT SEASONAL STAFF: 3 VEHICLES/DAY X 2 TRIPS - 6 ADT

TRANSPORT/ DISTRIBUTION: 1 VEHICLE/DAY X 2 TRIPS - 2 ADT



SITE TRANSPORTATION DEMAND MANAGEMENT PLAN (STDMP)

- STDMP is adequate and meets LUDC requirements.
- Project does not require access through an EDRN.