

# Board of Supervisors The Novel Coronavirus (COVID-19)

# July 7, 2020



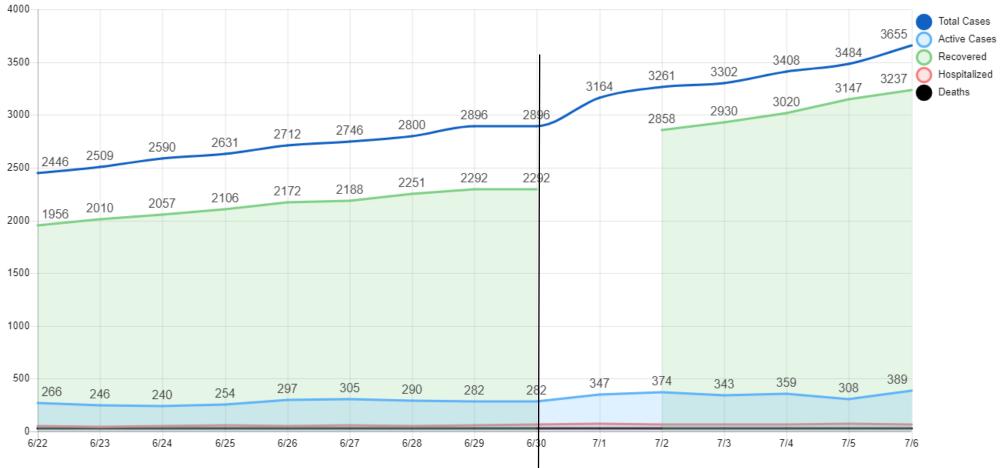
## **Briefing topics**

### County-wide data

CDPH Monitoring Project status



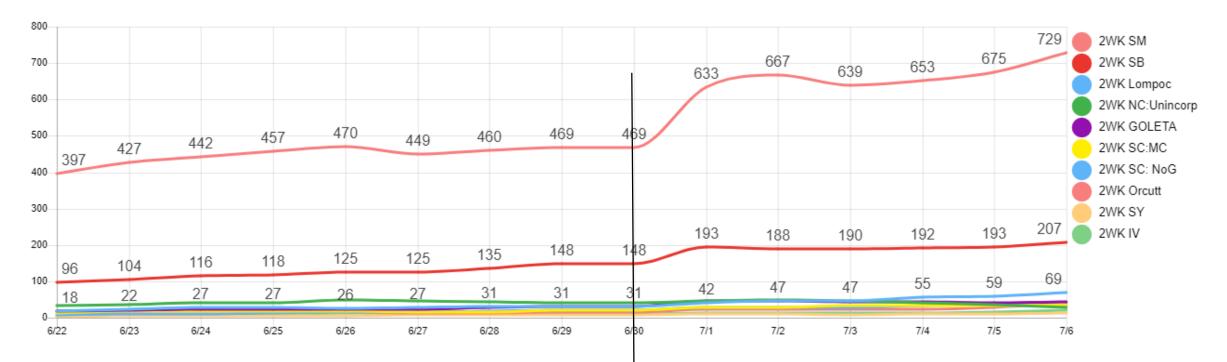
CASE STATUS



No new data reported for 6/30 due to change in databases used for case investigation



#### NEW CASES IN PAST 2 WEEKS: City-by-City



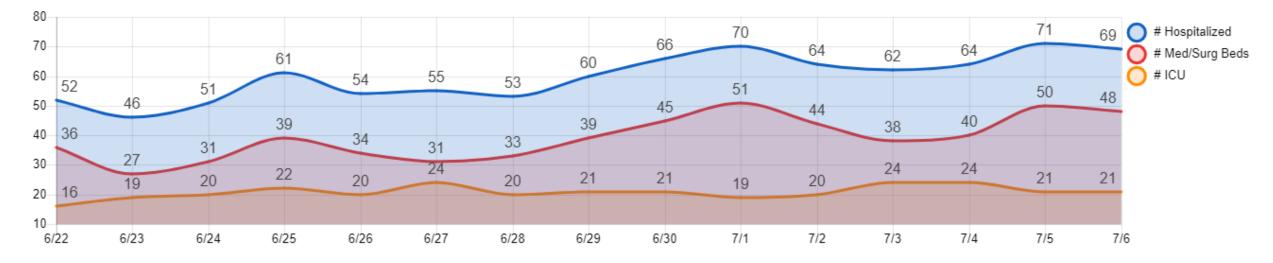
No new data reported for 6/30 due to change in databases used for case investigation



Geographic Area as of 7/6/2020	Daily Cases	Total Confirmed Cases	Recovered by Region	Active Cases by Region	Number of Deaths
SOUTH COUNTY UNINCORPORATED AREA includes communities of Montecito, Summerland and the City of Carpinteria		70	57	12	0
CITY OF SANTA BARBARA and the unincorporated area of Mission Canyon	22	390	328	60	3
CITY OF GOLETA	2	70	61	7	2
COMMUNITY OF ISLA VISTA	6	26	21	5	0
UNINCORPORATED AREA OF THE GOLETA VALLEY AND GAVIOTA	1	56	43	12	1
<b>SANTA YNEZ VALLEY</b> including the Cities of Solvang & Buellton, and the communities of Santa Ynez, Los Alamos, Los Olivos and Ballard	3	28	23	5	0
CITY OF LOMPOC and the communities of Mission Hills and Vandenberg Village	11	188	169	15	4
FEDERAL PRISON IN LOMPOC	0	994	991	0	3
CITY OF SANTA MARIA	97	1489	1259	216	15
COMMUNITY OF ORCUTT	11	104	84	19	0
<b>UNINCORPORATED AREAS</b> of Sisquoc, Casmalia, Garey, Cuyama, New Cuyama, and the City of Guadalupe	7	137	119	17	1
Out of County	_	_	0	0	_
Pending	5	103	82	21	_
Total	171	3655	3237	389	29



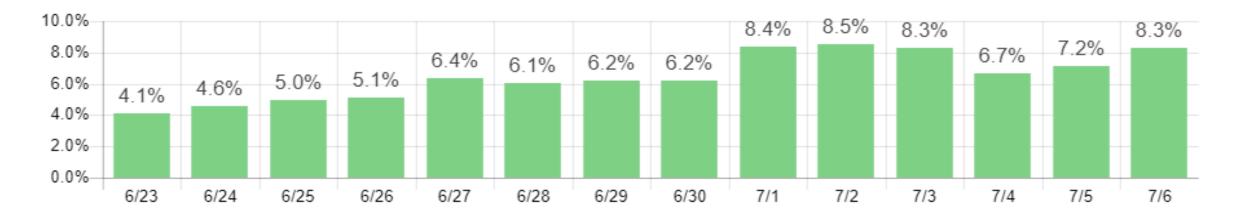
#### **Hospital Census**



Healthcare capacity		
Percent of medical/surgical beds currently available	<b>Moderately Concerning</b>	33%
Percent of ICU beds currently available	Less Concerning	48.7%
Percent of ventilators currently available	Less Concerning	83.9%
Percent of hospitals with >14 days of PPE on hand	More Concerning	60%
Percent of hospitalized patients that are COVID+	Less Concerning	17.8%
Count of hospitalized patients that are COVID+		69.0



#### WEEKLY COMMUNITY POSITIVITY RATE





## CDPH Monitoring Status: 21 days

CDPH Monitoring Metrics									
		Elevated Disease		Increasing	Limited Hospital Capacit				
		Transmission		Hospitalization					
County	Avg # tests per day (per 100,000 populatio n) (7 day average		Testing positivity (%) (7 day average with a 7 day lag)	day avg COVID+	% ICU beds currently available	% Ventilators currently available			
Threshold SBC Status as of 7/5	with a 7 <150 per 100,000	>25 per 100,000	>8%	>10%	<20%	<25%			
	238	207	8.3%						
Actual				9%	49%	84%			



## Outreach

### Latinx and Indigenous Migrant COVID-19 Response

- Task Force: March 24<sup>th</sup>...first meeting
- Steering Committee (MS, CAUSE, MICOP, SBCPHD, El Centro/Language Justice Associate)
- Mental Health Working Group
- Farmworker Working Group
- Public health videos in Indigenous Languages
- Community grants to support work
- UCSB students supporting effort
- Public Square Equity Project

### Black American Community and Asian American Community Outreach

### >Ag Sector meetings

- Growers
- Farmworker Advocacy Groups
- Focused Community Testing
  - Guadalupe
  - Cuyama



## **Education & Enforcement**

### Health Officer Orders

- Health & Safety Code § 101029 provides broad authority for the Sheriff and "Every peace officer of every political subdivision of the county" -- city police -- to enforce Local Health Officer orders concerning COVID-19.
- Environmental Health Services activities
- Code Enforcement activities



### STRONGER

### **TOGETHER.**

### SAFELY APART.