

Board of Supervisors The Novel Coronavirus (COVID-19)

July 14, 2020



Briefing topics

County-wide data

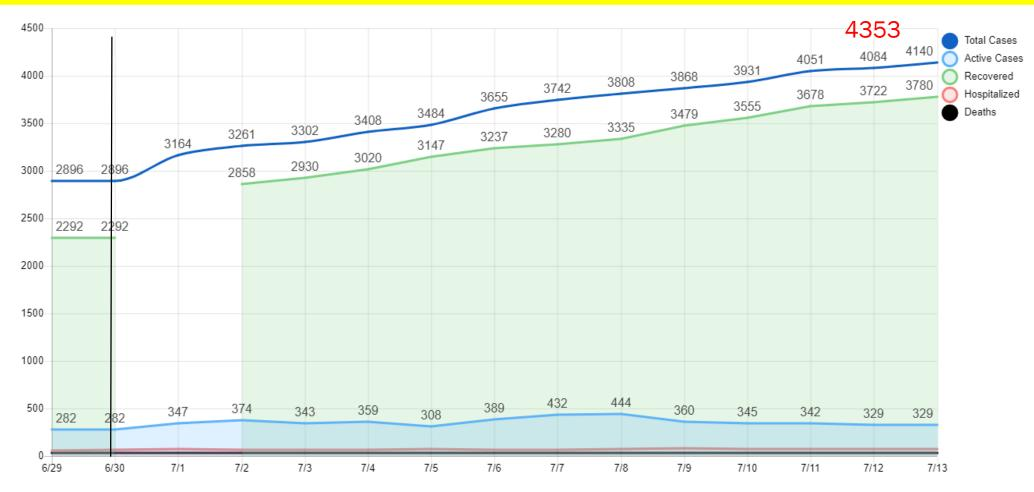
- CDPH Monitoring Project status
- > Best practices in congregate setting
- New State Orders Restricting Indoor Operations



Santa Barbara County COVID-19 By The Numbers

CASE STATUS

Santa Barbara County

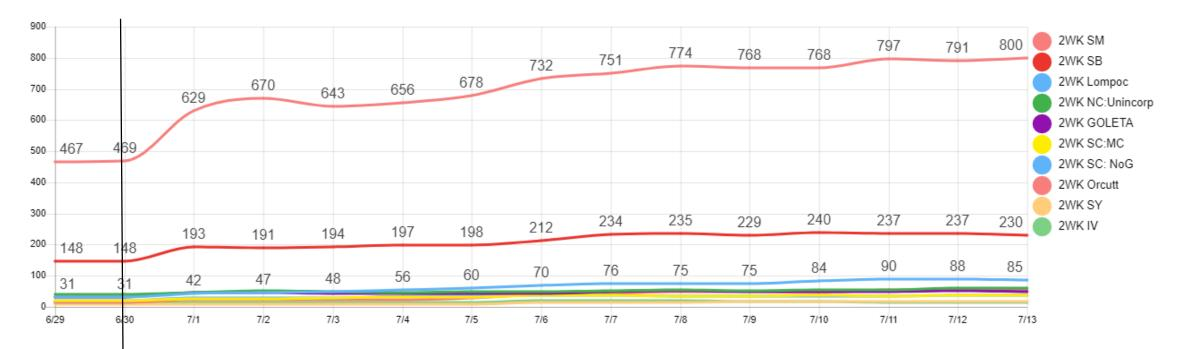


No new data reported for 6/30 due to change in

databases used for case investigation

Santa Barbara County COVID-19 By The Numbers

NEW CASES IN PAST 2 WEEKS: City-by-City

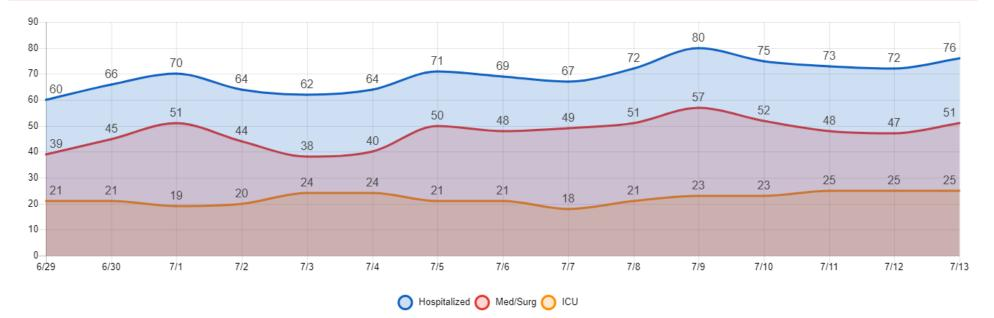


No new data reported for 6/30 due to change in databases used for case investigation



Santa Barbara County COVID-19 By The Numbers

COVID+ HOSPITALIZATIONS



CDPH Monitoring Metrics: Healthcare capacity						
Percent of medical/surgical beds currently available	Moderately Concerning	<mark>g</mark> 34.3%				
Percent of ICU beds currently available	Less Concerning	38%				
Percent of ventilators currently available	Less Concerning	80%				
Percent of hospitals with >14 days of PPE on hand	More Concerning	60%				



CDPH Monitoring Metrics: Trends

DATA AS OF 7.10.20



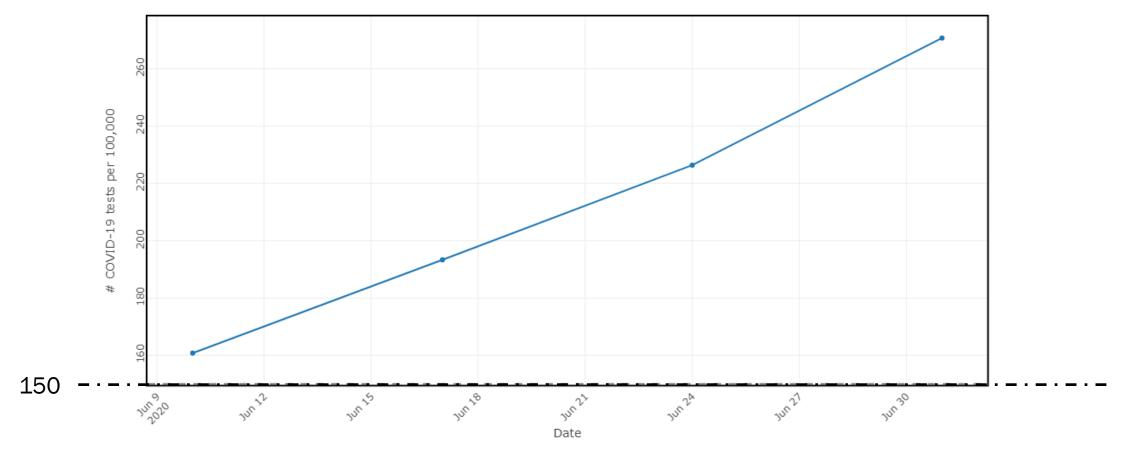
CDPH Monitoring Status: 7/14 is 29th day

CDPH Monitoring Metrics								
	Avg # tests per day (per 100,000 population) (7 day average with a 7 day lag)	Elevated Disease Transmission		Increasing Hospitalization	Limited Hospital Capacity			
County		Case rate per 100,000 (14 days)	Testing positivity (%) (7 day average with a 7 day lag)	% Change in 3- day avg COVID+ hospitalized patients	% ICU beds currently available	% Ventilators currently available		
Threshold								
(Concern	<150 per	>25 per						
Level)	100,000	100,000	>8%	>10%	<20%	<25%		
SBC Status as of 7/13	239	242	9.6%	-2%	38%	80%		



Average Number of Tests per Day

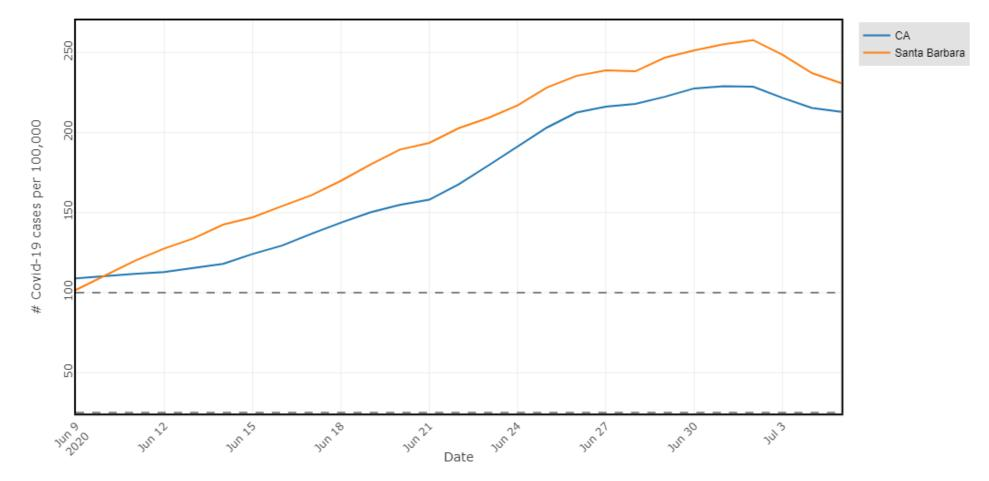
7-Day Average Testing Rate (7 day lag)





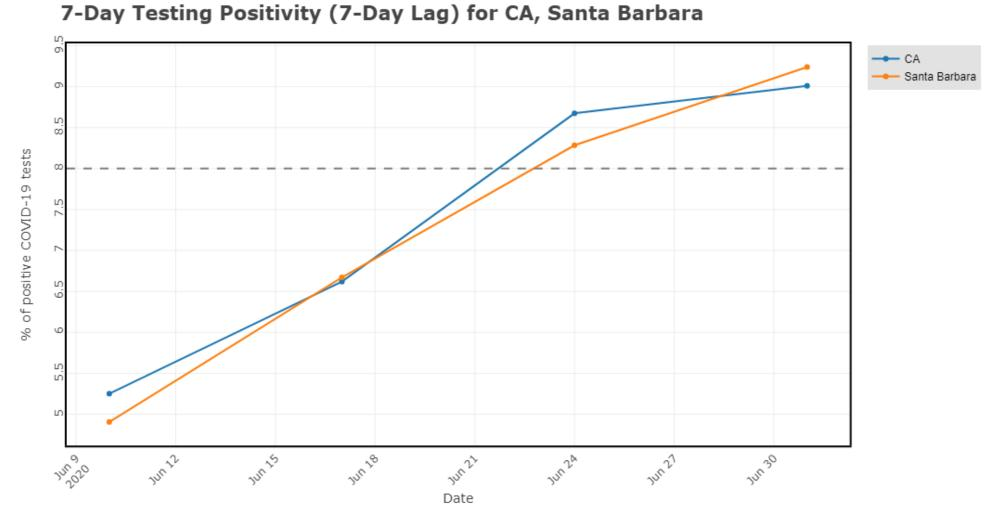
Elevated Disease Transmission

14-day Average Case Rate (3-day lag)





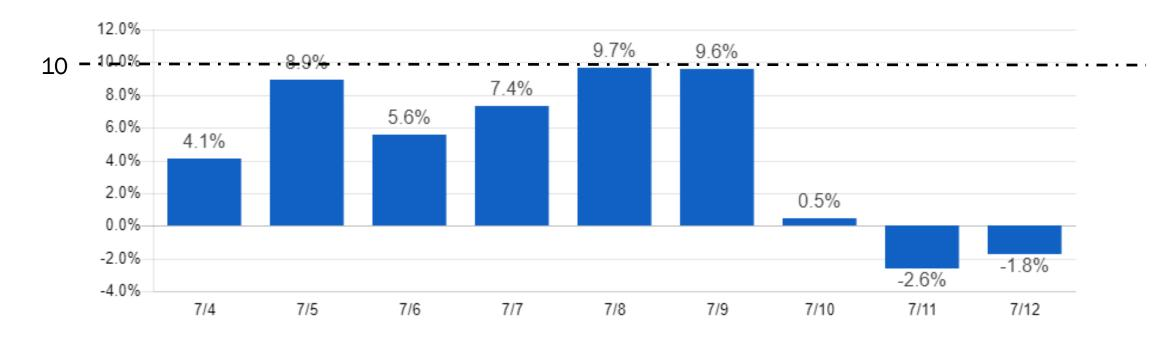
Elevated Disease Transmission





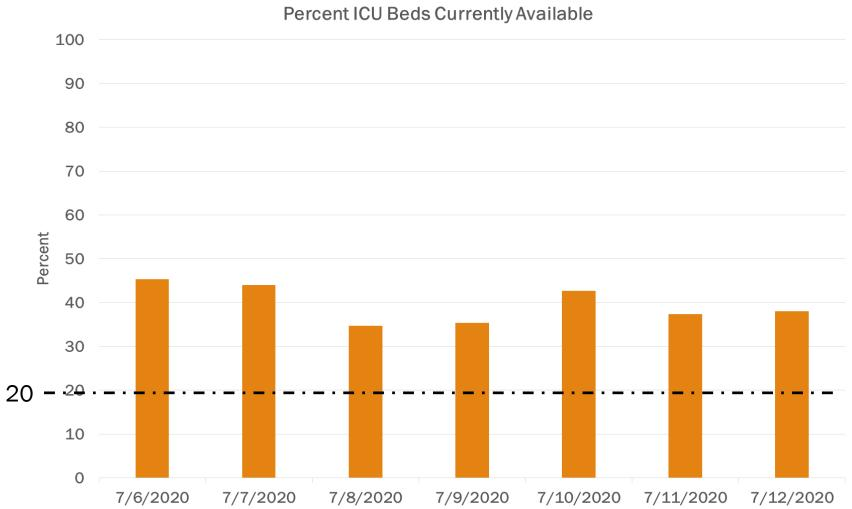
Increasing hospitalization

CDPH: % Change in 3-day Average Hospitalizations



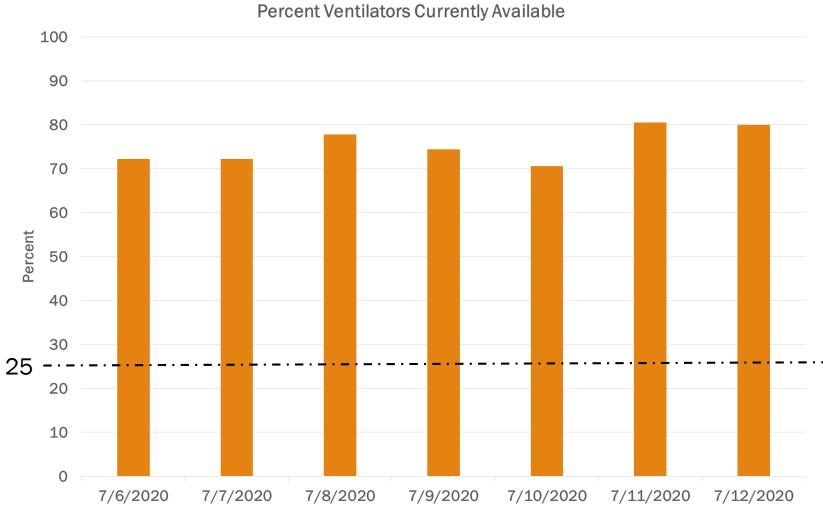


Limited Hospital Capacity





Limited Hospital Capacity





Congregate Settings



Congregate Settings-Best Practices

- Environments-close proximity for either a limited or extended period of time
- Shelters (Homeless, Domestic Violence), Skilled Nursing (LTCF), Corrections (Jails/Prisons, Juvenile Institutions), Schools (Dormitories)
- Administrative/Environmental Protocols
 - Temperature/Symptom Screening
 - Physical Distancing
 - Face Coverings
 - Cleaning/Disinfection

Education



Congregate Settings: Best Practices

Congregate (residential) vs. Congregate (community)

- Outbreak Defined
- Confirmed Case/Contact Tracing
- Isolation/Quarantine
- ➢Testing weekly x2
- Surveillance



Congregate Settings: Best Practices

Reporting to Public Health

Coordination of Testing

Coordination of Isolation/Quarantine

Communications (Internal, External, Public)



New State Orders



New Statewide Order

Close indoor operations:

- •Dine-in restaurants
- •Wineries and tasting rooms
- Movie theaters
- •Family entertainment centers (for example: bowling alleys, miniature golf, and arcades)
- Zoos and museums
- Cardrooms
- Bars, brewpubs, breweries, and pubs must close all operations both indoor and outdoor statewide, unless they are offering sit-down, outdoor dine-in meals. Alcohol can only be sold in the same transaction as a meal.



Closure of Additional Indoor Operations for Counties on Monitoring List

- Fitness centers
- > Worship services
- Protests
- Offices for non-essential sectors
- > Personal care services, like nail salons, body waxing, and tattoo parlors
- Hair salons and barbershops
- Malls



STRONGER

TOGETHER.

SAFELY APART.