

Board of Supervisors The Novel Coronavirus (COVID-19)

January 26, 2021



Briefing Topics

Santa Barbara County COVID-19 Data

- >Blueprint Metrics
- Vaccination Efforts



Cumulative Cases

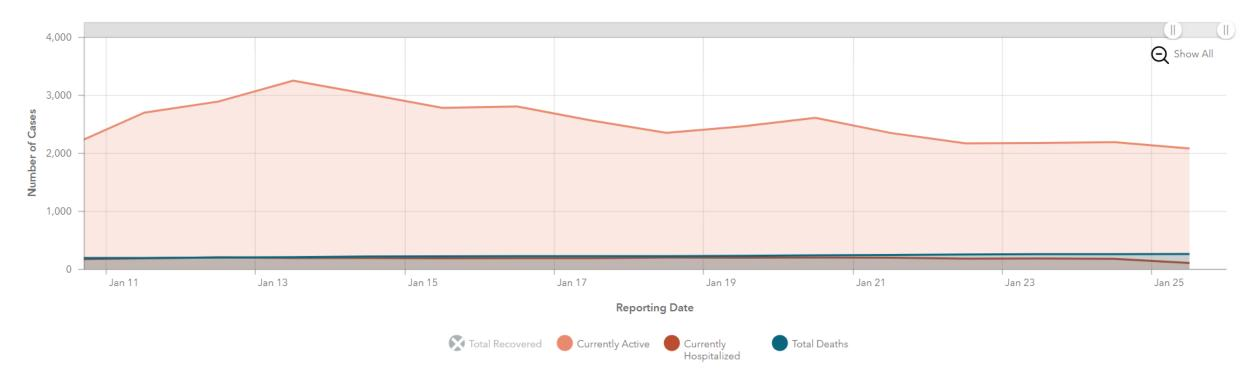
Includes Lompoc Federal Correctional Complex (FCC)



Reporting Date



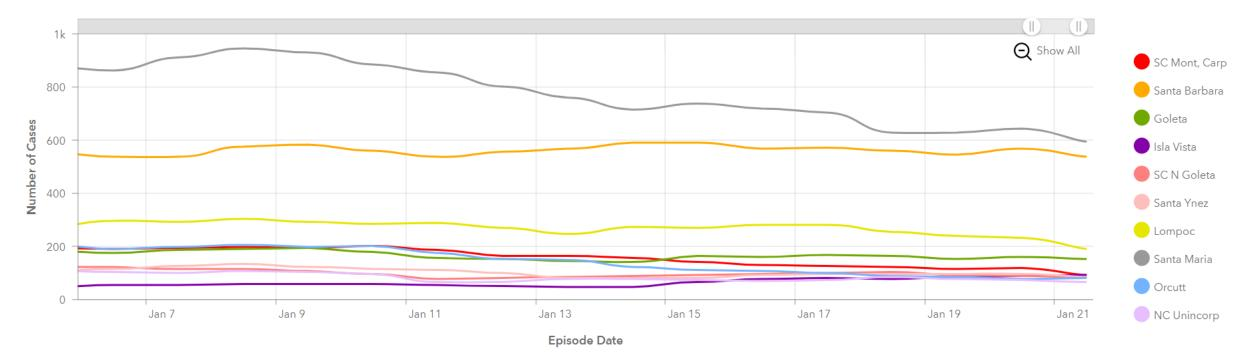
Case Status





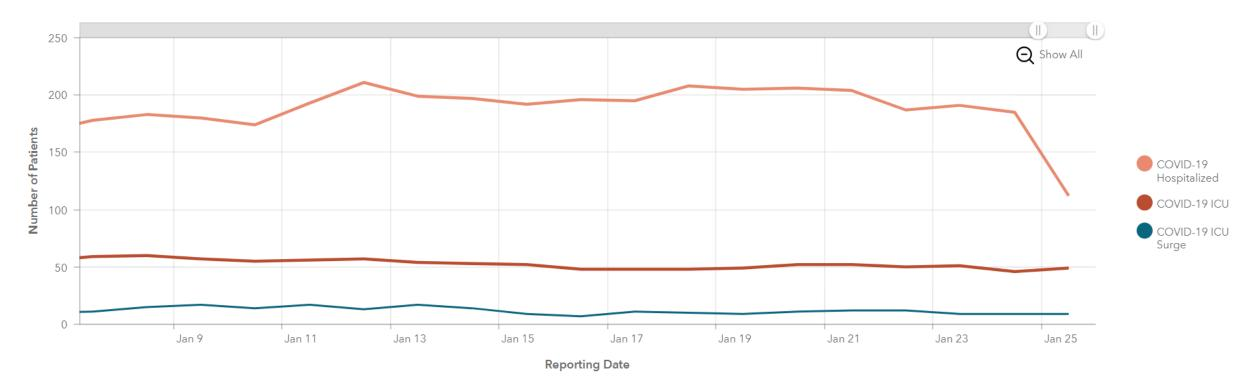
7-Day Rolling Sum of New Cases by Area

Not including Lompoc Federal Correctional Complex





Adult COVID-19 Patients Hospitalized



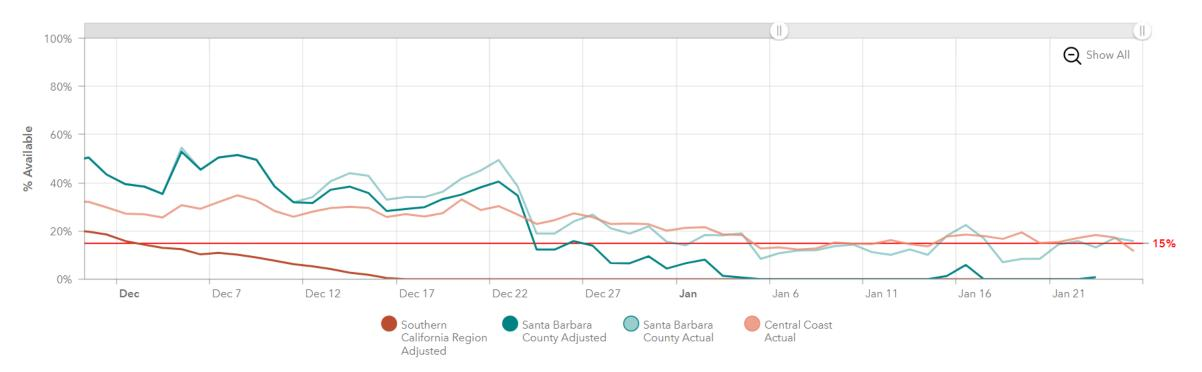


1

ICU Capacity

Staffed Adult ICU Bed Availability

Regional Stay at Home Order lifted 1/25. Adjusted ICU not reported after 1/22

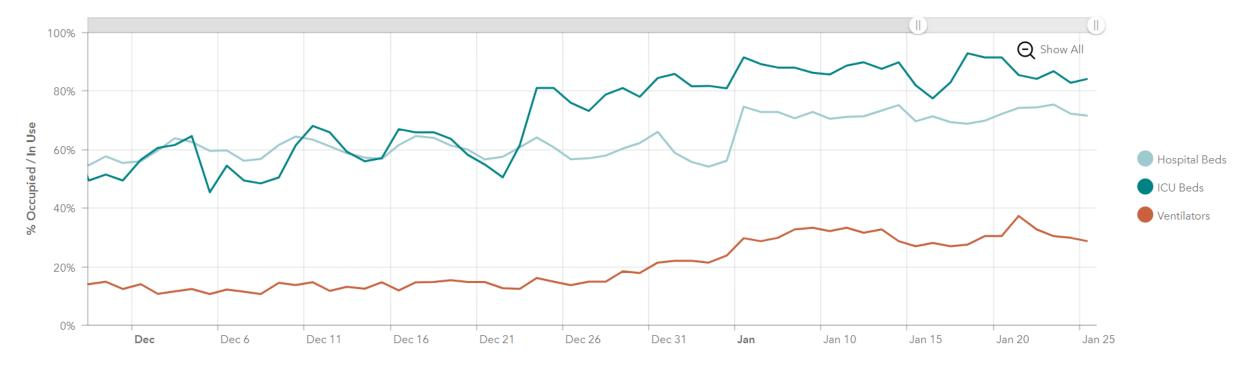




% of Hospital and ICU Beds Occupied

% of Hospital and ICU Beds Occupied

Not including ICU Surge Beds



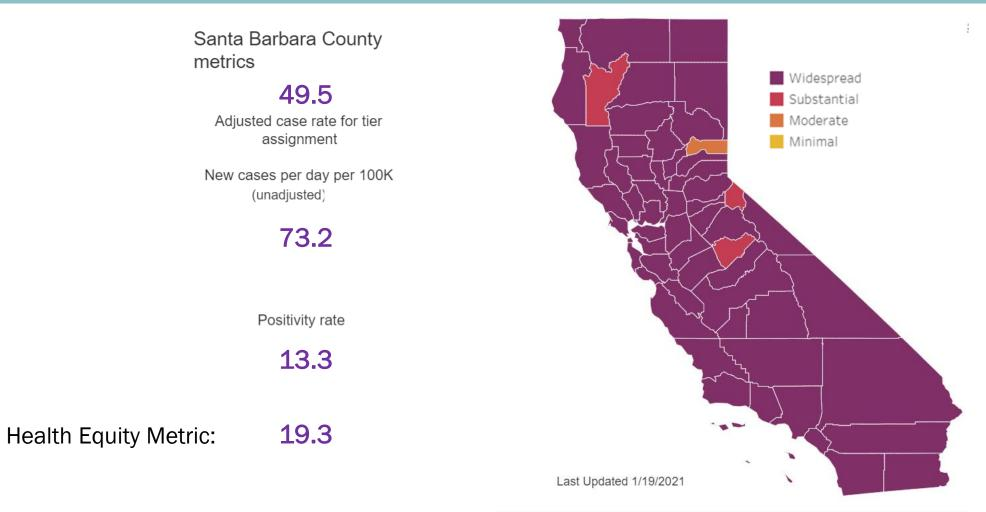


Blueprint for a Safer Economy

DATA AS OF 1.26.21



ANTICIPATED CDPH Monitoring Status: 1/26

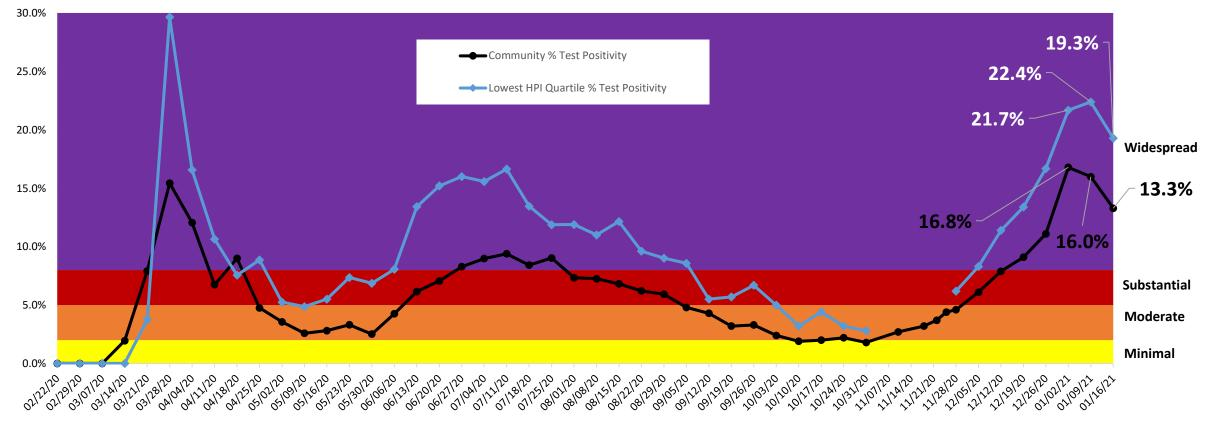


All data and tier assignments are based on results from week ending Jan 16, 2021



ANTICIPATED: Blueprint Metrics for 1/26/21

Santa Barbara County 7-day Average Community Test Positivity Percent

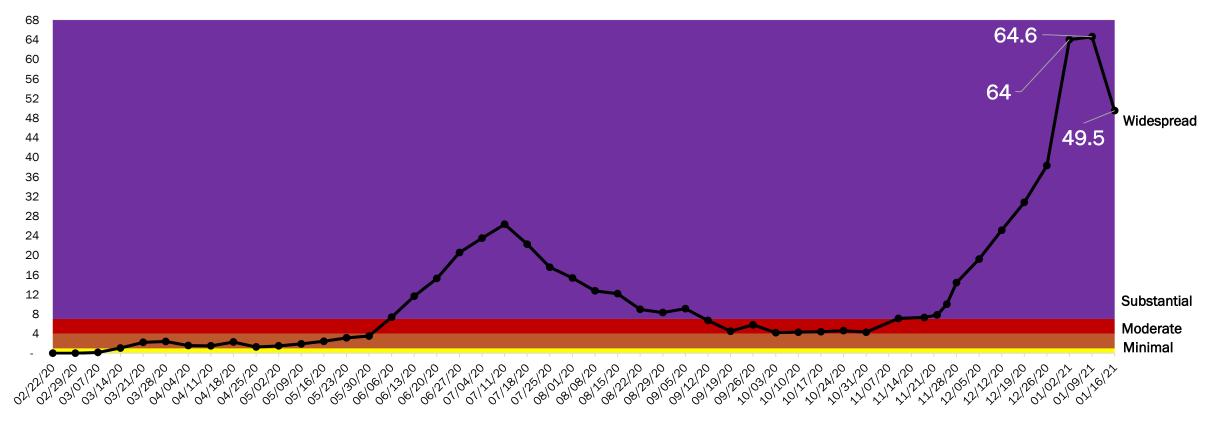


As of 11/15, CDPH changed the Case Rate and Testing Positivity metrics to reflect a 4-day lag instead of a 7-day lag. HPI data was not released the weeks with 4-day lag data. As of 11/28 data, the State reverted back to the 7-day lag.



ANTICIPATED: Blueprint Metrics for 1/26/21

Santa Barbara County 7-day Average Adjusted* Case Rate per 100,000 Community Residents



* Case rates as of 8/29 to current have been adjusted based on State metrics; As of 11/15 CDPH changed the Case Rate and Testing Positivity metrics to reflect a 4-day lag instead of a 7-day lag. As of 11/28 data, the State reverted back to the 7-day lag.



Health Officer Order: Allowable Today

Sector/Activity	Parameters		
Private gathering	Limited to 3 households; outdoors only; masking & social distancing		
Family Entertainment Centers	Open for outdoor operations @ 50%		
Museum, zoos, aquariums	Open for outdoor operations		
Restaurants; bars & wineries that serve meals	Open for outdoor operations		
Miniature golf, go karts, batting cages	Open for outdoor operations @ 50%		
Outdoor recreational activity	Open		
Hotels, Motels	Tourism and individual travel allowed		
Fitness facilities	Open for outdoor operations		
Personal Care	Open at 25% indoor capacity		
Faith-based services	Outdoor operations only		
Indoor mall, shopping center, lower-risk retail	Open at 25% indoor capacity; food courts, and common areas closed		



Vaccine Distribution



Vaccine Distribution To Providers



Location	Doses	% of Doses
Carpinteria	900	2%
County Wide	8,800	20%
Lompoc	4,600	10%
Santa Barbara	19,500	43%
Santa Maria	11,025	25%
Total	44,825	100%
Marian Medical Center*	12,955	

*As part of CDPH allocation as a Multi-County Entity



Community Provider Distribution Sites

Community Provider Distribution Sites	Doses	% of Doses
Clinics	18,700	42%
Health Care Providers	400	1%
Hospitals	22525	50%
Pharmacies	3200	7%
Total	44825	100%



Clinics: Vaccinating HCWs & Patients 75+

NAME	# of Sites
American Health Clinic	1
Community Health Centers of the Central Coast, Inc	1
Fresenius Kidney Care Santa Barbara	1
Sansum Clinic- Pesetas	1
SBC Jail - Wellpath	1
SBC Health Care Centers	5
Santa Barbara Pulmonary Associates	1
SB Neighborhood Clinics	4
The MedCenter	1
UCSB Student Health	1
Sansum Diabetes Research Institute	1
TOTAL	18



Health Care Providers: Vaccinating Patients 75+

NAME		# of Sites
Bordofsky, Trautwein, Rubio		1
Central Coast Family Care		6
Cristopher Geiler, MD		1
Dennis H. Baker, MD, Inc		1
-	Total	9



Hospitals: Vaccinating HCW and 75+

NAME	# of Sites
Cottage Hospital	1
Lompoc Valley Medical Center	1
Marian Regional Medical Center	1
Tota	al 3



Pharmacies: Vaccinating HCW and 75+

NAME		# of Sites
Ralph's Pharmacy		1
Savon's		4
Von's Pharmacy		2
	Total	7



STRONGER

TOGETHER.

SAFELY APART.