

# Board of Supervisors The Novel Coronavirus (COVID-19)

## February 2, 2021

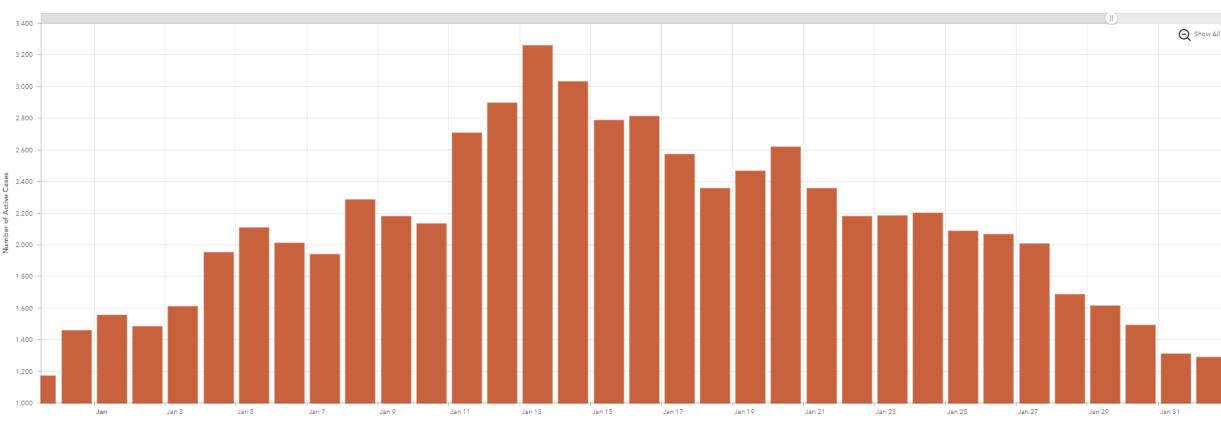


### **Briefing Topics**

Santa Barbara County COVID-19 Data

- >Blueprint Metrics
- Vaccination Efforts
- School Plans
- Consideration of Acceptance of State Emergency Rental Assistance Program and Submission of Expression of Intent





Daily Count of Active Cases Includes Lompoc Federal Correctional Complex (FCC)

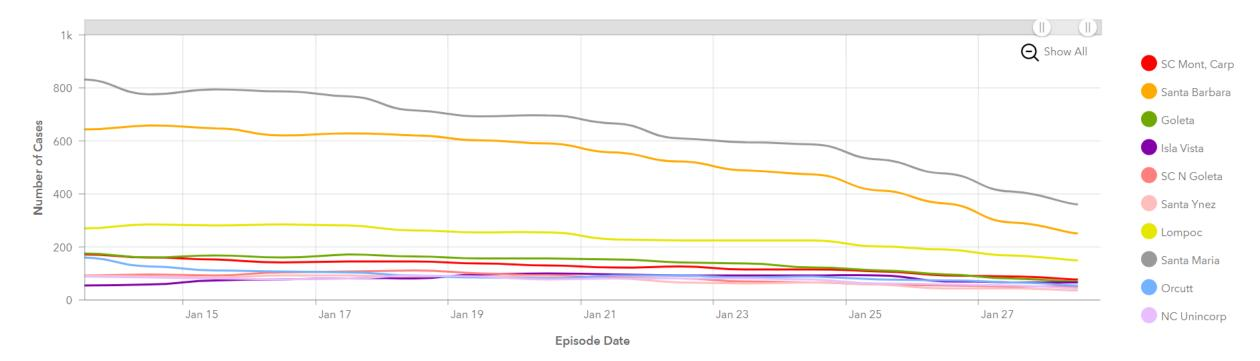
Reporting Date

SBCPHD.ORG



#### 7-Day Rolling Sum of New Cases by Area

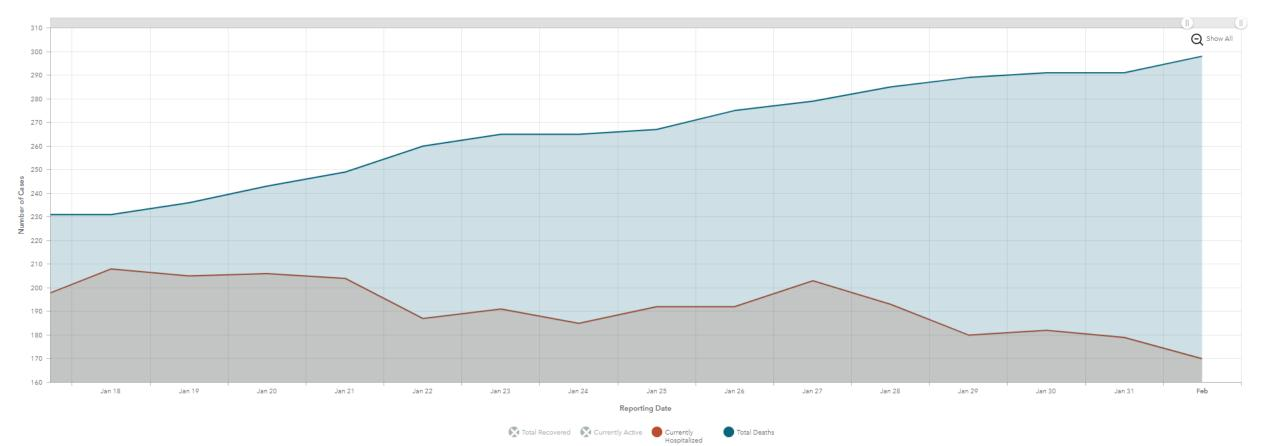
Not including Lompoc Federal Correctional Complex



SBCPHD.ORG



Case Status



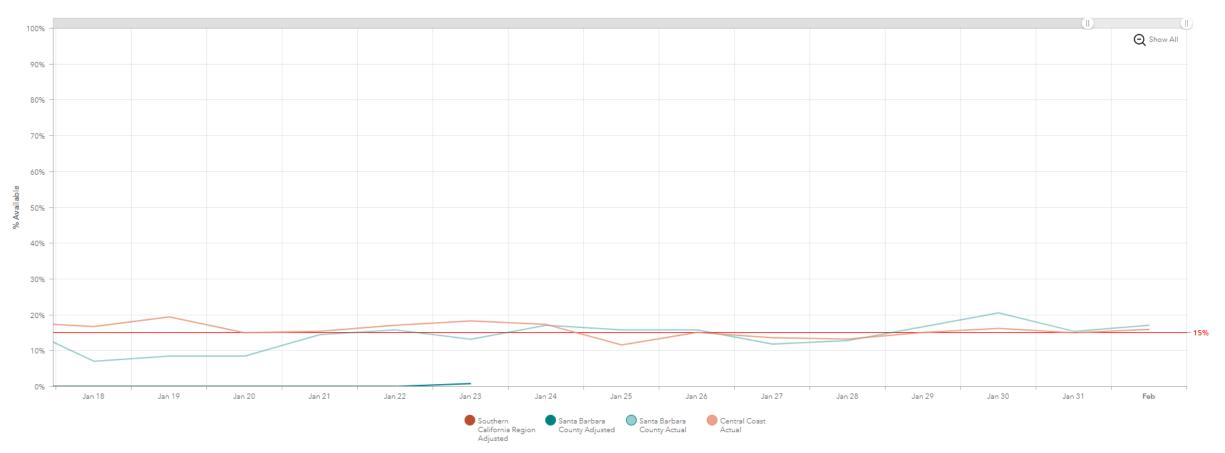
SBCPHD.ORG



5

Staffed Adult ICU Bed Availability

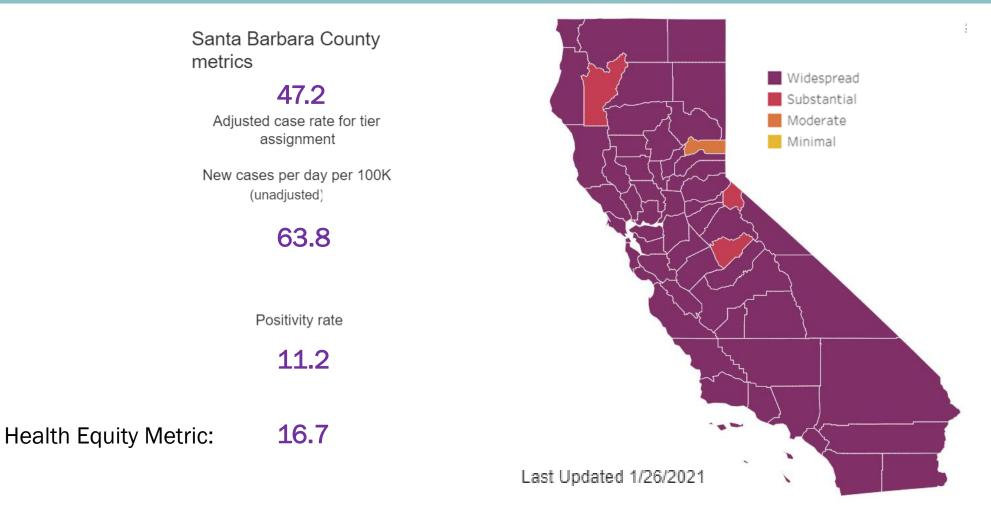
Regional Stay at Home Order lifted 1/25. Adjusted ICU not reported after 1/22



SBCPHD.ORG



#### **ANTICIPATED** CDPH Monitoring Status: 2/2/21

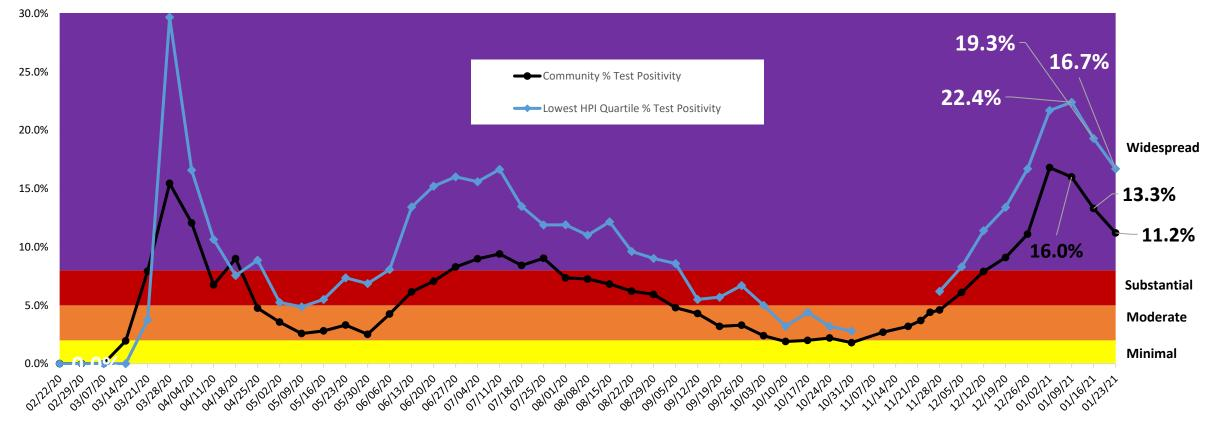


All data and tier assignments are based on results from week ending Jan 23



### **ANTICIPATED:** Blueprint Metrics for 2/2/21

Santa Barbara County 7-day Average Community Test Positivity Percent

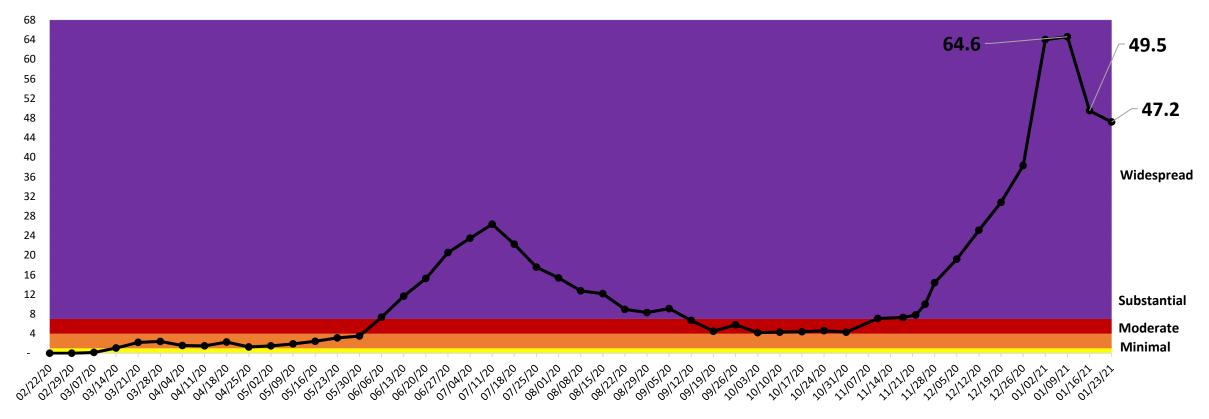


As of 11/15, CDPH changed the Case Rate and Testing Positivity metrics to reflect a 4-day lag instead of a 7-day lag. HPI data was not released the weeks with 4-day lag data. As of 11/28 data, the State reverted back to the 7-day lag.



### **ANTICIPATED:** Blueprint Metrics for 2/2/21

Santa Barbara County 7-day Average Adjusted\* Case Rate per 100,000 Community Residents



\* Case rates as of 8/29 to current have been adjusted based on State metrics; As of 11/15 CDPH changed the Case Rate and Testing Positivity metrics to reflect a 4-day lag instead of a 7-day lag. As of 11/28 data, the State reverted back to the 7-day lag.



### **Stopping the spread**

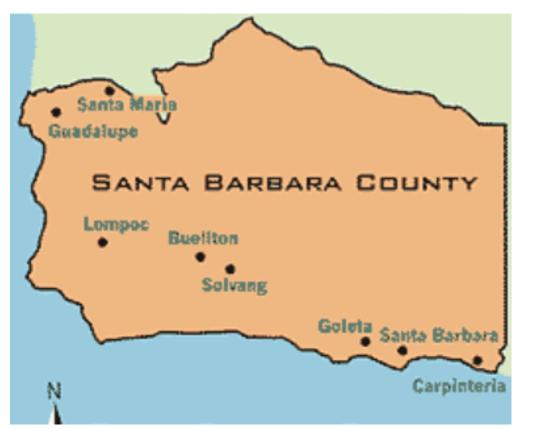




# **Vaccine Distribution**



#### **Vaccine Distribution by City**



Location	Doses	% of Doses	
Carpinteria	600	1%	
County Wide	10,260	20%	
Lompoc	5,000	10%	
Santa Barbara	22,915	44%	
Santa Maria	12,600	25%	
Total	51,375	100%	
Marian Medical Center*	12,955+		
*As part of CDPH allocation as a Multi-County Entity			



#### **Community Provider Distribution Sites**

Community Provider Distribution Sites	Doses	% of Doses
Clinics	10,880	21%
Public Health Vaccination Sites	9,820	19%
Health Care Providers	1,800	4%
Hospitals	25,375	49%
Pharmacies	3,500	7%
Total	51,375	100%



### **COVID-19 Vaccinations: as of 2/1/2021**

Total Doses Allocated	Total Doses Ordered
51,375	51,375
Total Doses Administered	Administered
38,334	86% of received; or 75% of ordered



# **School Plans**



### **School Reopening Plans**

- 1. Lompoc Unified School District
- 2. Buellton Unified School District
- 3. Santa Barbara Unified School District
- 4. Goleta Unified School District
- 5. Vista Del Mar Union School District
- 6. Orcutt Union School District



#### **STRONGER**

#### **TOGETHER.**

#### SAFELY APART.



#### Consideration of Acceptance of State Emergency Rental Assistance Program and Submission of Expression of Intent

FEBRUARY 2, 2021

# January 28, 2021 State Approval of COVID-19 Tenant Relief Act (SB91)

•Extends residential eviction protections through June 30, 2021

•Creates unified statewide mechanism to deploy the \$2.6 billion in Federal Emergency Rental Assistance program (ERAP)

•Should County accept, it would receive \$14,291,558 set aside of State Rental Assistance Program funds in addition to \$13,373,876 already received directly through the U.S. Treasury allocation

• Provides for Additional tenant protection measures

•Requires landlords to forgive 20% of accumulated rental arrears in exchange for 80% of payment through State ERAP. Landlords paid for unpaid rent from 4/1/20-3/31/21. Landlords must accepts as payment in full for all rental debt for that period. Tenants required to pay 25% of rent due between 9/1/20-6/31/21

Federal Program

#### State Program

- 90% must be used for rent, rental arrears, utilities, utility arrears, and other housing expenses
- 10% can be used for administration, program delivery and case management
- Qualifying households must be at 80% Area Median Income (AMI), household has qualified for unemployment benefits, or attests to reduction in income due to COVID-19.
- Prioritizes households at 50% AMI with risk of homelessness
- Federal program under County/United Way administration provides for 3 month rent subsidy, up to \$6,000 per household, and emergency utility payments with option to reapply for additional 3 months for up to 15 months.
- Federal obligation deadlines: 65% by 9/30/21, expensed by 12/31/21.

- Mirrors federal program on 90% for rent, rental arrears, utilities, utility arrears, and other housing expenses
- 8.5% of State allocation can be used for administration, program delivery and case management
- Mirrors federal program, State program provides for "rounds" for 1<sup>st</sup> round is for 50% AMI, 2<sup>nd</sup> round for households impacted by COVID-19, 3<sup>rd</sup> round for households at 80% AMI
- Also prioritizes households at 50% AMI and allows for local prioritization and more specifically targets households within this category.
- •State Program currently has no cap on amount of assistance per household. Both State and federal programs prioritize rent arrears for payment first.
- •State obligation deadlines: 65% by 6/1/21, expensed by 8/1/21

#### 3 Options:

#### 1. Consolidated Program - State Administered:

- Combine the County's pending \$14.3 million funding allocation from the State with the \$13.3 million in funding already received directly from the U.S. Treasury;
- Consolidated program managed on behalf of County residents by a Community Development Financial Institution partnered with the State;
- Program criteria adheres to more restrictive State program design and deadlines; or

#### 2. Consolidated Program - County Administered:

- County elects to accept \$14.3 million in State allocation submits non-binding Expression of Intent by 2/3/21 with formal notification due to the State by 2/12/21;
- County agrees to administer County's combined share of State allocation <u>and</u> direct federal funding under the more restrictive State program design and deadlines; or

#### 3. Hybrid Program Delivery Model: (Recommended)

- State administers the \$14.3 million allocation aimed at County residents under their program criteria;
- County administers \$13.3 million in direct federal funding for a local rental assistance program consistent with the more broad federal guidelines;
- County program able to be implemented more rapidly, getting funding to those in need sooner.