

Board of Supervisors The Novel Coronavirus (COVID-19)

March 2, 2021



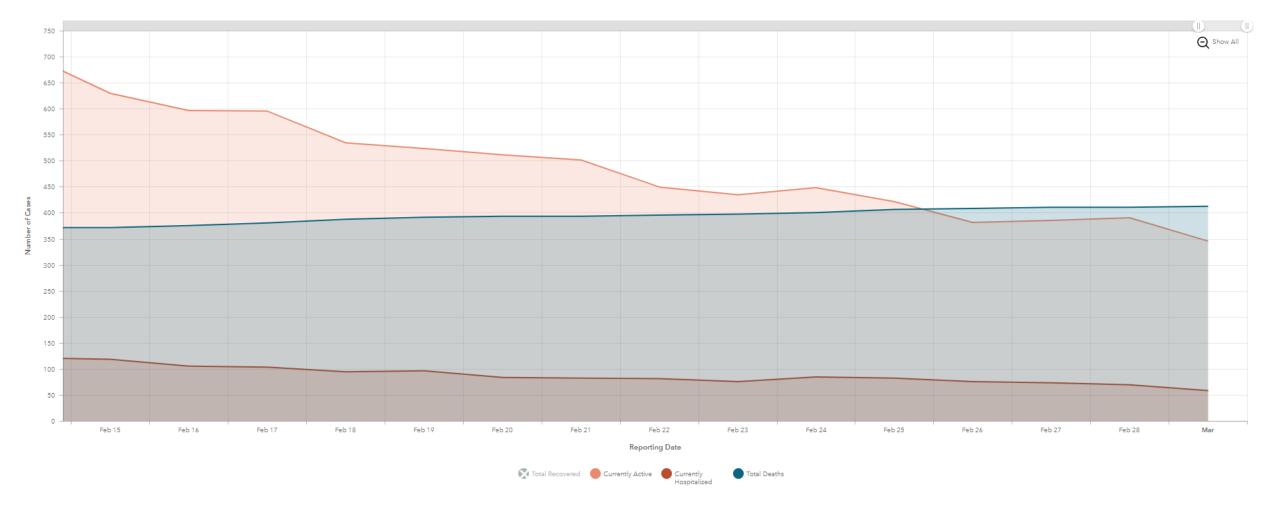
Briefing Topics

- Santa Barbara County COVID-19 Data
- ➤ Blueprint metrics
- **►** Vaccination Efforts
- >School Plans
- ➤ COVID-19 Compliance



Santa Barbara County COVID-19 Data

Case Status

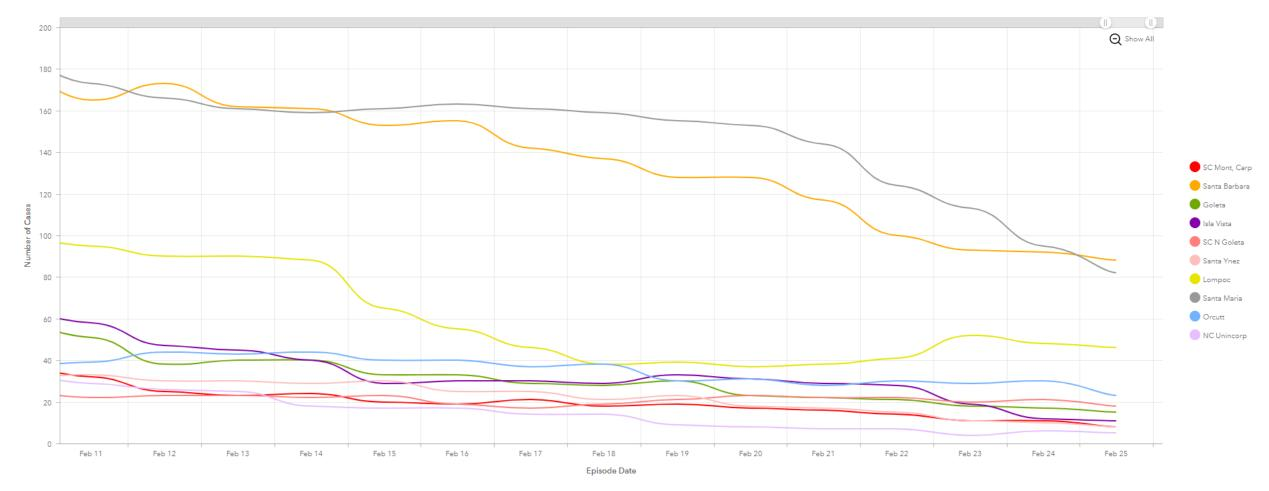




Santa Barbara County COVID-19 Data

7-Day Rolling Sum of New Cases by Area

Not including Lompoc Federal Correctional Complex





ANTICIPATED CDPH Monitoring Status: 3/02/21

Santa Barbara County metrics

13

Adjusted case rate for tier assignment

New cases per day per 100K (unadjusted)

15

Positivity rate

5.1

Health Equity Metric: 8.2

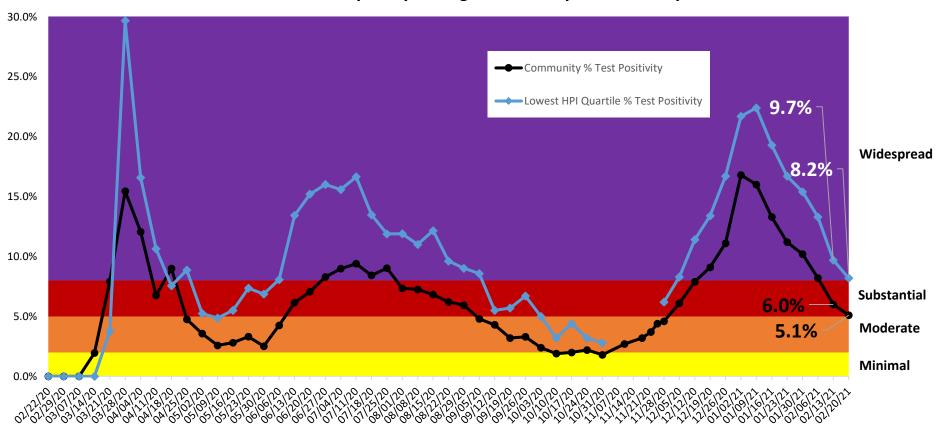


All data and tier assignments are based on results from week ending February 20



ANTICIPATED: Blueprint Metrics for 3/02/21

Santa Barbara County 7-day Average Community Test Positivity Percent

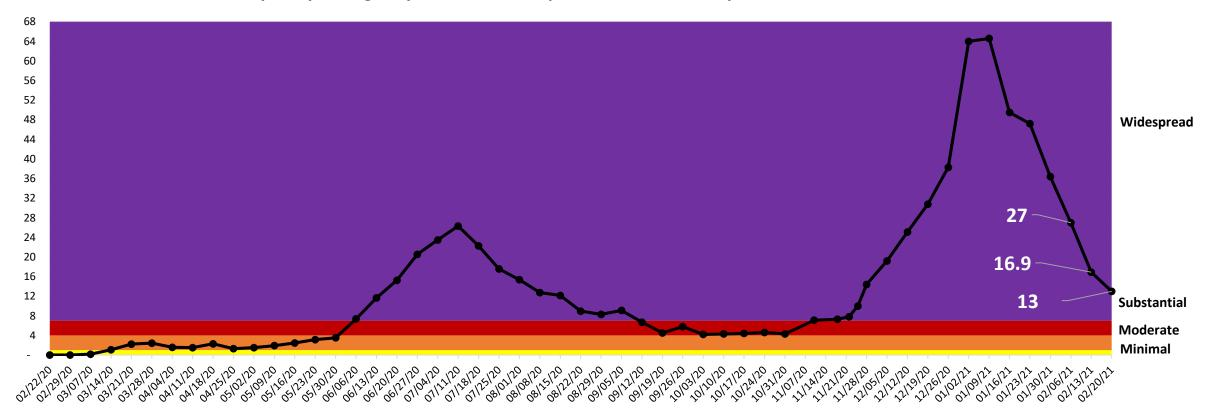


As of 11/15, CDPH changed the Case Rate and Testing Positivity metrics to reflect a 4-day lag instead of a 7-day lag. HPI data was not released the weeks with 4-day lag data. As of 11/28 data, the State reverted back to the 7-day lag.



ANTICIPATED: Blueprint Metrics for 3/02/21

Santa Barbara County 7-day Average Adjusted* Case Rate per 100,000 Community Residents



^{*} Case rates as of 8/29 to current have been adjusted based on State metrics; As of 11/15 CDPH changed the Case Rate and Testing Positivity metrics to reflect a 4-day lag instead of a 7-day lag.

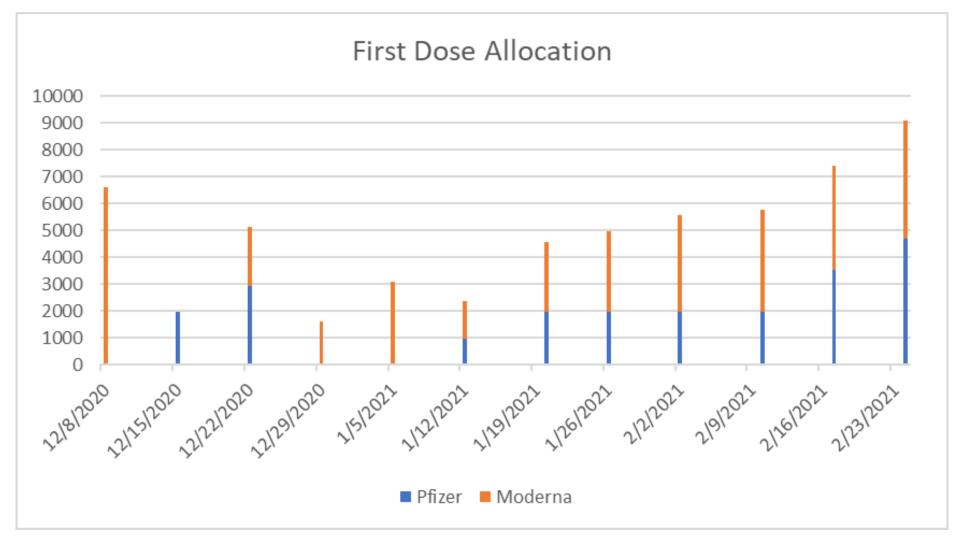
update on 3/1/21



Vaccination Efforts



Vaccine Allocation





Farmworker Vaccination Pilot

- ➤ Goal: Work through the cultural and linguistic barriers faced at vaccination clinics in order to respond to the unique needs of the communities represented
- Partners: CAUSE, MICOP, Herencia Indígena, Ag Commission, and the Growers/Shippers Association
- >496 vaccines given on Sunday 2/28 at the Santa Maria Health Care Center
- Health Education: information on legal, medical, and wellness support/services offered by the county and by partner organizations were provided to each individual. Masks, gloves, and hand sanitizer were also given.
- The majority of staff were bilingual, with 5 interpreters on hand to assist with Spanish and multiple Mixteco dialect translation services for health education, medical consultation, vaccination, and appointment registration



Vaccine Distribution

Still Eligible

Phase 1A

Healthcare, community health workers, emergency medical personnel, long-term care staff and residents; 75+

Eligible

Phase 1B

Adults 65+ years of age

NEWLY ELIGIBLE!

Phase 1B

Emergency Services
Food & Agriculture
Workers
Education & Child Care



70/30 Vaccine Distribution Plan

- >70% to health care system to serve 65+
 - Hospitals to serve 65+, Tk-12*; higher education
- >30% to Public Health Community Vaccination sites for sectors:
 - Food & Agricultural
 - Childcare
 - Emergency Services



70/30 Vaccine Distribution Plan

Education: TK- 12

- Priority Groups determined by school superintendents
 - 1. Staff serving students who are unable to wear masks, are medically fragile, or require support that does not allow physical distancing.
 - 2. Staff with significant contact with others in-person, and/or close proximity to others, and mixing across multiple stable groups and/or locations.
 - 3. Staff working in-person with direct contact with students or other staff with minimal or no mixing
 - 4. staff working in-person with limited exposure to other people or working remotely.
- Lompoc Valley Medical Center will vaccinate 1st priority group this week with evening and weekend clinics
- ► Education: High Education
 - Will be convening planning group this week with stakeholders in higher education



Vaccine News:

- ► Johnson & Johnson received EUA on Saturday, 2/27
- ➤ Anticipated shipment to CA: at least 380,000 doses
- > Unknown allocation to SBC at this time
- ➤ Single dose vaccine
- ➤ Does not need ultra-cold storage. Can be stored at regular refrigerator temperature.
- Provides strong protection against severe disease and death
- ➤ Quicker protection: 2 weeks after shot
- > Less serious side effects
- Performs against variants



School Plans

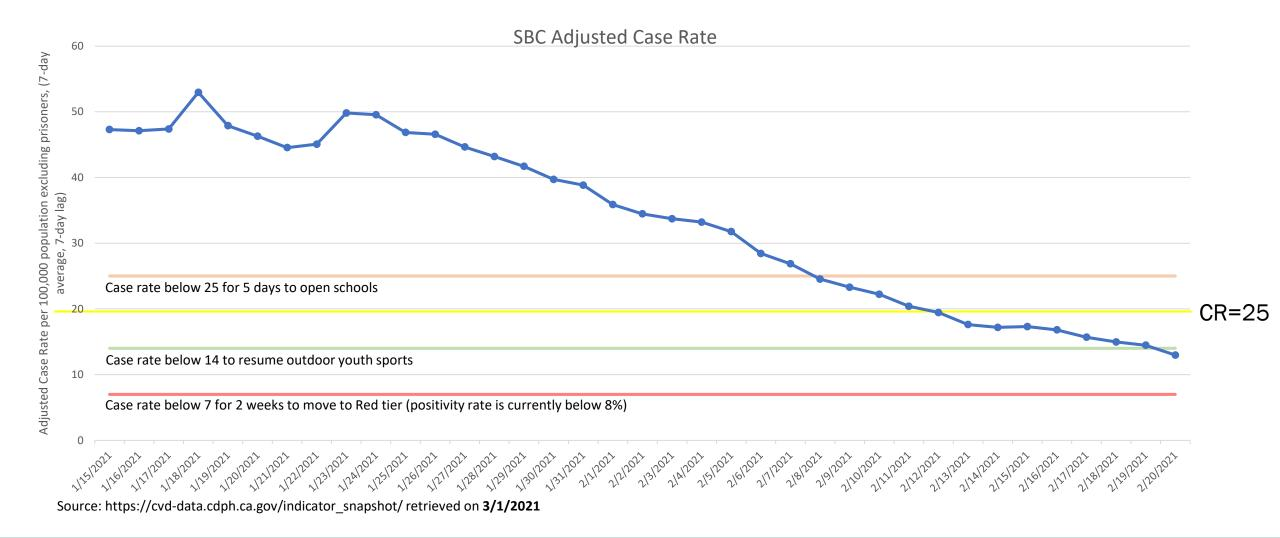


School Reopening Plans

- 1. Lompoc Unified School District (APPROVED)
- 2. Buellton Unified School District (APPROVED)
- 3. Santa Barbara Unified School District (APPROVED)
- 4. Goleta Unified School District (APPROVED)
- 5. Vista Del Mar Union School District (APPROVED)
- 6. Orcutt Union School District (APPROVED)
- 7. Santa Barbara Charter School (APPROVED)
- 8. Cuyama Joint Unified School District (APPROVED)
- 9. Adelante Charter School (UNDER REVIEW)
- 10. Guadalupe Union Elementary School District (UNDER REVIEW)
- 11. Family Partnership Charter School (UNDER REVIEW)



TK-6 School Reopening





Outdoors high-contact sports

- ➤ With adjusted case rate for SBC below 14 per 100,000: outdoors high-contact sports such as basketball, football, hockey, rugby, rowing, soccer, and water polo can resume.
- Weekly testing will be required for coaches and football, rugby and water polo players who are at least 13 years old. Test results must be available within 24 hours of competition.
- Competitions are permitted only between teams within the same county or from bordering counties where the sport is allowed.
- > Required: Face covering & social distancing; sanitation & hygiene; limited audience
- Fuidance document:
 https://www.cdph.ca.gov/Programs/CID/DCDC/Pages/COVID-19/outdoor-indoor-recreational-sports.aspx



Publichealth.sbc.org

MORE TESTING MEANS MORE REOPENING



COVID-19 Compliance







COVID-19 Compliance and Enforcement Update

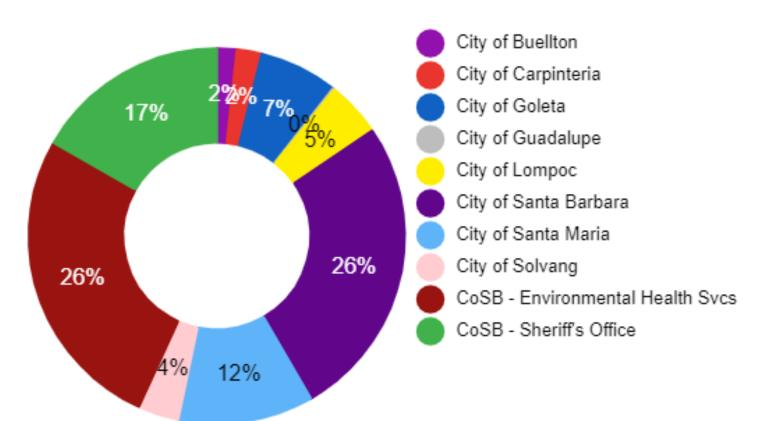
3/2/2021

Online Complaints (since August 19, 2020)

Complaints by Jurisdiction

1,649
Total
Complaints

43% within County Jurisdiction







Response Process

Complaints
Referred to
Responsible
Agency

Complaints
Substantiated
by Official

Education & Corrective Action

Second Complaint Complaint
Substantiated
by Official

Enforcement Taken





Enforcement Actions Possible

Violation	Administrative Fine (County Enforcement Officers)	Civil Complaint/ Injunction (County Counsel)*	Unfair Competition Violation (District Attorney)*	Criminal Violation (Sheriff and DA)*	Regulatory Agency Permit Violations		
Large Party/Gathering							
Attendees (Individuals)/Host	V			1			
Landlord/Property Manager	1	√		1			
Businesses/Organizations							
Not following protective measures (capacity limitations, PPE, etc.)	√	√		1	1		
Open/operating when not allowed	1	V	1	V	V		
Operating outside of restrictions (e.g. inside, instead of outside only)	√	√	1	1	1		





Administrative Citations

- Unincorporated county only
- Enforcement Officers
 - Sheriff
 - Ag Commissioner Inspectors
 - EHS
 - Park Rangers

- Administrative Citations
 - 3 Citations to Date (in IV)
 - Processed by Data Ticket, Inc.
 - Does not require DA
- Utilization of other enforcement mechanisms





Environmental Health Services (since 3/15/20)







2,870

Retail food facilities, including restaurants, bars, grocery stores, food trucks, and markets

FOOD
FACILITES
PERMITTED
BY EHS

FACILITY INSPECTIONS



1,479

Total number of routine inspections conducted by EHS staff, which include on-site assessments of Health Officer Order compliance

764

Number of complaints received that initiated an enforcement investigation

COVID-19
RELATED
COMPLAINTS





22

FORMAL NOTICE TO COMPLY LETTERS ISSUED



2

NUMBER OF HEARINGS CONDUCTED



Civil Enforcement Options

Civil Complaint/ Injunctive Relief

- County action against businesses
- Support to cities when requested
- Currently exploring actions against egregious offenders

Unfair Competition Law Violation

- DA and City prosecutor (Santa Barbara)
- Fiscal penalties
- Gyms and Fitness Centers (Major Offenders)
 - I injunction
 - I complied
 - 5 referred





Criminal Enforcement

- Law Enforcement and District Attorney
 - Sheriff and City Law Enforcement
- Violation of HOO
 - \$1,000 penalty
 - Misdemeanor
- Sheriff Criminal Violations issued
 - 7 cases referred to DA (in IV)





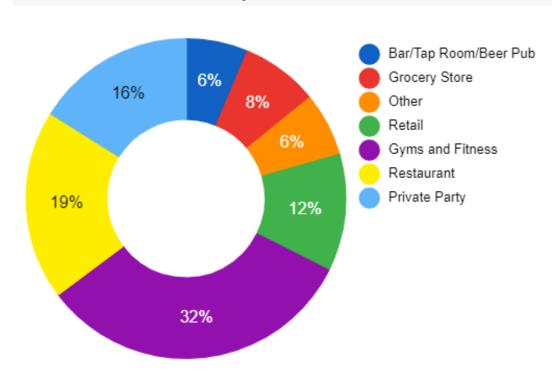
State Regulatory Agency Enforcement*

	Visits	Verbal/ Written Warnings	Citations	Suspension/ Revocation of License
Alcohol Beverage Control Board (ABC)	6,020	26	4	0
Board of Barbering and Cosmetology (since Oct 2020)	32	0	0	0
Cal OSHA Enforcement (since March 2020)	16	56	4 / 6 pending	NA
Cal OSHA Consultation (since March 2020)	75 / 4 virtual	NA	NA	NA

^{*}Numbers are through 2/3/2021

Types of Complaints Received

Top 7 Sectors



Repetitive Offenders (Unique Complaints)

- Gyms & Fitness = 32
- Churches = 7
- Restaurants = 36
- Other Sectors = 113









Questions

STRONGER TOGETHER. SAFELY APART.